THE EXPANSION OF SOCIAL MEDIA IN AGRICULTURE: A USER PROFILE OF TWITTER'S @AGCHAT, @FOLLOWFARMER AND @TRUFFLEMEDIA FOLLOWERS

By

MEGHAN MARIA CLINE

Bachelor of Science in Agriculture

University of Georgia

Athens, Georgia

2009

Submitted to the Faculty of the Graduate College of the Oklahoma State University in partial fulfillment of the requirements for the Degree of MASTER OF SCIENCE July, 2011

THE EXPANSION OF SOCIAL MEDIA IN AGRICULTURE: A USER PROFILE OF TWITTER'S @AGCHAT, @FOLLOWFARMER AND @TRUFFLEMEDIA FOLLOWERS

Thesis Approved:

Dr. Dwayne Cartmell

Thesis Adviser

Dr. Cindy Blackwell

Dr. Jeff Sallee

Dr. Mark E. Payton

Dean of the Graduate College

ACKNOWLEDGEMENTS

First and foremost, I thank God for the blessings He has bestowed on my life. They are too abundant to count.

Secondly, I thank my loving family for their continuous support and faith in me from 850 miles away. I know it wasn't easy!

To an impressive agricultural communicator and mentor, Mike Deering for his professional guidance and refusal to let me second-guess my abilities as an agricultural communicator.

I owe huge gratitude to my thesis committee for their guidance. I thank Dwayne Cartmell, who not only served as my adviser and committee chair but also served as a mentor. I thank Cindy Blackwell for always providing humor and a positive attitude in any kind of situation and teaching the most rewarding classes in my college career. I thank Jeff Sallee for welcoming me into the 4-H family when I did not know a soul.

I thank Darin Grimm and John Blue for their generous help in distributing the survey. This research would not be possible without their help.

I thank the Oklahoma State 4-H staff for being my family away from home. When I needed anything, they were always there with comforting words and many smiles. If it weren't for my Georgia girls, I would've been lost. Thanks to Kyla Nabb for always having a positive attitude and being the best officemate a grad student could ask for, and thanks to Katie Smith for always making me laugh and being the "Positive Patty" throughout this thesis experience. You are an excellent friend, and I hope you stay that way.

Finally, I thank my home for the past two years, the state of Oklahoma, for providing me with the most genuine friends anyone could ask for, especially Robin Morris and Natalie Volturo. Oklahoma hospitality isn't Southern hospitality...it's much better.

TABLE OF CONTENTS

Chapter	Page
I. INTRODUCTION	1
Background and Setting	1
Statement of Problem	
Purpose and Objectives	
Scope of Study	
Basic Assumptions	
Limitations.	
Significance of Study	
Definition of Terms.	
Chapter Summary	
II. LITERATURE REVIEW	10
Introduction	10
Theoretical Framework: Uses and Gratifications Theory	
Progression of Agricultural Communications	
Media Dependency and Consumer Perceptions	
Computer-mediated Communication	
History of Social Networks	
Why Social Media?	
History of Twitter	
@AgChat, @FollowFarmer and @TruffleMedia	
"Agvocacy" Through Social Media	
Double-edged Sword of Social Media	
Chapter Summary	
III. METHODOLOGY	

Introduction	
Purpose and Objectives	
Population and Sample	
Institutional Review Board	
Research Design	

Chapter

Page

Instrument Design	
Validity and Reliability	
Data Collection	
Data Analysis	40
IV. FINDINGS	41
Introduction	
Purpose and Objectives	
Scope of Study	
Respondents	
Findings	
Findings related to Objective One	
Findings related to Objective Two	
Findings related to Objective Three	
Findings related to Objective Four	
V. DISCUSSION AND RECOMMENDATIONS	76
Introduction	
Purpose and Objectives	
Scope of Study	77
Major Findings	
Findings related to Objective One	
Findings related to Objective Two	
Findings related to Objective Three	
Findings related to Objective Four	
Conclusions	
Conclusions related to Objective One	
Conclusions related to Objective Two	
Conclusions related to Objective Three	
Conclusions related to Objective Four	
Discussion/Implications	
Recommendations for Practice	
Recommendations for Research	
REFERENCES	
APPENDICES	

Appendix A – Institutional Review Board	96
Appendix B – Panel of Experts	98
Appendix C – Script	
Appendix D – Direct Message	
Appendix E – Survey Instrument	

LIST OF TABLES

Table	Page
1: Respondents' Year of Birth	44
2: Respondents' State of Residence	44
3: Respondents' Gender	45
4: Respondents' Ethnicities	46
5: Respondents' Levels of Completed Education	47
6: Respondents' Total Household Income	48
7: Respondents' Type of Residence	49
8: Respondents' Agricultural Background and Activity	52
9: Respondents' Agricultural Literacy	53
10: Respondents' Occupations	54
11: Respondents' Agricultural Occupations	55
12: Threats to Agriculture	56
13: Respondents' Access to Social Media	58
14: Respondents' Twitter Accounts Followed	59
15: Respondents' Number of Twitter Followers	60
16: Criteria Used to Follow Twitter Users	63
17: Agricultural Hashtags	65

18: Preferred Social Media Site for Gathering/Disseminating Agricultura	al Information68
19: Response to "Twitter is the most efficient way to gather the agricultural news I need."	68
20: Respondents' Twitter Check-Ins	69
21: Posting Agricultural Information to Twitter	70
22: Why Respondents Use Twitter	72
23: Social Media Serves Utilized by Respondents	73
24: Top Twitter Users to Follow for Agricultural News	75

LIST OF FIGURES

Figure	Page
1: Gratifications Sought and Obtained from the Media	12
2: Factors that Consumers Employ to Gain Agricultural knowledge and Outlook.	17
3: Launch Dates of Major Social Network Sites	21
4: Percent of American Farms with Internet Access	30
5: Respondents' Eating Habits	50
6: How Many Hours Per Week Respondents Spend on Social Media Sites for	
Agricultural Purposes	64
7: Respondents' Trustworthiness of Agricultural Info Tweeted	66
8: Respondents' Behavior when Logged Onto Twitter	67

CHAPTER I

INTRODUCTION

Background and Setting

The term "agriculture" has sharply differing meanings to consumers and producers. Regardless of one's perception of agriculture, there is no doubt that "agriculture affects everyone" (Whitaker & Dyer, 2000). According to the 2007 U.S. Census of Agriculture, there are more than 2.2 million farms in the United States (United States Department of Agriculture National Agricultural Statistics Service, 2007). While 20 percent of Americans live in rural areas, only one percent works in agriculture (Carpio, Wohgenant, & Boonsaeng, 2008). With such few Americans directly involved in agricultural production, consumers rely on the mass media for agricultural information (Terry, Dunsford, & Lacewell, 1996). According to Pawlick, agricultural news is frequently misrepresented to urban audiences because the common reporter is not familiar with farming (1996).

Many controversial issues revolve around agriculture (Westwood-Money, 2005), and consumers' opinions of the agriculture industry are extremely reliant on the agricultural literacy of communicators in the media (Saunders, 2002). McCombs (1997) stated that research shows the news media has a powerful sway on what issues are valuable to the public. Therefore, it is important for producers and agricultural communicators to

disseminate truthful information to the public. Though agriculture is essential to the American economy, environment, and culture, the media often disregards it (Stringer & Thomson, 1999). One way agricultural communicators are combating this problem is by using social media services.

As defined by Boyd and Ellison (2007),

social network sites are web-based services that allow individuals to (1) construct a public or semi-public profile within a bounded system, (2) articulate a list of other users with whom they share a connection, and (3) view and traverse their list of connections and those made by others within the system. (p. 1)

Social media allow people who were formerly limited to the receiving end of communications to be more participatory (Anderson-Wilk, 2009). Thirty-seven percent of people who use the Internet are involved in participatory news via social media sites such as Twitter (Purcell, Rainie, Mitchell, Rosenstirl, & Olmstead, 2010). Social media allow the public to communicate, usually informally, with one another about virtually anything. Social media also aid in developing powerful, targeted interpersonal communication that can create publicity as well as large-scale mobilization (Anderson-Wilk, 2009).

According to a 2010 Pew Internet Survey, more than half of the people who use social media sites and seek out news online say they receive their news from people they follow online (Purcell et al., 2010). Of all Internet users, 28 percent receive their news via online social networking (Purcell et al., 2010).

Organizations that often attack agriculture have a large, growing presence in social media, with fans of the People for Ethical Treatment of Animals (PETA) Facebook

page skyrocketing 25-fold in just one year (Hest, 2010). Since many Americans are several generations removed from the farm and do not understand where their food originates (Barbassa, 2010), this has the potential to greatly influence consumer attitudes and behaviors.

However, agriculturalists are combating the negative voices by joining the conversation and communicating via Twitter, a fast paced informational social media website that allows users to display information in real time, free of charge (Barbassa, 2010). Users share information in small posts called "tweets" consisting of a maximum of 140 characters of text that can include links to photos, videos, or other media (Twitter, 2011). Since its launch in 2006, Twitter has grown to more than 175 million registered users that post 95 million tweets each day (Twitter, 2011).

Twitter is unique from other social media sites, as it does not require bi-directional affirmation (Boyd & Ellison, 2007). To follow a user on Twitter, they do not have to follow you. The relationship is one-directional but can, and often is bidirectional. With user profiles limited to a small photo and brief biography, Twitter is different from other social media sites in that it is focused on the written (typed) word. Of all Americans who access the Internet, 19 percent use Twitter or other ways to update their status (Purcell et al., 2010).

According to Brown and Adler (2008), for communication to be more effective, there needs to be interactivity among participants that allow them to ask questions and converse with others. When people feel like they belong in the conversation rather than just receiving information, they are more likely to be connected to the material and use the information (Food and Agriculture Organization, 2006). Social media proves to be a

helpful tool for communicating with consumers who are unfamiliar with agriculture (Knutson, 2011).

Statement of Problem

With fewer and fewer agricultural workers every year in the United States, the agricultural literacy level of our nation suffers (Saunders, 2002). As Americans continue to move from rural to urban areas, their understanding of agriculture will steadily drop (Elliot, n.d.). To successfully communicate the many messages of agriculture to the public, agricultural communicators must not only distribute correct information, but they must also "agvocate", or advocate for agricultural purposes (AgChat Foundation, 2011).

Agricultural communicators, including farmers and ranchers, use social media to combat the detrimental and costly actions carried out by anti-agriculture organizations. To successfully "agvocate", agriculturalists must first understand who is receiving the benefit of the information. The utilization of social media has altered the dynamics of how communicators, agricultural communicators included, connect with their audiences.

Most Americans are several generations removed from the farm and do not understand how their food is produced (Barbassa, 2010). Therefore, an understanding of who and what organizations American consumers rely on for agricultural information is imperative to the agricultural communications industry.

Purpose and Objectives

The purpose of this study was to identify @AgChat, @FollowFarmer and @TruffleMedia followers. The following objectives were developed to satisfy the purpose of this study:

- 1. Identify @AgChat, @FollowFarmer and @TruffleMedia followers' background and professional experience related to agriculture.
- 2. Identify @AgChat, @FollowFarmer and @TruffleMedia followers' perceptions of agricultural threats.
- Determine where @AgChat, @FollowFarmer and @TruffleMedia followers receive agricultural news from and what other social media tools they use to keep up with agricultural news.
- 4. Determine the top five agriculturally-focused Twitter users that are followed by @AgChat, @FollowFarmer and @TruffleMedia followers.

Scope of Study

This study included registered Twitter users who follow @AgChat,

@FollowFarmer and @TruffleMedia accounts. This population was selected because these three Twitter accounts focused on agriculture are among the most followed on Twitter. The sample size was of comparable proportion across the three Twitter accounts. The sample was sent a direct message with a survey link (N = 7,275) and asked to complete the survey.

Basic Assumptions

The following statements will be assumed to be true throughout this study:

- 1. All participants have an interest in agriculture and/or food.
- 2. Participants provided honest answers to questions asked.
- 3. The instrument created truthful responses from participants.
- 4. All participants are interested in receiving and/or distributing agricultural knowledge from social media.

Limitations

The following limitations were considered in this study:

- 1. Data collection was restricted to people with Internet access.
- 2. Data collection was limited to people with a valid Twitter account who checked their direct messages between May 13, 2011, and June 9, 2011.
- 3. The sample used for this study does not reflect every Twitter user who receives and/or distributes agricultural info.

Significance of Study

Given that Facebook has more than 500 million active users (Facebook, 2011), and Twitter has more than 175 million users (Twitter, 2011), it is safe to say that social media are some of the newest and most popular forms of modern communication. All types of people use social media to communicate with one another (Van Dalsem, 2011). With the extensive use of social media, it is important to understand how people are satisfying their needs through Twitter (Chen, 2011) as well as the motives behind using social media. Agricultural communicators will benefit from this study because they will be able to better communicate with other users by using the demographic information received from respondents.

Definition of Terms

<u>Agricultural communications</u> – "Encompasses all kinds of human communication in relation to agriculture, food, natural resources and rural interests" (Zumalt, n.d., p. 2).

<u>Agriculturalist</u> – Someone concerned with the science or art of agriculture (Princeton University, 2011).

<u>Agvocacy</u> – The act of advocating for agricultural purposes (AgChat Foundation, 2011).

Blog – "A type of website that is usually arranged in chronological order from the most recent 'post' (or entry) at the top of the main page to the older entries towards the bottom" (Rowse, 2006, p. 1).

<u>Computer-mediated communication (CMC)</u> – Communication that is carried out via computers (Nellis, 2004). CMC is a modern method of communication and can include e-mail, chat rooms, Twitter, etc.

<u>Consumer</u> – A person who uses economic goods and services (Consumer, 2011). <u>Direct message</u> – A private message sent via Twitter to a follower of the account it is sent from (Twitter, 2011a).

Disseminate – To spread information (Disseminate, 2011).

Hashtag – "A word with the # symbol in front of it, often used to define the topic of the Tweet and make the tweet easily searchable by other users" (Van Dalsem, 2011, p. 5).

Medium – A channel of communication (Medium, 2011).

<u>RSS feed</u> – A news feed service that allows Internet users to keep track of websites when they are updated (similar to an electronic magazine subscription), also known as Really Simple Syndication ("What is RSS?", 2010).

<u>Social network sites</u> – "Web-based services that allow individuals to (1) construct a public or semi-public profile within a bounded system, (2) articulate a list of other users with whom they share a connection, and (3) view and traverse their list of connections and those made by others within the system" (Boyd & Ellison, 2007, p. 1). *Social network sites, social media services* and *social media* can be used interchangeably.

<u>Tweet</u> (noun) – A 140 character or less message that is posted to Twitter (Twitter, 2011a).

<u>**Tweet**</u> (verb) – The act of posting a tweet to Twitter (Twitter, 2011a).

<u>**Twitter**</u> – A social media website that allows users to exchange 140 characters of information (tweets) in real time (Twitter, 2011a).

Chapter Summary

With an increase in social media usage, agricultural communicators need to be able to identify and understand the audience with which they are communicating. Since a growing population is moving away from agriculture (Barbassa, 2010), it is imperative for agriculturalists to communicate their message, both proactively and reactively, to consumers.

Chapter one serves as an outline to research involving agriculture and social media. Along with a problem statement, purpose and objectives are included. This chapter emphasizes the importance of "agvocating" to consumers.

CHAPTER II

LITERATURE REVIEW

Introduction

The purpose of this chapter is to review literature that focuses on the importance of social media in agricultural communications and understanding "agvocacy" users. This chapter also provides background information and gives context to research conducted. Specific areas covered in this chapter include theoretical framework, progression of agricultural communications, media dependency and consumer perceptions, computermediated communication, history of social networks, why social media, history of Twitter, "agvocacy" through social media, and double-edged sword of social media.

Theoretical Framework: Uses and Gratifications Theory

The original developers of the uses and gratifications theory, Katz, Blumer, and Gurevitch, placed emphasis on the individual and their reasons for choosing media (Carrier, 2004). The theory addresses how people satisfy needs and wants through their choice of media (Carrier, 2004). This theory does not view consumers of the media as a target for the media to hit; rather, consumers actively choose media messages with specific purposes in mind (Carrier, 2004). Contrary to theories about old media usage, the uses and gratifications theory assumes that audiences are active and freely elect which mediums to take information in order to satisfy a need (Perry, 2004). In today's society, consumers have the luxury of choosing from multiple news distributors and multiple formats to receive information.

Though the media plays an important part in the composition of the uses and gratifications theory, the consumer plays an even more significant role: it regards the media as less powerful than the consumer of the media (Perry, 2004). Uses and gratifications theory research contends that humans have social and psychological needs and wants, and those needs and wants direct researchers to seek new methods in which the media can offer a solution (Perry, 2004). Chen (2011) suggested that if people regularly use Twitter out of all other social media sites, Twitter must be meeting their needs (whatever they may be).

Carrier (2004) stated the uses and gratifications theory asserts that consumers of media choose which media messages and products interest them, and this interest causes members of an audience to have varied incentives toward gaining gratification (see Figure 1). For example, many people can follow the @AgChat Twitter account and participate in sessions, but all of those users do not seek @AgChat for the same reason. Some users might use the service because they find it exciting (intrinsic cultural or aesthetic enjoyment) and feel smart when answering questions (gaining a sense of security through knowledge), while others may use the service to gain a basic agricultural knowledge (learning, self-education) and because friends who share their same beliefs also use the service (reinforcement for personal values). Though Figure 1 illustrates multiple examples of gratifications satisfied by accessing media, there are countless more with new communications technologies. It is natural for people to gather different results

from one message since people seek media with different motives in mind (Carrier,

2004).

Gratification	Examples
Information	 ·Finding out about relevant events and conditions in immediate surroundings, society, and the world ·Seeking advice on practical matters or opinions and decision choices ·Satisfying curiosity and general interest ·Learning, self-education ·Gaining a sense of security through knowledge
Personal identity	 Finding reinforcement for personal values Finding models of behavior Identifying with valued others (in the media) Gaining insight into one's self
Integration and social interaction	 Gaining insight into circumstances of others: social empathy Identifying with others and gaining a sense of belonging Finding a basis for conversation and social interaction Having a substitute for real-life companionship Helping to carry out social roles Enabling one to connect with family, friends, and society
Entertainment	 Escaping or being diverted from problems Relaxing Getting intrinsic cultural or aesthetic enjoyment Filling time Gaining emotional release Experiencing sexual arousal

Figure 1. Gratifications Sought and Obtained from the Media (McQuail, 1983).

According to Perry (2004), four qualifications must be met in order for the uses and gratifications theory to explain how the media function as tools for consumers:

(1) when media use is purposeful and intentional; (2) when the purposive media choices are driven by the user's felt needs as the person weighs all possible options to meet those needs; (3) when individuals initiate the media selections they make as opposed to being sucked into an environment where media are forced upon them or when the user has little role in selecting content; and (4) when the individual understands and can articulate his or her reasons for choosing specific media content. (p. 218)

In Perry (2004), Katz, Blumer, and Gurevitch stated that when these four conditions are present, the uses and gratifications theory can justify the following: "(1) how the media are used by consumers to satisfy their needs, (2) the motives for media choices and usage patterns, and (3) the media's functions for individuals based on their personal needs, motives, and communication behaviors." (p. 218)

Progression of Agricultural Communications

Before the start of American agricultural communications, farmers received information from Europe (History of agricultural communications, n.d.). The first American agricultural publication, Thomas Hariot's *Briefe and True Report of New Found Land of Virginia,* was published in 1588, and in 1638, the first *Colonial Almanac* was published (History of agricultural communications, n.d.). In the late eighteenth century, American agricultural societies such as the Philadelphia Society for Promoting

Agriculture (Philadelphia Society for Promoting Agriculture, n.d.), where members established agricultural libraries as well as published their own agricultural works, were adopted from Europe (Boone, Meisenbach, & Tucker, 2000).

The need to share agricultural information with rural audiences initiated the start of agricultural communications in America (Boone et al., 2000). Influential leaders such as George Washington, Thomas Jefferson, and Benjamin Franklin were fundamental in characterizing the agricultural communications field (Boone et al., 2000). Later in the nineteenth century, agricultural journalists worked for the *Chicago Tribune* and *Des Moines Register* (Anderson-Wilk, 2009). Agricultural journalism took off with dissemination of *American Farmer* on April 2, 1819, by the "Father of American Agriculture" John Stuart Skinner (History of agricultural communications, n.d.).

Perhaps the most widespread development in agricultural communications was the establishment of The United States Department of Agriculture (USDA). The USDA was launched in 1862 to facilitate distribution of agricultural news and information to the public (Boone et al., 2000). Academia soon followed with the first agricultural journalism course taught at Iowa State University in 1905 and passage of the Smith-Lever Act of 1914, which established university extension services to disseminate agricultural information to the American population (History of agricultural communications, n.d.). The University of Wisconsin established the first department of agricultural communications in 1908 (History of agricultural communications, n.d.).

The first broadcast of weather and crop reports was put on air via Morse code in 1915 (History of agricultural communications, n.d.). The radio was an integral part of agricultural communications by the 1920s (Boone et al., 2000) with Frank Mullin, the

first farm broadcaster, taking the air from Pittsburg, Pa. (History of agricultural communications, n.d.). Radio coverage included soil conservation by the 1930s (Boone et al., 2000). Agricultural communications took to television in 1951 in Memphis, Tenn. (History of agricultural communications, n.d.).

By 1970, the average American farmer subscribed to seven periodicals (Boone et al., 2000). Also in 1970, the Agricultural Communicators of Tomorrow organization for agricultural communication professionals and students was established (History of agricultural communications, n.d.). The agricultural communications field had developed significantly by the year 2000 with more than 100 newspapers and more than 400 magazines in circulation, more than 1,000 AM stations and nearly 750 FM stations, and three television stations devoted solely to agriculture (History of agricultural communications, n.d.).

In the 1980s, the agricultural communications industry declined along with the farming industry (Tucker, Whaley, & Cano, 2003). Farm publications were challenged by dwindling revenues since agricultural businesses cut back on advertising, causing several publications to go out of business (Tucker et al., 2003).

As the American population became less involved in agriculture in the 20th century, agricultural newspaper coverage shifted spotlight from agricultural production to the effect of agriculture on the environment and consumer health (Boone et al., 2000).

Today, agricultural communications has taken on new forms. Farmers and ranchers are participating in social media to communicate agricultural information to consumers by way of Twitter, Facebook, YouTube, LinkedIn, blogs, etc. (Karstens, 2010; Knutson, 2011).

Media Dependency and Consumer Perceptions

For American agriculture to be a prominent force in the global agricultural marketplace, it is necessary for agriculturalists to understand who and where their consumers are and how to please them (Allen, 1993). It is also valuable to recognize the methods in which consumers obtain information and make decisions regarding agriculture (Elliot & Frick, 1995).

It is imperative for agricultural communicators to maintain an open dialogue with consumers (Allen, 1993). However, a large portion of the American public is fundamentally illiterate in regards to science (Gregory & Miller, 1998) and has little to no understanding of how agriculture works (Allen, 1993). This poses a greater challenge for agricultural communicators.

Consumers take salience cues from the media to determine the importance of news, meaning that the news' importance is dependent on how much the media covers it (Wanta, Golan, & Lee, 2004). The amount of time an issue or event is covered by the media will persuade how consumers will think (McCombs, Shaw, & Weaver, 1997).

Elliot and Frick (1995) performed a study in which they researched faculty members at land grant universities to determine levels of agricultural awareness. After completion of this study, Elliot and Frick built a conceptual framework explaining the factors that play a part in agricultural awareness (1995). The conceptual framework portrays three main factors that consumers employ to gain agricultural knowledge and outlook: (1) personal characteristics, (2) education, and (3) participation in agricultural activities (Elliot & Frick, 1995). These factors are illustrated in Figure 2.

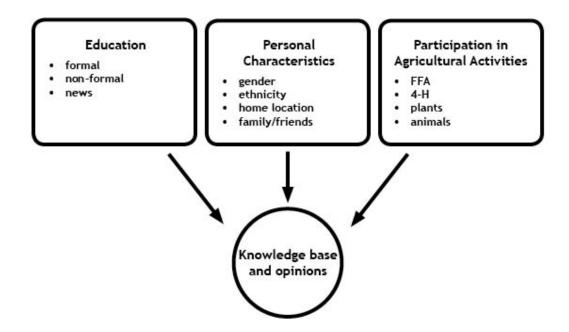


Figure 2. Factors that Consumers Employ to Gain Agricultural Knowledge and Outlook (Elliot and Frick, 1995).

Carrier (2004) described Walter Lippmann's idea that the information from the media that is beyond consumers' familiarity plays a significant role in defining consumer perceptions and actions. To demonstrate this concept, Lippmann illustrated a situation in which a group of French, German, and English people lived on an island just before World War I began (Carrier, 2004). The people lived peacefully and only received news via a British mail ship; once the mail ship brought word that the French and English had gone to war against Germany, the relations on the island were altered accordingly (Carrier, 2004).

This situation parallels the control that the mass media has on consumer perceptions of agriculture. If someone has lived within the city limits his or her entire life and has never come into contact with a farmer or rancher, the only perception they have of agriculturalists are the ones that are provided to them by mass media. This gives the media an enormous, and potentially devastating, power when it comes to consumer perceptions of agriculture. Carrier (2004) illustrated this point when she said that the media operates as our eyes to the world that is beyond our reach.

American agriculturalists fear that American consumers believe the propaganda disseminated by animal rights advocates since most Americans are several generations removed from the farm, are not familiar with farmers and do not understand how their food is produced (Barbassa, 2010). Most of the agricultural information that consumers receive is from the Internet where farmers and ranchers are often left out of the conversation (Barbassa, 2010).

Computer-Mediated Communication

Though selection of media often results in negative consequences, it also brings about positive outcomes. According to Nellis (2004), the uses and gratifications theory research shows that consumers who participate in computer-mediated communication (CMC) have multiple constructive consequences such as socializing, sustaining relationships, playing games, and gaining emotional backing from online exchanges with other CMC users. According to Chen (2011), CMC sites, including Twitter, present the potential for satisfying the need to connect with others.

CMC utilizes new communication technologies by means of a computer (Nellis, 2004). CMC encompasses many modern methods of communication such as e-mail, chat rooms, and even Twitter. Though CMC is used mainly for social communication, it also

fulfills the four roles of traditional mass media: information, explanation, entertainment, and transmission of culture (Nellis, 2004).

With the advent of smart phones that allow users to connect to the Internet without having to carry around a computer, CMC has become easier and more convenient than ever. Many times, CMC is as synchronous as face-to-face interaction, depending on the method of communication (Nellis, 2004). Since smart phones allow users to connect to the Internet, CMC can be performed virtually anywhere with an Internet connection. Smartphone users can choose to enable notifications of communication, allowing them to reply or comment instantly.

With new methods of communication come new expectations since new communication technologies result in unique characteristics to the dynamics of communication (Nellis, 2004). For example, online news formats differ greatly from traditional news print formats in that online versions may have more photos, videos, or interactive features (Nellis, 2004). Readers can usually post comments on the spot or discuss with other readers (Nellis, 2004). These characteristics, along with many more, are what separate old and new media formats. Social media falls into the category of new media. Its interactivity and instantaneous feedback options are what have allowed social media and other CMC methods to flourish with new technologies. As cited in Nellis (2004), Kiesler, Siegel, and McGuire claimed that the fast pace and effortlessness qualities of CMC have researchers questioning whether consumers have impractical expectations for instant feedback regardless of the direct nature of CMC.

History of Social Networks

Social network sites permit users to (1) develop a profile, (2) maintain a list of users with which they communicate, and (3) view and search their contact list as well as others' lists within the site (Boyd & Ellison, 2007). In 1997, the first social network site SixDegrees was created; it was the first of its kind to incorporate all three components of a social network site (Boyd & Ellison, 2007). Though many people were utilizing the Internet, most did not have a pool of online friends, and in 2000, SixDegrees shut down due to lack of interactivity (Boyd & Ellison, 2007).

Between 1997 and 2001, many social network sites came and went with many being dating profile sites (Boyd & Ellison, 2007). In 2001, Ryze surfaced as a business network site (Boyd & Ellison, 2007). The founders of Ryze worked closely with the founders of Tribe.net, LinkedIn and Friendster with the idea that all four sites could work together without competing (Festa, 2003). Of the four, LinkedIn was the only social media site to succeed and now has more than 100 million professional members (LinkedIn, 2011). Figure 3 illustrates the timeline of social network site history.

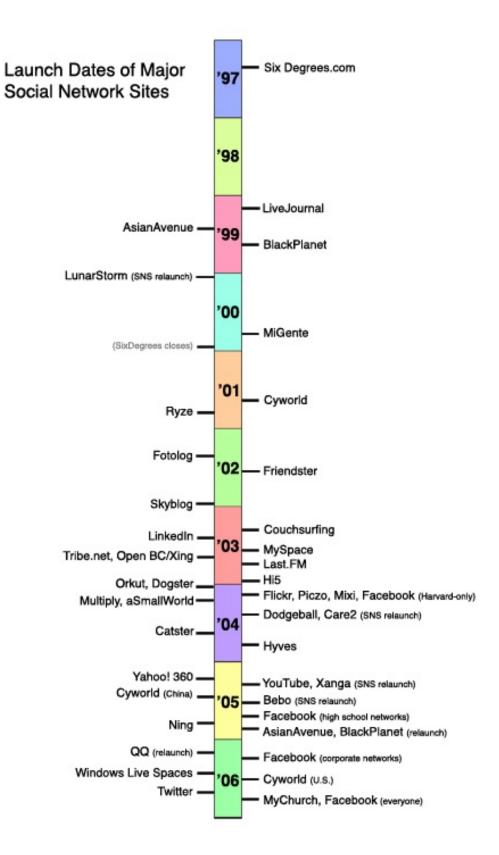


Figure 3. Launch Dates of Major Social Network Sites (Boyd & Ellison, 2007).

Since 2003, many social network sites have been introduced to the online community. Such social network sites included: Couchsurfing, which united jet setters with people who spend much of their time on a couch, and MyChurch, which connected Christian church members (Boyd & Ellison, 2007). Not only were social network sites created, they also stemmed from already existing websites. Websites, such as Flickr and YouTube, which concentrated on sharing media, began to employ aspects of social network sites and became social network sites themselves (Boyd & Ellison, 2007).

MySpace, one of the most notably famous social network sites, was introduced in 2003 to compete with Friendster (Boyd & Ellison, 2007). Once Friendster announced that its services would require a fee, former Friendster users switched to other social network sites such as MySpace and told other users to as well (Boyd & Ellison, 2007). MySpace capitalized on this opportunity and welcomed Friendster users, including Indie-rock bands that were expelled from Friendster (Boyd & Ellison, 2007). Other bands flocked to MySpace to promote themselves, and the "bands-and-fans" dynamic was advantageous for bands, fans, and MySpace (Boyd & Ellison, 2007). By 2004, the MySpace phenomenon had reached teenagers, and teenage users referred their friends, many of who where younger (Boyd & Ellison, 2007). Unlike Friendster, MySpace allowed minors to join (Boyd & Ellison, 2007). As MySpace grew more popular, three groups of users emerged: musicians, teenagers, and post-college users (Boyd & Ellison, 2007). The teenagers and post-college groups rarely interacted, except when they conversed over music (Boyd & Ellison, 2007). According to Boyd and Ellison, MySpace caught a large amount of media attention when it was purchased by News Corporation in 2005. As a

result, legal and safety concerns surfaced about sexual exchanges occurring between minors and adults (Boyd & Ellison, 2007). Needless to say, many MySpace users and the parents of users cancelled MySpace accounts because of the scare.

Shortly after MySpace declined, Facebook was launched. In 2004, Facebook was introduced and was only available to Harvard University students (Yadav, 2006). However, it did not take Facebook long to open its doors to other college and university students. Though Facebook catered to college students, anyone with a college or university email address could join (Boyd & Ellison, 2007). In the next year, Facebook gradually enlarged to allow high school students, professionals and, eventually, anyone regardless of their occupational status (Boyd & Ellison, 2007). Until 2005, Facebook was the only social network site that allowed users to employ external applications to personalize profiles; also unique to Facebook was the choice for users to have their profiles completely public (Boyd & Ellison, 2007).

Facebook continues to be a leading social network site. As of 2011, Facebook has more than 500 million active users, and half of those users log on to Facebook any given day (Facebook, 2011).

Not only do social network sites appear on a computer, they are also portable. According to a 2010 Pew Internet Survey, 33 percent of cell phone users retrieve news on their cell phone (Purcell et al., 2010). The more Internet capable devices a person owns, the higher the likelihood they are to use Twitter (Purcell et al., 2010).

Agriculturalists are also utilizing on-the-go social media applications to educate consumers about where their food originates (Barbassa, 2010). Webinars and trainings

are being held to educate thousands of agriculturalists about how to use social media when they are on the farm (Barbassa, 2010).

Why Social Media?

People visit social network sites for many reasons. These sites no longer serve as a place for meeting strangers; on much of successful social network sites, users are mostly communicating with other users who already belong to their extended social network (Boyd & Ellison, 2007). Many social media users search for offline friends or acquaintances online that they already know.

Many social network sites allow users to control their privacy settings. However, the display of users' connections is a fundamental part of social network sites (Boyd & Ellison, 2007). By searching "friends" or "followers" lists of fellow users, users can meet and communicate with other users who share similar interests or have similar profile characteristics. Twitter and Facebook help to facilitate this by suggesting "friends" or "followers" based on profile characteristics.

According to Anderson-Wilk (2009), human beings are social creatures whose way of thinking and actions are swayed by others. Social media are beneficial tools in assisting directed interpersonal communications that have the capability of creating truthful agricultural awareness (Anderson-Wilk, 2009). In order for communication to be effective, it must be multidirectional: people should have the opportunity to interact, discuss, and ask questions (Brown & Adler, 2008). People are more likely to be engaged with information they are given when they feel like they are a part of the communication

process rather than strictly receivers of information (Food and Agriculture Organization, 2006).

According to Nellis (2004), old media and new media operate on separate models of communication. Old mass media include television, newspapers, etc. Old mass media operates on the one-to-many model of communication where one source sends out a message to multiple people, and receivers cannot respond in the same way (Nellis, 2004). New communication media includes many social media platforms. Online communication has invalidated the old one-to-many model of communication, which allows the uses and gratifications theory to be more applicable to social media (Ko, 2000). New communication media operates on the many-to-many model of communication where people can send out messages to multiple people, and the receivers can respond in the same way (Nellis, 2004). Twitter is considered a new communication medium since it allows the many-to-many communication model of interactivity that old media does not.

History of Twitter

The social media site Twitter allows users to exchange information (tweets) in real time (Twitter, 2011). Twitter users establish a profile by registering and uploading an optional photo and a brief biography (Twitter, 2011). From there, users are ready to begin sharing information with millions of users. Each post, or tweet, is limited to 140 characters that may include virtually any information that a user wishes to share including website links, photos and videos (Twitter, 2011). Twitter limits tweets to 140 characters because the standard text messages length is 160 characters; the other 20

characters are reserved for Twitter handles (Twitter, 2011). If a user finds a tweet or a fellow Twitter user interesting, he or she may "follow" that user, and tweets from followed users show up on the Twitter homepage once the user is signed in (Twitter, 2011). Twitter can serve as a virtual interactive newspaper that only delivers content in which a specific user is interested in.

Twitter allows users to interact with one another in multiple ways including mentions (@) and retweets. Twitter users may mention one another by username preceded by the "@" sign, and the username mentioned will be hyperlinked to the specific user's profile, so the tweet will show up on the mentioned user's Twitter homepage (Twitter, 2011). Twitter users may share existing information from other users' tweets by "retweeting" posts so the user can share the same information with their followers (Twitter, 2011).

Hashtags (# followed by a word or phrase) allows Twitter users to group related tweets into a specific category (Twitter, 2011a). For example, many tweets that involve agriculture have "#ag" listed somewhere within the tweet. Twitter users can search "#ag" and find every agriculturally-related tweet containing "#ag".

In 2009, Mike Haley (@farmerhaley), an Ohio farmer who raises grain and purebred Simmental cattle (M. Haley, personal communication, June 4, 2011) posted the tweet: "My Bday Wish: to get #moo to trend Today at 1:00 EST (10:00 AM PST) to show everyone's support of #family #dairy #farms" (Hest, 2010). In other words, Haley attempted to get #moo to be one of the leading topics listed (trending) on Twitter; he succeeded by keeping #moo on the trending list for more than seven hours (Hest, 2010). Though Haley said it did not raise the price of milk, it raised awareness (Hest, 2010).

@AgChat, @FollowFarmer and @TruffleMedia

The three Twitter accounts that were used for this study were @AgChat, @FollowFarmer and @TruffleMedia. @AgChat is a scheduled regulated conversation carried out via Twitter every Tuesday and is open to anyone with a Twitter account (AgChat Foundation, 2011a). The goal of @AgChat is to maintain an open exchange of ideas concerning agriculture (AgChat Foundation, 2011a). For registered Twitter users to participate in @AgChat, they must go to http://www.tweetchat.com and enter "#AgChat". This way, the #agchat hashtag is automatically is entered when tweeting during the conversations, allowing users to view the rapid conversation in real time, and their tweets will be archived (AgChat Foundation, 2011a). Any Twitter user can follow the @AgChat account regardless of if they participate in @AgChat sessions. At the time the survey was disseminated, the @AgChat Twitter account had more than 12,200 followers (D. Grimm, personal communication, April 16, 2011).

@FollowFarmer is a Twitter account that compiles a list of agriculturalists who use Twitter. The @FollowFarmer account was created by Mike Haley (@farmerhaley), a fifth generation farmer who raises grain and purebred Simmental cattle (M. Haley, personal communication, June 4, 2011). Haley wanted to create a resource for Twitter users who wanted to connect to agriculturalists, so he began a list of quality agriculturally related Twitter accounts (M. Haley, personal communication, June 4, 2011). Darin Grimm (@kansfarmer), a fellow farmer who raises corn, soybeans, wheat and sunflowers and has a cattle feedlot, turned the list into an online searchable database (M. Haley, personal communication, June 4, 2011). Twitter users can send public messages to the

account with their interest to be added to the @FollowFarmer list. At the time the survey was disseminated, the @FollowFarmer Twitter account had over 2,700 followers (D. Grimm, personal communication, April 16, 2011).

The @TruffleMedia Twitter account was created by John Blue, a communications professional who specializes in social media for the food, fuel, and fiber industry (Truffle Media Networks, 2011). Blue serves as the Chief of Community Creation for Truffle Media Networks, LLC, a digital platform that disseminates agriculture business-focused media. Truffle Media Networks began with a podcast series and is growing to integrate audio, video, and social media for agriculturalists (J. Blue, personal communication, June 4, 2011). Truffle Media, LLC produces multiple programs such as *BeefCast*, *CropVillage, DairyCast, PoultryCast, SwineCast*, and *This Week In Ag* (Truffle Media Networks, 2011). Truffle Media Networks, LLC has an active presence in social media including Twitter, Facebook, Google, Flickr, and LinkedIn (Truffle Media Networks, 2011). At the time the survey was disseminated, the @TruffleMedia Twitter account had over 2,500 followers (D. Grimm, personal communication, April 16, 2011).

"Agvocacy" Through Social Media

Since social media users do not have to be professional communicators, any agriculturalist can "agvocate" through social media by communicating to consumers directly without having to go through large agricultural organizations (Knutson, 2011). Social media allows for user-expert interaction as well as user-user interaction (Anderson-Wilk, 2009). Through social media, professional communicators can hone their skills by listening and responding to users' questions and concerns (Anderson-Wilk, 2009). When user-to-user communication is taking place, users can put information into their own words and make difficult concepts easier to understand (Anderson-Wilk, 2009).

Not only are consumers using social media, but farmers are also taking advantage of the services. Farmers are using BlackBerrys and iPhones to access social media while on the tractor (Karstens, 2010). With the percentage of farms equipped with Internet access increasing (United States Department of Agriculture National Agricultural Statistics Service, 2007), it is convenient for agriculturalists to engage in "agvocacy" through social media. The percentage of farms with Internet access has increased from 50 percent to 57 percent from 2002 to 2007 (United States Department of Agriculture National Agricultural Statistics Service, 2007) (see Figure 4). Along with Twitter, farmers use Facebook, YouTube, LinkedIn, blogs, etc. to communicate agricultural information to consumers (Karstens, 2010; Knutson, 2011).

Ree Drummond, also known as the Pioneer Woman, is a well-known American writer, social media user and "agvocate". Drummond, who was raised on a golf course far away from agricultural activities, now writes, blogs, photographs, tweets, and Facebooks about her life as a wife of a rancher (Drummond, 2011). Though Drummond puts emphasis on dry humor in communications to her followers, she also includes large amounts of information about the agricultural activities that happen on her Oklahoma cattle ranch. Perhaps this is the reason why she has two books listed on the New York Times best seller list (*The New York Times*, 2011), has nearly 200,000 Twitter followers, and more than 270,000 Facebook "likes" (Drummond, 2011).

Agriculturalists use social media for a variety of reasons. Some agriculturalists use social media for proactive communication while others reactively communicate.

Some farmers join Twitter to educate themselves and/or educate consumers on agricultural policy (Thorstensen, 2010) or communicate agriculture to consumers whose only link to agriculture is the food they eat (Knutson, 2011), while others use Twitter out of worry that anti-agricultural organizations will use social media to reach uneducated consumers (Hest, 2010; Barbassa, 2010). Farmers and ranchers typically are not the face of social media usage, but when the agriculture industry is attacked, they get involved via social media (Barbassa, 2010).

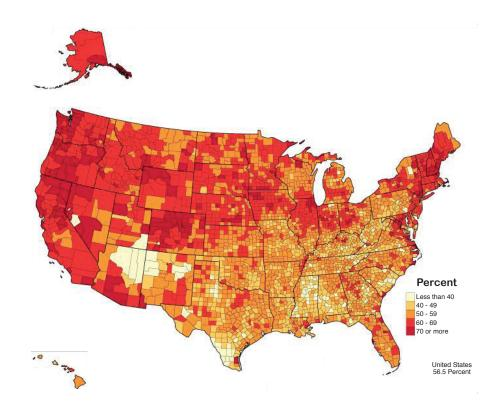


Figure 4. Percent of American Farms with Internet Access (United States Department of Agriculture, 2007).

Double-Edged Sword of Social Media

Though social media can be extremely useful tools, there are downsides that can and do hinder "agvocacy". When there is user-to-user interaction, many times there is no scientific evidence to support many of the statements being made (Anderson-Wilk, 2009).

People who utilize social media sites are more likely to pass along news links in their emails than Internet users who do not utilize social media (Purcell et al., 2010). If the news is truthful or positive regarding agriculture, this is beneficial to consumers' perceptions of agriculture. However, organizations such as PETA and The Humane Society of the United States, the nation's largest animal protection organization, are active users of social media (Knutson, 2011). This makes agricultural communicators' jobs all the more difficult. Animal rights advocates utilize social media to offer negative publicity to the agricultural industry because these groups do not have the money to spend on advertisements (Barbassa, 2010). Not only must agricultural communicators professionally communicate correct information about the agricultural industry, they must now "agvocate" because of the anti-agriculture organizations voicing opinions.

Chapter Summary

This chapter provides a review of literature related to agricultural communications, specifically social media as it relates to agriculture. It supplies detailed information about Twitter's @AgChat, @FollowFarmer and @TruffleMedia accounts and tracks the birth and development of agricultural communications to what it is today.

From the first American agricultural publication in 1588 (History of agricultural communications, n.d.) to current social media usage in agriculture by farmers and ranchers to communicate agricultural information to consumers (Karstens, 2010; Knutson, 2011), agricultural communications have come a long way since its inception.

Though the theoretical framework of the uses and gratifications theory was developed far before the Internet came to being, its application is well suited for social media research.

This chapter stresses the importance of truthful and open agricultural communication to consumers given that a large portion of the American public is fundamentally illiterate in regards to science (Gregory & Miller, 1998) and has little to no understanding of how agriculture works (Allen, 1993).

Also included in this chapter are methods of social media, giving emphasis to Twitter, and the history of social networks since its launch in 1997. Motives for using social media are also discussed, including its multidirectional dynamic and users' wants and needs.

Social media is used in the "agvocacy" process not only by consumers but also by farmers and ranchers. Along with Twitter, farmers use Facebook, YouTube, LinkedIn, blogs, etc. to communicate agricultural information to consumers (Karstens, 2010; Knutson, 2011).

CHAPTER III

METHODOLOGY

Introduction

The purpose of this chapter is to discuss the methods used to perform this study. Reiterated within the chapter are purpose, objectives and scope of the study. Also covered in the chapter are research and instrument design, validity and reliability of the instrument, and methods used to collect and analyze data.

Purpose and Objectives

The purpose of this study was to identify @AgChat, @FollowFarmer and @TruffleMedia followers. The following objectives were developed to satisfy the purpose of this study:

- 1. Identify @AgChat, @FollowFarmer and @TruffleMedia followers' background and professional experience related to agriculture.
- Identify @AgChat, @FollowFarmer and @TruffleMedia followers' perceptions of agricultural threats.
- 3. Determine where @AgChat, @FollowFarmer and @TruffleMedia followers receive agricultural news from and what other social media tools they use to keep

up with agricultural news.

4. Determine the top five agriculturally-focused Twitter users that are followed by @AgChat, @FollowFarmer and @TruffleMedia followers.

Population and Sample

The population (N = 7,275) consisted of registered Twitter users who follow @AgChat, @TruffleMedia and @FollowFarmer accounts. @AgChat is a weekly, moderated chat carried out via Twitter with the simple goal of maintaining an open exchange of ideas concerning agriculture (AgChat Foundation, 2011a). At the time the survey was disseminated, the @AgChat Twitter account had more than 12,200 followers (D. Grimm, personal communication, April 16, 2011). @FollowFarmer is a Twitter account that compiles a list of agriculturalists who use Twitter. At the time the survey was disseminated, the @FollowFarmer Twitter account had over 2,700 followers (D. Grimm, personal communication, April 16, 2011). @TruffleMedia is a digital platform that disseminates agriculture business-focused media (J. Blue, personal communication, June 4, 2011). At the time the survey was disseminated, the @TruffleMedia Twitter account had over 2,500 followers (D. Grimm, personal communication, April 16, 2011).

Administrators of the three accounts sent a private direct message to their followers with a link requesting they complete the survey. This population was selected because these three Twitter accounts focused on disseminating agricultural information and were among the most highly followed on Twitter based on the researcher's perspective. Given that Twitter has a limit on the number of direct messages that can be sent from an account each day, the researcher decided to sample this population.

In 1970, Krejcie and Morgan established a formula for determining a necessary sample size for generalizability based on population size. Based on their table, 375 useable responses were needed to ensure a representative sample of the overall population (N = 7,275). To make certain there were enough responses to satisfy this number of useable responses, the researcher chose to oversample the population. The researcher anticipated a very low response rate given the nature of this study. As such, the researcher chose to focus on sampling from a similar number of participants in each of the three groups. The researcher sent direct messages (see Appendix D) to all followers of @TruffleMedia (n = 2,800) and @FollowFarmer (n = 1,945). Because there were a great deal more followers of @AgChat, the researcher chose a smaller sample from this group (n = 2,530). Those sampled through @AgChat were randomly selected. Multiple Twitter users who follow more than one of these accounts were sent only one message, eliminating the potential problem of duplicate responses.

To disseminate the survey, the researcher decided to use direct messages instead of tweets. Tweets are messages that are posted for a Twitter user's followers to view whereas direct messages are private messages sent via Twitter to a follower of the account it is sent from (Twitter, 2011a). Given that tweets can be "retweeted", or reposted to that user's followers (Twitter, 2011a), direct messages were the best way to assure that unintended audiences (Twitter users who do not follow @AgChat, @FollowFarmer or @TruffleMedia accounts) did not receive and complete the survey.

Institutional Review Board

Oklahoma State University requires Institutional Review Board (IRB) approval for all research that engages human subjects. Before any data can be collected from human subjects, the researcher must have IRB approval. The Oklahoma State University Office of University Research Services and the Institutional Review Board perform this assessment to protect the rights and welfare of human subjects involved in biomedical and behavioral research. To fulfill this requirement, the study was submitted for review and received approval for execution. The IRB assigned number for this study is AG-11-1128 (see Appendix A).

Research Design

This study was intended to identify the users of "agvocacy" efforts through social media. To fulfill this purpose and understand the @AgChat, @FollowFarmer and @TruffleMedia followers, this study called for participants that are active in "agvocacy." Since this study focused on participants using social media, it was assumed all participants had Internet access. As such, the survey instrument was Web-based. A Web-based survey instrument allows the researcher to gather data through an electronic set of questions on the Web (Dillman, 2000). Electronic surveys are one of the most important advances in survey technology in the twentieth century given that they are less expensive and quicker than mail surveys (Dillman, 2000). Data collection began on May 13, 2011, and concluded on June 9, 2011.

Instrument Design

An online survey instrument developed with Qualtrics survey software was used to collect data for this study. Qualtrics is an online survey generator that was purchased by Oklahoma State University's College of Agricultural Sciences and Natural Resources department of agricultural education, communications, and leadership for research use within the department.

The online instrument consisted of 38 questions divided into five pages (see Appendix E). Twelve questions determined participants' demographic information regarding age, gender, ethnicity, education, income, eating habits, occupation, and agricultural background and knowledge. Ten questions asked participants about their general usage of social media, and thirteen questions asked participants about their usage of social media for receiving or distributing agricultural information. Two questions asked participants about their perceptions of threats to agriculture and "agvocacy". One question asked which account the respondent was referred by.

Also included in the instrument was an introductory page introducing the survey and thanking the respondent for their input (see Appendix C). The survey instrument was developed using existing instruments (Cartmell, 2001; Holt, 2007; Robertson, 2003), and questions were altered to solicit input from Twitter users who follow @AgChat, @FollowFarmer and @TruffleMedia.

Validity and Reliability

The instrument followed Creswell's (2005) suggestions for designing survey instruments; researchers should 1) compose various types of questions, 2) use tactics for good question composition, and 3) execute a pilot test of the questions.

A panel of experts reviewed the instrument during the stages of development to make certain the content was appropriate for the objectives and that this study followed Creswell's (2005) first two suggestions. The panel of experts were used to determine validity. According to Joppe (2000a),

Validity determines whether the research truly measures that which it was intended to measure or how truthful the research results are. In other words, does the research instrument allow you to hit "the bull's eye" of your research object? (p. 1)

Two types of validity were explored in the survey instrument were content validity and face validity. According to Hayes, Richard, and Kubany (1995), "Content validity is the degree to which elements of an assessment instrument are relevant to and representative of the targeted construct for a particular assessment purpose" (p. 2). Face validity is concerned with the design of the instrument (Writing@CSU, 2011). The panel of experts who determined validity consisted of farmers, ranchers, agricultural communications professionals and faculty members of Oklahoma State University's department of agricultural education, communications, and leadership (see Appendix B). Those who served on the panel of experts were selected because of their extensive knowledge of agriculture and/or communications. The panel of experts critiqued the instrument and provided feedback to improve the clarity of the instrument.

Joppe (2000) defined reliability as

The extent to which results are consistent over time and an accurate representation of the total population under study is referred to as reliability. In other words, if

the results of a study can be reproduced under a similar methodology, then the research instrument is considered to be reliable. (p. 1)

The instrument was determined to be reliable by comparing means on selected items of the instrument for the first twenty respondents. Responses were found to be consistent. This method of determining reliability is a suitable method for handling nonresponse error (Briers, Linder, & Murphy, 2001). There were not enough items within the instrument to use Cronbach's alpha.

Data Collection

This survey was administered to followers of Twitter accounts @AgChat, @FollowFarmer and @TruffleMedia. Administrators of the three accounts sent a direct message to their followers with a link requesting they complete the survey. The @AgChat account disseminated 2,530 direct messages; the @FollowFarmer account disseminated 1,945 direct messages; and the @TruffleMedia account disseminated 2,800 direct messages. Because the number of @AgChat followers was so large (approximately 12,200 followers), not all @AgChat followers received a direct message. The @AgChat followers who received a direct message were randomly sampled. The sample size was of comparable proportion across the three Twitter accounts. Multiple Twitter users who follow more than one of these accounts were sent only one message, eliminating the potential problem of duplicate responses.

The survey took approximately 20 minutes to complete. All survey questions were optional, and participants were able to exit the survey at any time without penalty.

Data Analysis

After participants completed the survey, the data was archived in a Qualtrics database and then transferred to a Statistical Package for Social Science file for further analysis. Quantitative data sets were analyzed using Statistical Package for Social Science 16.0 for Windows. Descriptive statistics, including frequency and percentages, were employed to analyze the data once the data collection period was complete.

The first research objective was satisfied by identifying demographics of @AgChat, @FollowFarmer and @TruffleMedia followers. The second research objective was satisfied by determining where @AgChat, @FollowFarmer and @TruffleMedia receive agricultural news from and what other social media tools they use to keep up with agricultural news. The third research objective was satisfied by asking participants to rate their top/favorite Twitter users to follow for agricultural news.

CHAPTER IV

FINDINGS

Introduction

The purpose of this chapter is to exhibit the findings of this study based on examination of the data collected.

Purpose and Objectives

The purpose of this study was to identify @AgChat, @FollowFarmer and @TruffleMedia followers. The following objectives were developed to satisfy the purpose of this study:

- 1. Identify @AgChat, @FollowFarmer and @TruffleMedia followers' background and professional experience related to agriculture.
- 2. Identify @AgChat, @FollowFarmer and @TruffleMedia followers' perceptions of agricultural threats.
- 3. Determine where @AgChat, @FollowFarmer and @TruffleMedia followers receive agricultural news from and what other social media tools they use to keep up with agricultural news.

 Determine the top five agriculturally-focused Twitter users that are followed by @AgChat, @FollowFarmer and @TruffleMedia followers.

Scope of Study

This study included registered Twitter users who follow @AgChat, @FollowFarmer and @TruffleMedia accounts. This population was selected because these three Twitter accounts focused on agriculture are among the most followed on Twitter. The sample size was of comparable proportion across the three Twitter accounts. The sample was sent a direct message with a survey link (N = 7,275) and asked to complete the survey.

Respondents

Data collection began on May 13, 2011, and concluded on June 9, 2011. The last direct message was distributed on June 1, 2011. Because Twitter imposes a 250 direct message daily limit on users, all direct messages could not be disseminated at once.

In total, 7,275 Twitter users were sent a direct message containing the survey link requesting their participation. Of the sample contacted, 508 responded to the survey. However, 102 respondents began the survey without completing it rendering those unusable. Therefore, the useable sample for analyzing data was n = 406.

Findings

Findings related to Objective One: Identify @AgChat, @FollowFarmer and @TruffleMedia followers' background and professional experience related to agriculture.

Twitter users who participated in the survey were asked a range of questions related to demographics. Questions consisted of age, location, gender, education, ethnicity, income, type of residence, eating habits, agricultural experiences and knowledge, and occupation.

Respondents were asked to provide the year they were born. Of the respondents, 0.5% (n = 2) were born between 1930 and 1939; 3.0% (n = 12) were born between 1940 and 1949; 15.3% (n = 62) were born between 1950 and 1959; 20.2% (n = 82) were born between 1960 and 1969; 22.4% (n = 91) were born between 1970 and 1979; 27.1% (n = 110) were born between 1980 and 1989; and 3.0% (n = 12) were born between 1990 and 1992. Thirty-five (8.6%) respondents did not answer the question (n = 35) (see Table 1).

Respondents were asked to name the state in which they live. California residents consisted of 6.6% of the population (n = 27); Ohio residents consisted of 5.2% of the population (n = 21); Minnesota residents consisted of 4.9% of the population (n = 20); Wisconsin residents consisted of 4.7% of the population (n = 19); and Iowa residents consisted of 4.2% of the population (n = 17). Fifty respondents were from foreign countries (12.3%, n = 50) (see Table 2).

Table 1

Respondents' Year of Birth

Age of Respondents	No. of Respondents	Percentage (%)
1930-1939	2	0.5
1940-1949	12	3.0
1950-1959	62	15.3
1960-1969	82	20.2
1970-1979	91	22.4
1980-1989	110	27.1
1990-1992	12	3.0
Unanswered	35	8.6

Table 2

Respondents' State of Residence

No. of Respondents	Percentage (%)
27	6.7
21	5.2
20	4.9
19	4.7
17	4.2
50	12.3
	27 21 20 19 17

More females than males responded to the survey. Of the respondents, 54.4% (n = 221) were female, and 44.1% (n = 179) were male. Six respondents (1.5%) did not answer the question (n = 6) (see Table 3).

Table 3

Gender	No. of Respondents	Percentage (%)
Male	179	44.1
Female	221	54.4
Unanswered	6	1.5

Respondents' Gender

The majority of respondents identified themselves as Caucasian. Of the respondents, 92.4% (n = 375) identified themselves as Caucasian; 2.5% (n = 10) identified themselves as Hispanic; 1.2% (n = 5) identified themselves as Asian or Pacific Islander; 1.0% (n = 4) identified themselves as African-American; and 1.0% (n = 4) identified themselves as American Indian or Alaskan Native. Eight respondents (2.0%) did not answer the question (n = 8) (see Table 4).

Table 4

Respond	ents' Et	hnicities
---------	----------	-----------

Ethnicity	No. of Respondents	Percentage (%)
Caucasian	375	92.4
Hispanic	10	2.5
Asian or Pacific Islander	5	1.2
African-American	4	1.0
American Indian or Alaskan N	lative 4	1.0
Unanswered	8	2.0

Respondents were asked to indicate the highest level of education completed. Of the respondents, 43.3% (n = 176) completed a bachelor's degree; 18.7% (n = 76) completed a master's degree; 10.6% (n = 43) completed some graduate work but no degree; 8.9% (n = 36) completed a doctorate, law, or medical degree; 6.7% (n = 27) completed high school or equivalent; 5.7% (n = 23) completed an associates degree; 5.2% (n = 21) completed vocational or technical school; and 0.2% (n = 1) did not complete high school. Three respondents (0.7%) did not answer the question (n = 3) (see Table 5).

Table 5

Respondents' Levels of Completed Education

State of Residence	No. of Respondents	Percentage (%)
Did not complete high school	1	0.2
High school or equivalent	27	6.7
Vocational or technical school	21	5.2
Associates degree	23	5.7
Bachelor's degree	176	43.3
Some graduate work	43	10.6
Master's degree	76	18.7
Doctorate, law or medical degree	36	8.9
Unanswered	3	0.7

Respondents were asked their total household income. Of the respondents, 16.7% (n = 68) identified earning between \$100,000 and \$149,999 yearly; 9.9% (n = 40) identified earning more than \$150,000 yearly; 8.9% (n = 36) identified earning between \$50,000 and \$59,999 yearly; 8.6% (n = 35) identified earning between \$40,000 and \$49,999 yearly; 8.1% (n = 33) identified earning between \$90,000 and \$99,999 yearly; 7.6% (n = 31) identified earning between \$30,000 and \$39,999 yearly; 5.2% (n = 21) identified earning between \$70,000 and \$79,999 yearly; 4.7% (n = 19) identified earning between \$60,000 and \$69,999 yearly; 2.5% (n = 10) identified earning between \$20,000 and \$29,999

yearly; 2.5% (n = 10) identified earning less than \$10,000 yearly; 2.0% (n = 8) identified earning between \$10,000 and \$19,999 yearly; and 17.2% (n = 70) selected "I prefer not to answer". Eight respondents (2.0%) did not answer the question (n = 8) (see Table 6).

Table 6

Total Household Income	No. of Respondents	Percentage (%)
Less than \$10,000	10	2.5
\$10,000 - \$19,999	8	2.0
\$20,000 - \$29,999	10	2.5
\$30,000 - \$39,999	31	7.6
\$40,000 - \$49,999	35	8.6
\$50,000 - \$59,999	36	8.9
\$60,000 - \$69,999	17	4.2
\$70,000 - \$79,999	21	5.2
\$80,000 - \$89,999	19	4.7
\$90,000 - \$99,999	33	8.1
\$100,000 - \$149,999	68	16.7
More than \$150,000	40	9.9
I prefer not to answer.	70	17.2
Unanswered	8	2.0

Respondents' Total Household Income

Respondents were asked the type of residence in which they live to help identify their background and proximity to agriculture. Of the respondents, 29.8% (n = 121) identified living in town with no garden or livestock; 29.8% (n = 121) identified living at a rural residence on a working farm; 21.7% (n = 88) identified living in town with a garden and/or livestock; 14.0% (n = 57) identified living at a rural residence with a garden and/or livestock but not farming; and 4.4% (n = 18) identified living at a rural residence with no crops or livestock. One respondent (0.2%) did not answer the question (n = 1) (see Table 7).

Table 7

Respondents'	Type	of R	esidence
--------------	------	------	----------

Type of Residence	No. of Respondents	Percentage (%)
In town residence – no garden or livestock	121	29.8
In town residence – with garden or livestock	88	21.7
Rural residence – with no crops or livestock	18	4.4
Rural residence – with a garden and/or livestock but not farming	57	14.0
Rural residence – on a working farm	121	29.8
Unanswered	1	0.2

Respondents were asked about their eating habits. Nearly all respondents were omnivores. Of the respondents, 96.3% (n = 391) identified themselves as omnivores (eat meat, dairy, and plant products); 1.7% (n = 7) identified themselves as pescetarians (vegetarian, except eat fish); 1.5% (n = 6) identified themselves as lacto ovos (eat dairy and eggs, but no meat products); 0.5% (n = 2) identified themselves as vegetarians (eat no meat products); and 0% (n = 0) identified themselves as vegans (eat no meat or animal products) (see Figure 5).

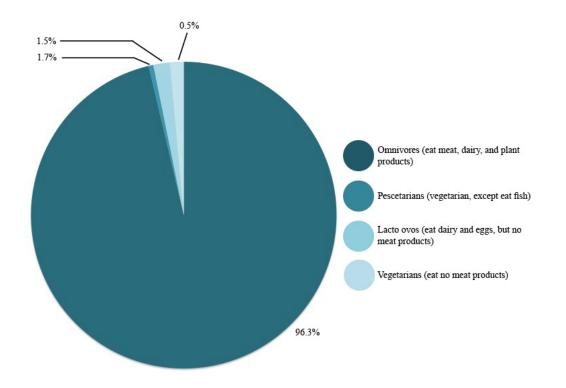


Figure 5. Respondents' Eating Habits

To better understand respondents' agricultural background, respondents were given a list of agricultural activities and were asked to select all choices that apply. Of the respondents, 65.3% (n = 265) indicated they work or have worked on a farm; 59.1% (n = 265) 240) indicated they live or have lived on a farm; 56.2% (n = 228) indicated they work or have worked for an agricultural business; 47.5% (n = 193) indicated they have participated in 4-H; 46.1% (n = 187) indicated they were enrolled in a college agriculture course; 36.5% (n = 148) indicated they own or have owned a farm; 30.8% (n = 125) indicated they were enrolled in a high school agriculture course; 29.6% (n = 120) indicated they participated in FFA; 25.6% (n = 104) indicated they own or have owned an agricultural business; 18.5% (n = 75) indicated they work or have worked in Extension; and 7.6% (n = 31) indicated that none of the choices were applicable. Fifty-five respondents (13.5%) provided a variety of "other" agricultural activities that can be categorized into the following: respondents who work for an agricultural organization, 3.4% (n = 14); agricultural communicators, 2.7% (n = 11); respondents who appreciate agriculture but never participated in agricultural activities, 2.2% (n = 9); agricultural students, graduates, or researchers, 2.0% (n = 8); gardeners, 1.0% (n = 4); agricultural educators, 1.0% (n = 4); and respondents involved in agricultural organizations, 1.0% (n= 4). (see Table 8).

To gain a sense of respondents' agricultural literacy, respondents were asked to rate their level of knowledge about the agriculture industry. The majority of respondents indicated they had a somewhat high to high knowledge level of the agriculture industry. The mean for this question was 3.94 with a standard deviation of 0.972. Of the respondents, 8.2% (n = 155) indicated they have a somewhat high knowledge level of agriculture; 32.5% (n = 132) indicated they have a high knowledge level of agriculture; 21.7% (n = 88) indicated they have an average knowledge level of agriculture; 5.7% (n = 120)

23) indicated they have a somewhat low knowledge level of agriculture; and 2.0% (n = 8) indicated they have a low knowledge level of agriculture (see Table 9).

Table 8

Respondents' Agricultural Background and Activity

Agricultural Background	No. of Respondents	Percentage (%)
Work(ed) on a farm	265	65.3
Live(d) on a farm	240	59.1
Work(ed) for an agricultural business	228	56.2
Participated in 4-H	193	47.5
Enrolled in a college agriculture cour	se 187	46.1
Own(ed) a farm	148	36.5
Enrolled in high school agriculture co	ourse 125	30.8
Participated in FFA	120	29.6
Own(ed) an agricultural business	104	25.6
Work(ed) in Extension	75	18.5
Other	55	13.5

Table 9

Respondents' Agricultural Literacy

Agricultural Knowledge Level	No. of Respondents	Percentage (%)	
Low knowledge level	8	2.0	
Somewhat low knowledge level	23	5.7	
Average knowledge level	88	21.7	
Somewhat high knowledge level	155	38.2	
High knowledge level	132	32.5	

Respondents were asked to provide their occupation. Occupations were categorized into ten categories. One hundred twenty-three respondents indicated they work in communications/marketing (30.3%, n = 123). Eighty-nine respondents indicated they work as a farmer/rancher (21.9%, n = 89). Thirty-seven respondents indicated they work in academia/education/research (9.1%, n = 37). Twenty-five respondents identified themselves as students (6.2%, n = 25). Fifteen respondents identified themselves as consultants (3.7%, n = 15). Twelve respondents indicated they work in sales (3.0%, n = 12). Ten respondents indicated they work in an administrative/corporate position (2.5%, n = 10). Nine respondents indicated they work in political positions (2.2%, n = 9). Five respondents identified themselves as retired/unemployed (1.2%, n = 5). Four respondents indicated they work in public affairs (1.0%, n = 4) (see Table 10).

Table 10

Respondents' Occupations

Occupations	No. of Respondents	Percentage (%)	Order
Communications/marketing	123	30.3	1
Farmer/rancher	89	21.9	2
Academia/education/research	37	9.1	3
Student	25	6.2	4
Consultant	15	3.7	5
Sales position	12	3.0	6
Administrative/corporate	10	2.5	7
Political position	9	2.2	8
Retired/unemployed	5	1.2	9
Public affairs	4	1.0	10

Respondents were asked if they work for an agricultural business and were asked to select all choices that apply. Of the respondents, 18.2% (n = 74) indicated they work(ed) for an agricultural communication firm; 12.6% (n = 51) indicated they work(ed) on a dairy; 27.8% (n = 113) indicated they work(ed) on a livestock operation; 7.6% (n =31) indicated they work(ed) on an organic farm; 31.3% (n = 127) indicated they work(ed) for an agribusiness; 6.9% (n = 28) indicated they work(ed) on a corporate farm; 30.0% (n =122) indicated they work(ed) on a farm with crops; 24.4% (n = 99) indicated they work(ed) on some "other" type of agricultural operation; and 19.5% (n = 79) indicated they do not work for an agricultural business. Respondents provided a variety of "other" agricultural businesses that can be categorized into the following: general agriculture, 8.1% (n = 33); academia/research, 4.9% (n = 20); government, 3.2% (n = 13); crops, 2.5% (n = 10); agricultural communications, 2.0% (n = 8); agricultural associations, 1.7% (n = 7); livestock/equine, 1.2% (n = 5); and co-ops/family farms, 0.7% (n = 3). This survey questions allowed respondents to select all that apply (see Table 11).

Table 11

Agricultural Occupations	No. of Respondents	Percentage (%)
Agricultural communication firm	74	18.2
Dairy	51	12.6
Livestock operation	113	27.8
Organic farm	31	7.6
Agribusiness	127	31.3
Corporate farm	28	6.9
Farm with crops	122	30.0
Other	99	24.4
Does not work for an agricultural busine	ess 79	19.5

Findings related to Objective Two: Identify @AgChat, @FollowFarmer and @TruffleMedia followers' perceptions of agricultural threats.

To gain a better understanding of respondents' perceptions of agriculture,

respondents were asked who or what organization they considered to be the biggest threat to agriculture. Top responses included: The Humane Society of the United States, 21.9% (n = 89); the United States government, 12.8% (n = 52); corporate farms/agribusinesses, 11.6% (n = 47); mis/uninformed consumers, 9.4% (n = 38); and Monsanto, 8.9% (n = 36) (see Table 12).

Table 12

Threats to Agriculture

Threats to Agriculture	No. of Respondents	Percentage (%)	Order
The Humane Society of the United St	tates 89	21.9	1
United States government	52	12.8	2
Corporate farms/agribusinesses	47	11.6	3
Mis/uninformed consumers	38	9.4	4
Monsanto	36	8.9	5

Findings related to Objective Three: Determine where @AgChat, @FollowFarmer and @TruffleMedia followers receive agricultural news from and what other social media tools they use to keep up with agricultural news.

Twitter users who participated in the study were asked a variety of questions regarding social media usage and agriculture. In regards to social media, respondents were asked about occupational social media usage, Internet usage, social media access, trustworthiness of social media sites, preference of social media sites, and other social media sites used. In regards to agriculture, respondents were asked about the biggest threats to agriculture, social media usage for agricultural purposes, and agricultural hashtags searched. In regards to Twitter, respondents were asked about followers, agricultural news supplied, how long they have used Twitter, how respondents determine who to follow, behavior while logged on, and efficiency of Twitter.

Respondents were asked about their social media usage at their job. Of the respondents, 61.1% (n = 248) indicated their job requires them to use social media, and 38.4% (n = 156) indicated their job does not require them to use social media. Two respondents (0.5%) did not answer the question (n = 2).

People access social media from a variety of places. Respondents were asked how they access social media and were asked to select all choices that apply. A vast majority of respondents access social media from a home or work computer. Three hundred seventy-eight respondents (93.1%) indicated they access social media from a home computer (n = 378). Two hundred eighty-four respondents (70.0%) indicated they access social media from a work computer (n = 284). Two hundred sixty-nine respondents (66.3%) indicated they access social media from a personal cell phone (n = 269). One hundred twenty-five respondents (30.8%) indicated they access social media from a work cell phone (n = 125) (see Table 13).

Respondents were asked how much time they spend on the Internet every day. Of the respondents, 28.8% (n = 117) indicated they spend more than five hours on the Internet every day; 18.5% (n = 75) indicated they spend between three and four hours on the Internet every day; 16.7% (n = 68) indicated they spend between two and three hours

on the Internet every day; 15.8% (n = 64) indicated they spend between four and five hours on the Internet every day; 15.8% (n = 64) indicated they spend between one and two hours on the Internet every day; 2.5% (n = 10) indicated they spend less than one hour on the Internet every day; and 1.0% (n = 4) indicated they do not access the Internet every day. Four respondents (1.0%) did not answer the question (n = 4).

Table 13

Respondents' Access to Social Media

Access to Social Media	No. of Respondents	Percentage (%)
Home computer	378	93.1
Work computer	284	70.0
Personal cell phone	269	66.3
Work cell phone	125	30.8

To gauge respondents' participation on Twitter, respondents were asked how many Twitter users follow them as well as how many Twitter users they follow. Of the respondents, 12.6% (n = 51) indicated they follow 0-99 Twitter users; 20.4% (n = 83) indicated they follow 100-199 Twitter users; 11.1% (n = 45) indicated they follow 200-299 Twitter users; 5.2% (n = 21) indicated they follow 300-399 Twitter users; 6.4% (n =26) indicated they follow 400-499 Twitter users; 4.2% (n = 17) indicated they follow 500-599 Twitter users; 4.9% (n = 20) indicated they follow 600-699 Twitter users; 3.9% (n = 16) indicated they follow 700-799 Twitter users; 2.7% (n = 11) indicated they follow 800-899 Twitter users; 3.0% (n = 12) indicated they follow 900-999 Twitter users; and 24.4% (n = 99) indicated they follow more than 1,000 Twitter users. Five respondents (1.2%) did not answer this question (n = 5) (see Table 14).

Table 14

Accounts Followed	No. of Respondents	Percentage (%)
0-99	51	12.6
100-199	83	20.4
200-299	45	11.1
300-399	21	5.2
400-499	26	6.4
500-599	17	4.2
600-699	20	4.9
700-799	16	3.9
800-899	11	2.7
900-999	12	3.0
Over 1,000	99	24.4
Unanswered	5	1.2

Respondents' Twitter Accounts Followed

Of the respondents, 17.0% (n = 69) indicated 0-99 Twitter users follow them; 17.7% (n = 72) indicated 100-199 Twitter users follow them; 10.3% (n = 42) indicated 200-299

Twitter users follow them; 4.9% (n = 20) indicated 300-399 Twitter users follow them; 7.9% (n = 32) indicated 400-499 Twitter users follow them; 5.9% (n = 24) indicated 500-599 Twitter users follow them; 3.2% (n = 13) indicated 600-699 Twitter users follow them; 3.0% (n = 12) indicated 700-799 Twitter users follow them; 1.0% (n = 4) indicated 800-899 Twitter users follow them; 3.0% (n = 12) indicated 900-999 Twitter users follow them; and 24.4% (n = 99) indicated that more than 1,000 Twitter users follow them. Seven respondents (1.7%) did not answer this question (n = 7) (see Table 15).

Table 15

Respondents' Number of Twitter Followers

Followers	No. of Respondents	Percentage (%)
0-99	69	17.0
100-199	72	17.7
200-299	42	10.3
300-399	20	4.9
400-499	32	7.9
500-599	24	5.9
600-699	13	3.2
700-799	12	3.0
800-899	4	1.0
900-999	12	3.0
Over 1,000	99	24.4
Unanswered	7	1.7

To identify how much agricultural news is found on Twitter, respondents were asked how many Twitter users they follow who disseminate agricultural news. Of the respondents, 27.3% (n = 111) indicated 51-75% of the Twitter users they follow disseminate agricultural news; 25.6% (n = 104) indicated 26-50% of the Twitter users they follow disseminate agricultural news; 25.1% (n = 102) indicated 0-25% of the Twitter users they follow disseminate agricultural news; and 20% (n = 81) indicated 76-100% of the Twitter users they follow disseminate agricultural news; and 20% (n = 81) indicated 76-100% of the Twitter users they follow disseminate agricultural news; and 20% (n = 81) indicated 76-100% of the Twitter users they follow disseminate agricultural news. Eight respondents (2.0%) did not answer the question (n = 8).

To gauge their familiarity with social media, respondents were asked how long they have used Twitter. Of the respondents, 33.0% (n = 134) indicated that they have used Twitter between one and two years; 28.3% (n = 115) indicated they have used Twitter between two and three years; 16.0% (n = 65) indicated they have used Twitter between six months and one year; 9.9% (n = 40) indicated they have used Twitter for less than six months; 8.9% (n = 36) indicated they have used Twitter between three and four years; and 3.2% (n = 13) indicated they have used Twitter more than four years. Three respondents (0.7%) did not answer the question (n = 3).

Twitter users may have different criteria for choosing who to follow. Respondents were given a list of profile features and were asked to select all choices that apply. Three hundred thirty-seven respondents indicated they choose to follow a fellow Twitter user based on usefulness of updates (83.0%, n = 337). One hundred eighty respondents indicated they choose to follow a fellow Twitter user (44.3%, n = 180). One hundred seventy respondents indicated they choose to follow a

fellow Twitter user based on the website address supplied (41.9%, n = 170). One hundred seventy respondents indicated they choose to follow a fellow Twitter user based on other Twitter users' follower list (41.9%, n = 170). One hundred forty-one respondents indicated they choose to follow a fellow Twitter user based on frequency of updates (34.7%, n = 141). One hundred sixteen respondents indicated they choose to follow a fellow Twitter user if they interact with them on other social media sites (28.6%, n =116). Ninety-eight respondents indicated they choose to follow a fellow Twitter user based on identity of accounts followed (24.1%, n = 98). Seventy-three respondents indicated they choose to follow a fellow Twitter user if that user follows them (18.0%, n =73). Seventy-one respondents indicated they choose to follow a fellow Twitter user based on number of followers (17.5%, n = 71). Seventy indicated they choose to follow a fellow Twitter user based on avatar image (17.2%, n = 70), and thirty-one respondents indicated they choose to follow a fellow Twitter user based on number of accounts follower (7.6%, n = 31) (see Table 16).

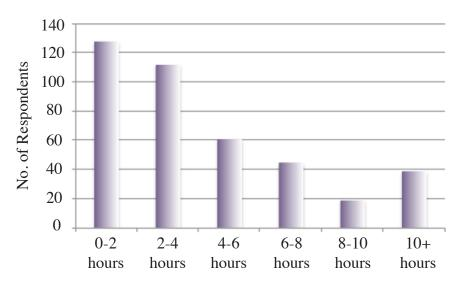
Respondents were asked how many hours per week are spent on social media sites for agricultural purposes. Of the respondents, 31.5% (n = 128) indicated they spend zero to two hours on social media sites for agricultural purposes; 27.6% (n = 112) indicated they spend two to four hours on social media sites for agricultural purposes; 15.0% (n = 61) indicated they spend four to six hours on social media sites for agricultural purposes; 11.1% (n = 45) indicated they spend six to eight hours on social media sites for agricultural purposes; 9.6% (n = 39) indicated they spend more than 10 hours on social media sites for agricultural purposes; and 4.7% (n = 19) indicated they

spend eight to 10 hours on social media sites for agricultural purposes. Two respondents (0.5%) did not answer this question (n = 2) (see Figure 6).

Table 16

Criteria Used to Follow Twitter Users

Criteria	No. of Respondents	Percentage (%)	Order
Usefulness of updates	337	83.0	1
Identity of followers	180	44.3	2
Supplied website address	170	41.9	3
Other Twitter users' followers list	170	41.9	4
Frequency of updates	141	34.7	5
Friends interacted with on other social media sites	116	28.6	6
Identity of accounts followed	98	24.1	7
If a Twitter user follows them	73	18.0	8
Number of followers	71	17.5	9
Avatar image	70	17.2	10
Number of accounts followed	31	7.6	11



Hours per Week Spent on Social Media Sites for Ag Purposes

Figure 6. How Many Hours Per Week Respondents Spend on Social Media Sites for Agricultural Purposes

To better understand what respondents search for and post on Twitter, respondents were asked about agricultural hashtags they search and were asked to select all choices that apply. Two hundred forty-one respondents indicated they search for #agchat (59.3%, n = 241). Seventy-six respondents indicated they search for #beef (18.7%, n = 76). Fifty respondents indicated they search for #dairy (12.3%, n = 50). One hundred sixty-five respondents indicated they search for #ag (40.6%, n = 165). One hundred thirty-eight respondents indicated they search for #farm (34.0%, n = 138). One hundred sixty respondents (39.4%) indicated they search for other agricultural hashtags (n = 160). Eleven respondents indicated they search for #plant11 (2.7%, n = 11). Seven respondents indicated they search for #agnerd (1.7%, n = 7). Seven respondents indicated they search for #organic (1.7%, n = 7). Seven respondents indicated they search for

64

#ranchlife (1.7%, n = 7). Seven respondents indicated they search for current agricultural events (1.5%, n = 6) (see Table 17).

Table 17

Agricultural Hashtags

Hashtag	No. of Respondents	Percentage (%)	Order
#agchat	241	59.3	1
#ag	165	40.6	2
#farm	138	34.0	3
#beef	76	18.7	4
#dairy	50	12.3	5

Respondents were asked if they trust information received from any individual on Twitter as much as information tweeted from professional organizations. Of the respondents, 23.4% (n = 95) indicated they trust information from individuals just as much as information from professional organizations; 64.5% (n = 262) indicated they sometimes trust information from individuals just as much as information from professional organizations; and 11.8% (n = 48) trust information from professional organizations more than information from individuals. One respondent (0.2%) did not answer the question (n = 1) (see Figure 7).

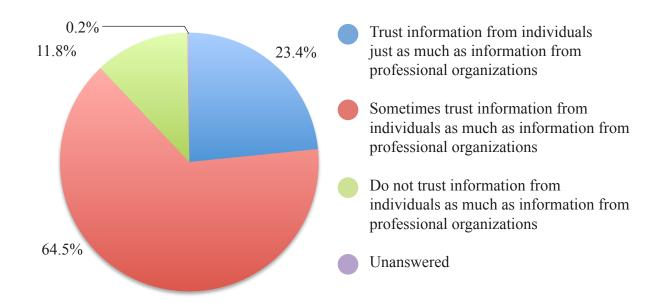


Figure 7. Respondents' Trustworthiness of Agricultural Info Tweeted

Respondents were asked if they have ever selectively reduced their list of Twitter users they follow. Of the respondents, 60.8% (n = 247) indicated they have selectively reduced their list of followers, and 38.7% (n = 157) indicated they have not selectively reduced their list of followers. Two (0.5%) respondents did not answer the question (n = 2).

To identify respondents as recipients or disseminators of information on Twitter, respondents were asked about their behavior when logged onto Twitter. Of the respondents, 8.9% (n = 36) indicated they post more tweets than they read; 69.7% (n = 283) indicated they read others' tweets more than they post tweets; and 20.7% (n = 84) indicated they post and read about the same number of tweets. Three respondents (0.7%) did not answer the question (n = 3) (see Figure 8).

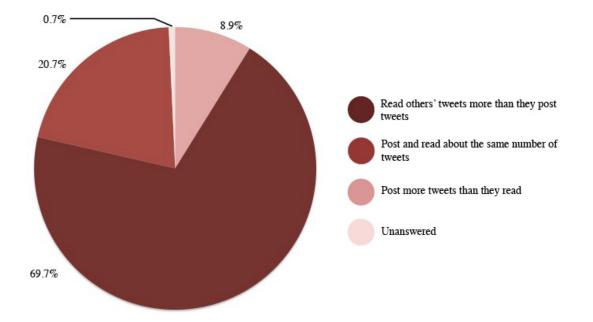


Figure 8. Respondents' Behavior when Logged Onto Twitter

Respondents were asked about their preferred social media site for gathering or disseminating agricultural information. Respondents gave a wide variety of responses. Nearly half of all respondents identified Twitter as their preferred social media site for gathering or disseminating agricultural information (48.3%, n = 196). The second choice was Facebook (17.2%, n = 70). Ten respondents identified blogs as their preferred social media site (2.5%, n = 10). The fourth choice of respondents was personalized Google services (1.5%, n = 6). Four respondents indicated they prefer social media dashboard services such as HootSuite, TweetDeck, etc. that combine their contacts across multiple social media sites (1.0%, n = 4) (see Table 18).

Respondents were asked to rate how they felt about the following statement: "Twitter is the most efficient way to gather the agricultural news I need." The mean for this question was 3.11 with a standard deviation of 0.942. Of the respondents, 4.9% (n =20) strongly disagreed; 18.2% (n = 74) disagreed; 42.6% (n = 173) neither agreed nor disagreed; 27.6% (n = 112) agreed; and 5.9% (n = 24) strongly agreed. Three respondents (0.7%) did not answer this question (n = 3) (see Table 19).

Table 18

Social Media Site	No. of Respondents	Percentage (%)	Order
Twitter	196	48.3	1
Facebook	70	17.2	2
Blog	10	2.5	3
Personalized Google services	6	1.5	4
Social media dashboards	4	1.0	5

Preferred Social Media Site for Gathering/Disseminating Agricultural Information

Table 19

Response to "Twitter is the most efficient way to gather the agricultural news I need."

Answers	No. of Respondents	Percentage (%)
Strongly disagreed	20	4.9
Disagreed	74	18.2
Neither agreed nor disagreed	173	42.6
Agreed	112	27.6
Strongly agreed	24	5.9
Unanswered	3	0.7

Respondents were asked how often they check Twitter for agricultural updates from users they follow. The majority of respondents check Twitter multiple times per week or more. Of the respondents, 4.2% (n = 17) indicated that they never check Twitter; 5.2% (n = 21) indicated that they check Twitter multiple times a year; 8.9% (n = 36) indicated that they check Twitter multiple times a month; 35.2% (n = 143) indicated that they check Twitter multiple times a week; 40.6% (n = 165) indicated that they check Twitter multiple times a day; and 4.9% (n = 20) indicated that they check Twitter multiple times an hour. Four respondents (1.0%) did not answer the question (n = 4) (see Table 20).

Table 20

Check-Ins	No. of Respondents	Percentage (%)
Never	17	4.2
Multiple times a year	21	5.2
Multiple times a month	36	8.9
Multiple times a week	143	35.2
Multiple times a day	165	40.6
Multiple times an hour	20	4.9
Unanswered	4	1.0

Respondents' Twitter Check-Ins

To determine how participatory respondents are in "agvocacy" efforts in social media, respondents were asked how often they post agricultural information on Twitter. Of the respondents, 4.4% (n = 18) indicated they never post agricultural information on Twitter; 13.1% (n = 53) indicated they post agricultural information on Twitter multiple times a year; 25.1% (n = 102) indicated they post agricultural information on Twitter multiple times a month; 36.7% (n = 149) indicated they post agricultural information on Twitter multiple times a week; 18.5% (n = 75) indicated they post agricultural information on Twitter agricultural information on Twitter multiple times a day; and 1.5% (n = 6) indicated they post agricultural information on Twitter multiple times an hour. Three respondents (0.7%) did not answer the question (n = 3) (see Table 21).

Table 21

Access to Social Media	No. of Respondents	Percentage (%)
Never	18	4.4
Multiple times per year	53	13.1
Multiple times per month	102	25.1
Multiple times per week	149	36.7
Multiple times per day	75	18.5
Multiple times per hour	6	1.5
Unanswered	3	0.7

Posting Agricultural Information to Twitter

To gain a better understanding of the motives behind using Twitter, respondents were asked why they use Twitter and were asked to select all choices that apply. There are multiple reasons why Twitter users utilize the service. Three hundred forty-one respondents (84.0%) indicated they use Twitter to find out about news and events (n =341). One hundred seventy-eight respondents (43.8%) indicated they use Twitter to seek advice/opinions (n = 178). One hundred sixty-five respondents (40.6%) indicated they use Twitter to satisfy curiosity (n = 165). Three hundred fourteen respondents (77.3%) indicated they use Twitter to learn new things (n = 314). Two hundred eighty-four respondents (70.0%) indicated they use Twitter to seek out like-minded individuals and organizations (n = 284). Two hundred forty-nine respondents (61.3%) indicated they use Twitter to associate with individuals and organizations they admire (n = 249). Sixty-six respondents (16.3%) indicated they use Twitter to join/display membership in a group (n = 66). One hundred eighty-two respondents (44.8%) indicated they use Twitter to have a conversation (n = 182). One hundred seven respondents (26.4%) indicated they use Twitter to make new friends (n = 107). Fifty-five respondents (13.5%) indicated they use Twitter to connect to family and friends (n = 55). Thirty-four respondents (8.4%) indicated they use Twitter to fill time (n = 34). Ninety-one respondents (22.4%) indicated other reasons for using Twitter (n = 91). The top five responses included: disseminate information (5.7%, n = 23), brand/promote business (4.4%, n = 18), "agvocate"/reach non-agricultural Twitter users (3.0%, n = 12), network (1.7%, n = 7), and learn new information (1.5%, n = 6) (see Table 22).

71

Table 22

Why Respondents Use Twitter

Social Media Site	No. of Respondents	Percentage (%)	Order
Find out about news/events	341	84.0	1
Learn new things	314	77.3	2
Seek like-minded individual/organiza	tions 284	70.0	3
Associate with admired individuals/organizations	249	61.3	4
Have a conversation	182	44.8	5
Seek advice/opinions	178	43.8	6
Satisfy curiosity	165	40.6	7
Make new friends	107	26.4	8
Join/display membership in a group	66	16.3	9
Connect with family and friends	55	13.5	10
Fill time	34	8.4	11

To identify social media sites that Twitter users utilize, respondents were asked what other social media sites they utilize to find out about agricultural news and were asked to select all choices that apply. Three hundred twenty respondents (78.8%) indicated they also use Facebook (n = 320). Three hundred three respondents (74.6%) indicated they also use blogs (n = 303). Three hundred sixteen respondents (77.8%) indicated they also use agricultural news websites (n = 316). One hundred sixteen respondents (28.6%) indicated they also use RSS feeds (n = 116). One hundred sixteen respondents (28.6%) indicated they also use LinkedIn (n = 116). Twenty-seven respondents (6.7%) indicated other ways they receive agricultural news (n = 27). The top three responses included: email (1.0%, n = 4); news outlets (1.0%, n = 4); and Google Alerts (0.5%, n = 2), YouTube (0.5%, n = 2), Quora (0.5%, n = 2), and StumbleUpon (0.5%, n = 2) (see Table 23).

Table 23

Social Media Serves Utilized by Respondents

Social Media Site	No. of Respondents	Percentage (%)	Order
Facebook	320	78.8	1
Agricultural news websites	316	77.8	2
Blogs	303	74.6	3
RSS feeds	116	28.6	4
LinkedIn	116	28.6	4

Three hundred thirty respondents (81.3%) indicated they follow the @AgChat account (n = 330). Only 61 respondents (15.0) do not follow the @AgChat account (n = 61), and 15 respondents (3.7%) did not answer the question (n = 15).

Findings related to Objective Four: Determining the top five agriculturally-focused Twitter users that are followed by @AgChat, @FollowFarmer and @TruffleMedia followers.

Twitter users who participated in the study were asked to provide a list of the top five Twitter users they follow for agricultural news. The @AgChat account was ranked as the most followed Twitter account that respondents follow for agricultural news (11.8%, n = 48). The @mpaynknoper account was ranked as the second most followed Twitter account that respondents follow for agricultural news (7.1%, n = 29). The @TruffleMedia account was ranked as the third most followed Twitter account that respondents follow for agricultural news (5.9%, n = 24). The @BEEFMagazine and @AgBlogFeed accounts were ranked as the fourth Twitter account that they follow for agricultural news (4.7%, n = 19). The @JPlovesCOTTON account was ranked as the third most followed Twitter account that respondents follow for agricultural news (4.4%, n = 18) (see Table 24).

As of July 2011, @AgChat had over 14,200 followers; @mpaynknoper had over 9,100 followers; @TruffleMedia had over 2,700 followers; @BEEFMagazine had over 3,200 followers; @AgBlogFeed had over 1,600 followers; and @JPlovesCOTTON had over 3,600 followers

74

Table 24

Twitter user	No. of Respondents	Percentage (%)	Order
@AgChat	48	11.8	1
@mpaynknoper	29	7.1	2
@TruffleMedia	24	5.9	3
@BEEFMagazine	19	4.7	4
@AgBlogFeed	19	4.7	4
@JPlovesCOTTON	18	4.4	5

Top Twitter Users to Follow for Agricultural News

CHAPTER V

DISCUSSION AND RECOMMENDATIONS

Introduction

Chapter I served as in introduction for the study, outlined the problem statement, purpose and objectives, and provided significance for the study. Also, important terms used within the research were defined. This chapter emphasized the importance of "agvocating" to consumers.

Chapter II provided a review of literature concerning agriculture and social media, specifically Twitter. This chapter also presented theoretical framework for the study and followed the development of agricultural communications.

Chapter III supplied a detailed review of the methods used to perform the study. Included in this chapter were research and instrument design, validity and reliability, as well as data collection and analysis.

Chapter IV presented the findings related to the three objectives of the research, including demographics, social media usage and familiarity, and top five Twitter agricultural users.

Chapter V is intended to provide a summary of findings presented in the preceding chapter as well as conclusions and recommendations for future actions and research.

Purpose and Objectives

The purpose of this study was to identify @AgChat, @FollowFarmer and @TruffleMedia followers. The following objectives were developed to satisfy the purpose of this study:

- 1. Identify @AgChat, @FollowFarmer and @TruffleMedia followers' background and professional experience related to agriculture.
- 2. Identify @AgChat, @FollowFarmer and @TruffleMedia followers' perceptions of agricultural threats.
- 3. Determine where @AgChat, @FollowFarmer and @TruffleMedia followers receive agricultural news from and what other social media tools they use to keep up with agricultural news.
- 4. Determine the top five agriculturally-focused Twitter users that are followed by @AgChat, @FollowFarmer and @TruffleMedia followers.

Scope of Study

This study included registered Twitter users who follow @AgChat,

@FollowFarmer and @TruffleMedia accounts. This population was selected because these three Twitter accounts focused on agriculture are among the most followed on Twitter. The sample size was of comparable proportion across the three Twitter accounts. The sample was sent a direct message with a survey link (N = 7,275) and asked to complete the survey.

Major Findings

Findings related to Objective One

Demographic information indicated that the typical "agvocacy" user was Caucasian (92.4%), held at least a bachelor's degree (81.5%), and was an omnivore (96.3%). Respondents had an above average knowledge level of the agriculture industry (70.7%). The majority (54.4%) of respondents were female and worked (65.3%) or lived (59.1%) on a farm or worked for an agricultural business (56.2%). Respondents' ages were scattered.

About half of the respondents lived at an in town residence (51.5%) or at a rural residence (48.3%). About one-third of respondents (29.8%) lived at a rural residence on a working farm or lived at an in town residence with no garden or livestock.

Though California residents represented the largest portion of Americans who completed the survey, the majority of respondents were located in the Midwest. Of the 44 states that responded, nearly all the Midwestern states (including Minnesota, Wisconsin, Iowa, Illinois, Kansas, Indiana, Missouri, Nebraska, and Michigan) were in the top ten responding states.

The majority of respondents (70.4%) worked on a dairy, livestock operation, or a farm with crops. The majority of occupations (30.3%) are communications/marketing positions Respondents were relatively wealthy; the largest group of respondents (16.7%) made \$100,000 - \$149,999 per year, while the second largest group (9.9%) made over \$150,000 per year.

Findings related to Objective Two

About one-fifth of respondents indicated that the Humane Society of the United States was the biggest agricultural threat. Other top responses included: the United States government, corporate farms/agribusinesses, mis/uninformed consumers, and Monsanto.

Findings related to Objective Three

Respondents accessed social media on a home (93.1%) or work computer (70.0%), while a large portion of respondents accessed social media on-the-go from a personal cell phone (66.3%). The majority of respondents (61.1%) are required to use social media at work. Over half of respondents spent more than three hours on the Internet everyday (63.1%) while 73.5% of respondents were familiar with social media and have maintained a Twitter account for at least one year.

The majority of respondents (74.1%) spent up to six hours per week on social media sites for agricultural purposes. "Agvocacy" users are proactive; respondents actively search for agricultural information when logged on to Twitter, and the majority of respondents (60.8%) have selectively reduced the list of Twitter users they follow. The vast majority of respondents (83.0%) followed a Twitter user based on usefulness of updates. Respondents followed more Twitter users than follow them. More than half of respondents (69.7%) indicated that they read others' tweets more than they post tweets.

Though the majority of respondents use Twitter to find out about news/events (84.0%) and learn new things (77.3%), nearly half of those (43.8%) also use Twitter to seek advice/opinions or have a conversation (44.8%). Respondents were participatory in the "agvocacy" process with 56.7% of respondents posting agricultural information on Twitter at least multiple times each week. More than half of respondents searched for general agricultural hash tags such as #agchat (59.3%) and #ag (40.6%).

More than half (87.9%) of respondents sometimes or always trusted information from individuals just as much as information from professional organizations. Twitter was the preferred social media site for nearly half of respondents (48.3%) for gathering and disseminating agricultural information with most respondents (80.8%) checking Twitter at least multiple times per week.

The majority of agricultural social media users (70.0%) use Twitter to seek out likeminded individuals and organizations. Respondents use multiple social media services besides Twitter; the majority of respondents also use Facebook (78.8%), agricultural

80

news websites (77.8%), and blogs (74.6%) to keep up with agricultural news. The typical "agvocate" follows the @AgChat Twitter account (81.3%).

Findings related to Objective Four

The top Twitter account followed by respondents for agricultural news was @AgChat (11.8%). The second most followed Twitter account was @mpaynknoper (7.1%). The third most followed Twitter account was @TruffleMedia (5.9%). The same number of responds indicated that @BEEFMagazine and @AgBlogFeed (4.7%). The fifth most followed Twitter account was @JPlovesCOTTON (4.4%).

Conclusions

Conclusions related to Objective One

The typical "agvocacy" user was an omnivore, Caucasian, college educated, and had an above average knowledge level of the agriculture industry. The ages of respondents were scattered. Respondents tended to be female.

Generally, "agvocates" were involved in agriculture with most respondents being located in the top 10 agricultural producing states (United States Department of Agriculture Economic Research Service, 2010) and have worked or lived on a farm or worked for an agricultural business. Interestingly, the same number of respondents who lived at a rural residence on a working farm is the same number of respondents who lived at an in town residence with no garden or livestock. Also, about the same number of the respondents lived at an in town residence, and half lived at a rural residence.

Conclusions related to Objective Two

Though responses varied greatly, the Humane Society of the United States was determined to be the top agricultural threat. Other top responses included: the United States government, corporate farms/agribusinesses, mis/uninformed consumers, and Monsanto.

Conclusions related to Objective Three

Though most respondents accessed social media at a computer, a large portion also access social media on-the-go by using cell phones. Respondents dedicated a large portion on their day (more than three hours) to utilizing the Internet. Respondents have familiarized themselves with social media by using it for at least one year. Respondents put a larger emphasis following Twitter users than soliciting Twitter users to follow them.

Not only did "agvocates" disseminate agricultural info, but they also searched for it based on usefulness of updates. Respondents dedicated a large portion of their time (up to six hours per week) on social media sites for agricultural purposes. Respondents were proactive by actively searching for agricultural information with hash tags when logged on to Twitter. Respondents did not tolerate useless or irrelevant updates from Twitter users they follow. Instead, they selectively reduced the list of Twitter users they follow. Respondents tend to have read other Twitter users' updates rather than posted updates. Respondents were participatory in the "agvocacy" process by posting agricultural information on Twitter at least multiple times each week. Respondents trusted one another with agricultural information shared.

Though "agvocates" prefer Twitter to gather and disseminate agricultural information, they also utilize Facebook, blogs and agricultural news websites. "Agvocates" view Twitter as not only a sharing place for agricultural news but also a sharing place for advice and opinions. "Agvocates" are mainly "preaching to the choir" by seeking out like-minded individuals and organizations on Twitter. The @AgChat Twitter account is a powerful organization in social media "agvocacy".

Conclusions related to Objective Four

The typical "agvocate" follows Twitter users who disseminate general agricultural and "agvocacy" information. The top three agriculturally-focused Twitter accounts followed by "agvocates" all tweet about general topics of agriculture. Neither @AgChat, @mpaynknoper, nor @TruffleMedia place preference on a specific sector of agriculture.

Discussions/Implications

Prior to this study, the users of "agvocacy" were not known. The study revealed demographic information as well as social media habits of "agvocacy" users. The findings of this study are important to the field of agricultural communication. "Agvocacy" users can use this information to better communicate to audiences.

This study placed utilized the uses and gratifications theory because of its application to new media and to place emphasis on the consumer's role in agricultural communication. Though the media plays an important part in the composition of the uses and gratifications theory, the consumer plays an even more significant role: it regards the media as less powerful than the consumer of the media (Perry, 2004).

The uses and gratifications theory along with Chen's (2011) findings confirmed that social media users' behaviors are goal-oriented and focused with involved social media users as the basis. This theory was appropriate to social media research and will help future researchers better understand the theory and its application to social media. The uses and gratifications theory has been applied to modern communications technologies as a way to study intentions and communication behaviors of internet users (Johnson & Yang, 2009).

This study supported the findings of Chen (2011) "that people who actively seek out Twitter are doing so out of a basic human need to connect with others that they can then gratify by using this computer medium." (p. 760)

Twitter is a viable and credible medium that "agvocates" use to get the message of agriculture to the public. Though many of the social media users who are receiving "agvocacy" information already have an agricultural knowledge and/or background, agriculturalists should continue using Twitter to share ideas and information.

This study confirms Johnson and Yang's (2009) findings that Twitter has deviated from its original purpose as a social tool to keep up with friends to now being an information source.

84

This study also verified the findings of Chen (2011) by stressing that involved users choosing media is still possible despite the many more media options than in the past.

Recommendations for Practice

The following recommendations were developed based on the conclusions:

- 1. Since the majority of "agvocates" are Caucasian, they should try to reach people of different ethnic backgrounds when disseminating agricultural information.
- 2. "Agvocates" should spend time combating the voices of those they consider to be agricultural threats, especially the Humane Society of the United States.
- "Agvocate" to more people who are not located in the top agriculture producing states. According to the USDA, the top 10 agricultural producing states are: California, Iowa, Texas, Nebraska, Illinois, Minnesota, Kansas, North Carolina, Indiana, and Missouri (2010). Seven of these states were in the top ten responding states.
- 4. When "agvocating", engage people who have never worked/lived on a farm.
- More non-professional communicators should be involved in "agvocacy" via social media.
- Since most "agvocates" seek out like-minded individuals, they should attempt to reach out and actively search for users that do not share the same mindset about agricultural issues.

Recommendations for Research

- Further research should be conducted to determine social media usage at work (obligatory) versus social media usage on personal time (voluntary).
- 2. Further research should be conducted to determine what actions are being taken by anti-agricultural organizations to harm the agricultural sector and what should be done to combat those actions.
- 3. Further research should be conducted to determine if respondents are participating in proactive "agvocacy" or reactive "agvocacy". For example, are people "agvocating" because of negative agricultural press or because they want to spread the truth about agriculture before others have a chance to voice an opposing opinion?
- 4. Further research should be done to determine which "agvocates" who utilize social media are the most trusted sources of agricultural information.
- Further research should be done to determine what will cause "agvocates" to share more information than they take in.
- 6. Further research should be done to determine why "agvocates" use Twitter over other social media services.
- Further research should be done to determine how influential social media are in shaping consumers' perceptions of agriculture.
- Further research should be done to determine what draws "agvocates" to the @AgChat account.

REFERENCES

- AgChat Foundation. (2011). Agvocates. Retrieved from http://agchat.org/agvocates
- AgChat Foundation. (2011a). FAQ on the Twitter convos #AgChat & #FoodChat. Retrieved from http://agchat.org/about/twitter-agchat-foodchat
- Allen, K. (1993). A view of agriculture's future through a wide-angle lens. *Choices: the magazine of food, farm and resource*, 8(2), 34-37.
- Anderson-Wilk, M. (2009). Changing the engines of change: Natural resource conservation in the era of social media. *Journal of Soil and Water Conservation*, 64(4). doi:10.2489/jswc.64.4.129A
- Barbassa, J. (2010). Farmers defend way of life with Facebook, Twitter. *ABC News*, Retrieved from http://abcnews.go.com/Business/wireStory?id=11070012
- Boone, K., Meisenbach, T., & Tucker, M. (2000). Agricultural communication: Changes and challenges. Iowa State University Press: Ames, Iowa.
- Boyd, D. M., & Ellison, N. B. (2007). Social network sites: Definition, history, and scholarship. *Journal of Computer-Mediated Communication*, 13(1), article 11. Retrieved from http://jcmc.indiana.edu/vol13/issue1/boyd.ellison.html

- Briers, G. E., Linder, J. R., & Murphy, T. H. (2001, December). *The Handling of nonresponse in agricultural education*. Paper presented at the 28th Annual National Agricultural Education Research Conference, New Orleans, LA.
 Retrieved from aged.caf.wvu.edu/Research/NAERC-2001/lindner1.pdf
- Brown, J.S., and R.P. Adler. (2008). Minds on fire: Open education, the long tail, and learning 2.0. *Educause Review*, January/February 2008:17-32.
- Carpio, C. E., Wohlegenant, M. K. & Boonsaeng, T. (2008). The demand for agrotourism in the United States. *Journal of Agricultural and Resource Economics*, 2(23), 254-269.
- Carrier, R. (2004). History of mass communication. In Baldwin, J. R., Perry, S.D., & Moffitt, M. A., *Communication theories for everyday life* (pp. 189-198). Illinois State University: Pearson Education, Inc.
- Cartmell II, D. D. (2001). Arkansas daily newspaper editors attitudes toward agriculture and the gatekeeping criteria used when publishing agricultural news.
 (Unpublished doctoral dissertation). University of Missouri Columbia.
- Chen, G. M. (2011). Tweet this: A uses and gratifications perspective on how active Twitter use gratifies a need to connect with others. *Computers in Human Behavior*, 27, 755-762.
- Creswell, J. W. (2005). *Educational research: Planning, conducting, and evaluating quantitative and qualitative research* (2nd ed.). Upper Saddle River, NJ: Pearson Prentice Hall.
- Consumer. (2011). *In Merriam-Webster's online dictionary*. Retrieved from http://www.merriam-webster.com/dictionary/consumer

- Dillman, D.A. (2000). Mail and Internet surveys: The tailored design method.(2nd ed.). New York: John Wiles & Sons, Inc.
- Disseminate. (2011). *In Merriam-Webster's online dictionary*. Retrieved from http://www.merriam-webster.com/dictionary/disseminate
- Drummond, R. (2011). *The Pioneer Woman*. Retrieved from http://thepioneerwoman.com
- Facebook. (2011). Statistics. Retrieved from

http://www.facebook.com/press/info.php?statistics

- Food and Agriculture Organization. (2006). Information and Communication for Natural Resource Management in Agriculture: A Training Sourcebook. Rome: Food and Agriculture Organization, United Nations.
- Festa, P. (2003). Investors snub Friendster in patent grab. CNET News. Retrieved from http://news.com.com/2100-1032 3-5106136.html
- Elliot, J. (n.d.). Food and agricultural awareness of Arizona public school teachers. Retrieved from http://pubs.aged.tamu.edu/conferences/WRAERC1999/pdf/wr-1999-207.pdf
- Elliot, J. & Frick, M. (1995). Food and Agricultural Awareness of Land Grant University Education Faculty. Proceedings of the 22nd Annual National Agricultural Education Research Meeting, Denver, CO.
- Hest, D. (2010) Tweeting for agriculture. *Farm Industry News*. Retrieved from http://farmindustrynews.com/shopoffice/tweeting-agriculture

History of agricultural communications. (n.d.). Texas Tech University, Lubbock.

Retrieved from

http://www.depts.ttu.edu/aged/catt/files/History%20of%20Agricultural%20Com munications.pdf

- Holt, J. A. (2007) Consumers' perceptions about agriculture before and after watching the film Food, Inc. (Unpublished master's thesis). Oklahoma State University, Stillwater.
- Johnson, R. J. and Yang, S. (2009). Uses and gratifications of Twitter: an examination of user motives and satisfaction of Twitter use. Paper presented at the Communication Technology Division of the annual convention of the Association for Education in Journalism and Mass Communication in Boston, MA, in August 2009.
- Joppe, M. (2000). Reliability. *The Research Process*. Retrieved from http://www.htm.uoguelph.ca/pagefiles/MJResearch/ResearchProcess/Reliability.h tm
- Joppe, M. (2000a). Validity. *The Research Process*. Retrieved from http://www.htm.uoguelph.ca/pagefiles/MJResearch/ResearchProcess/Validity.htm
- Karstens, S.A. (2010). Twitter, other social media give Nebraska farmers
 tools to be ag advocates. *IANR News Service, University of Nebraska-Lincoln*.
 Retrieved from http://ianrnews.unl.edu/static/1001280.shtml

Ko, H. (2000). Internet uses and gratifications: Understanding motivations for using the Internet. Paper presented at the 83rd Annual Meeting of the Association for Education in Journalism and Mass Communication in Phoenix, AZ, in August 2000.

- Knutson, J. (2011). Ag turns to social media to make its case. *AGWEEK*. Retrieved from http://www.agweek.com/event/article/id/17797/
- Krejcie, R. V. & Morgan, D. W. (1970). Determining sample size for research activities. *Educational and Psychological Measurement*, 30, 607-610.

LinkedIn. (2011). Retrieved from http://www.linkedin.com

- McCombs, M. (1997). Building consensus: The news media's agenda-setting roles. *Political Communication*, 14, 433-443.
- McCombs, M., Shaw, D.L., & Weaver, D. (1997). Communication and democracy: Exploring the intellectual frontiers in agenda-setting theory. Manwah, NJ: Erlbaum.
- McQuail, D. (1983). Mass communication theory: An introduction. London: Sage.
- Medium. (2011). In Merriam-Webster's online dictionary. Retrieved from http://www.merriam-webster.com/dictionary/medium
- Nellis, K. B. (2004). Technology and social change: the interactive media environment.
 In Baldwin, J. R., Perry, S.D., & Moffitt, M. A., *Communication theories for everyday life* (pp. 246-253). Illinois State University: Pearson Education, Inc.
- Pawlick, T. F. (1996). The invisible farm: The worldwide decline of farm news and agricultural journalism training. (Unpublished master's thesis). Carleton University, Ottawa, Canada.
- Philadelphia Society for Promoting Agriculture. (n.d.). Retrieved from http://www.pspaonline.com/
- Perry, S. D. (2004). Media: a tool to meet our needs. In Baldwin, J. R., Perry, S.D., &

Moffitt, M. A., *Communication theories for everyday life* (p. 217). Illinois State University: Pearson Education, Inc.

Princeton University. (2011). WordNet. Retrieved from http://wordnetweb.princeton.edu

- Purcell, K., Rainie, L, Mitchell, A., Rosenstirl, T., & Olmstead, K. (2010). Understanding the participatory news consumer. *Pew Internet & American Life Project*. http://infousa.state.gov/media/internet/docs/participatory-news-consumer.pdf
- Robertson, J. T. (2003). *Media dependency during a potential agricultural terrorist attack on the U.S. food and fiber system*. (Unpublished doctoral dissertation). Texas Tech University, Lubbock.
- Rowse, D. (2006). What is a blog? *ProBlogger*. Retrieved from http://www.problogger.net/archives/2006/02/14/what-is-a-blog-2
- Saunders, C. W. (2002). *World wide coverage of agricultural issues: A content analysis*. (Unpublished master's thesis). Texas Tech University, Lubbock.

Stringer, S. & Thomson, J. (1999). Defining agricultural issues: daily newspaper editors perspectives. Paper presented at Agricultural Communicators in Education/National Extension Technology Conference, Knoxville, TN, June 12-16, 1999 City, Utah.

- Terry, R., Jr., Dunsford, D.& Lacewell, T.B. (1996). Evaluation of information sources about agriculture: National news publications. Proceedings of the National Agricultural Education Research Meeting, 23, 215-266.
- *The New York Times*. (2011). Best Sellers. Retrieved from http://www.nytimes.com/best-sellers-books

Thorstensen, H. (2010). Dairy farmers use social media to reach consumers.

AgriNews. Retrieved from

http://www.agrinews.com/dairy/farmers/use/social/media/to/reach/consumers/stor y-2639.html

- Tucker, M., Whaley, S. R., & Cano, J. (2003). Agricultural education and agricultural communications: striking a proper balance in the academy. *Journal of Agricultural Education*, 44(1), 22-30. Retrieved from http://www.jaeonline.org/attachments/article/353/44-01-22.pdf
- Twitter (2011). Twitter basics. Retrieved from http://support.twitter.com/groups/31twitter-basics#topic_104.
- Twitter (2011a). The Twitter Glossary. Retrieved from http://support.twitter.com/articles/166337-the-twitter-glossary
- Truffle Media Networks. (2011). About Truffle Media Networks. Retrieved from http://www.trufflemedia.com/home/aboutus
- United States Department of Agriculture Economic Research Service. (2010). *About ERS*. Retrieved from http://www.ers.usda.gov/AboutERS/FAQs.htm#10
- United States Department of Agriculture National Agricultural Statistics Service. (2007). 2007 Census of Agriculture. Retrieved from http://www.agcensus.usda.gov/Publications/2007/Online_Highlights/Fact_Sheets/

demographics.pdf

Wanta, W., Golan, G.& Lee, C. (2004). Agenda Setting and International News: Media Influence on Public Perceptions of Foreign Nations. *Journalism and Mass Communication Quarterly*, 81(2), 364-377.

Westwood-Money, K. (2005). News wire coverage of the E-coli outbreak in spinach: A

media framing analysis. (Unpublished master's thesis). Oklahoma State University, Stillwater.

What is RSS? (2010). ProBlogger. Retrieved from http://www.problogger.net/what-is-rss

- Whitaker, B. K. & Dyer, J. E. (2000). Identifying sources of bias in agricultural news reporting. *Journal of Agricultural Education*, *41*(4).
- Writing@CSU. (2011). Face validity. Colorado State University. Retrieved from http://writing.colostate.edu/guides/research/relval/com2b2.cfm
- Van Dalsem, S. (2011) An iPhone in a haystack: the uses and gratifications behind farmers using Twitter. (Unpublished master's thesis). University of Nebraska-Lincoln.
- Yadav, S. (2006). Facebook The Complete Biography. *Mashable*. Retrieved from http://mashable.com/2006/08/25/facebook-profile/

APPENDICIES

APPENDIX A

Institutional Review Board Approval Form

Oklahoma State University Institutional Review Board

Thursday, May 12, 2011

Exempt

IRB Application No

AG1128

The Expansion of Social Media in Agriculture: An Audience Profile of Proposal Title: Twitter's @AgChat, @FollowFarmer, and @TruffleMedia Followers

Reviewed and Processed as:

Date:

Status Recommended by Reviewer(s): Approved Protocol Expires: 5/11/2012

Principal Investigator(s); Meghan Cline 310 1/2 S. Duncan Stillwater, OK 74074

Dwayne Cartmell 448 Ag Stillwater, OK 74078

The IRB application referenced above has been approved. It is the judgment of the reviewers that the rights and welfare of individuals who may be asked to participate in this study will be respected, and that the research will be conducted in a manner consistent with the IRB requirements as outlined in section 45 CFR 46.

The final versions of any printed recruitment, consent and assent documents bearing the IRB approval stamp are attached to this letter. These are the versions that must be used during the study.

As Principal Investigator, it is your responsibility to do the following:

- Conduct this study exactly as it has been approved. Any modifications to the research protocol must be submitted with the appropriate signatures for IRB approval.
 Submit a request for continuation if the study extends beyond the approval period of one calendar
- Year. This continuation must receive IRB review and approval before the research can continue.
 Report any adverse events to the IRB Chair promptly. Adverse events are those which are unanticipated and impact the subjects during the course of this research; and
- 4. Notify the IRB office in writing when your research project is complete.

Please note that approved protocols are subject to monitoring by the IRB and that the IRB office has the authority to inspect research records associated with this protocol at any time. If you have questions about the IRB procedures or need any assistance from the Board, please contact Beth McTernan in 219 Cordell North (phone: 405-744-5700, beth.mcternan@okstate.edu).

Sincerely,

4. Kennian

Shelia Kennison, Chair Institutional Review Board

APPENDIX B

Panel of Experts

Cindy Blackwell, Ph.D.

444 Agricultural Hall

Oklahoma State University

John Blue

Truffle Media Networks, LLC

AgChat Advisory Board Member

Dwayne Cartmell, Ph.D.

436 Agricultural Hall

Oklahoma State University

Darin Grimm

Treasurer of AgChat Foundation

Farmer

Mike Haley

Vice President of AgChat Foundation

Farmer

Michele Payn-Knoper

@AgChat Founder, AgChat Advisory Board Member

Professional Speaker and Farmer

Jeff Sallee, Ph.D.

205 4-H Youth Development Building

Oklahoma State University

Nate J. Taylor

Precision Technology

AgChat Advisory Board Member

APPENDIX C

Script

Dear Twitter User,

Your help is needed in determining the use of social media in agriculture. As a recipient and/or distributer of "agvocacy" information, your opinion is highly valued.

The primary purpose of this research is to identify and understand the users and audiences of "agvocacy" through social media outlets. Your confidential responses will provide @AgChat, @FollowFarmer and @TruffleMedia with information that will help identify some information about their followers.

This survey will take approximately 20 minutes to complete. Please answer questions truthfully. If you are not able to access this survey, please email me at meghan.cline@okstate.edu.

Your response is voluntary and anonymous. Responses will be stored in a password-protected account and at no time will your responses be connected with you in any way. You may choose to stop filling out the survey at any time.

Please do not complete this survey unless you are over 18 years of age. There is <u>no</u> explicit material or language in this survey. By clicking the box below, you are giving your consent to participate in the study. The risks associated with this study are not greater than those generally encountered in daily life.

This survey is only available for a short time. Your immediate response is very much appreciated. Thank you for taking the time to complete this survey. If you have any questions about the study, please feel free to contact me at meghan.cline@okstate.edu or contact my adviser, Dr. Dwayne Cartmell, at dwayne.cartmell@okstate.edu. If you have questions about your rights as a research volunteer, you may contact Dr. Shelia Kennison, IRB Chair, 219 Cordell North, Stillwater, OK 74078, 405-744-3377 or irb@okstate.edu.

Sincerely,

Meghan Cline Graduate Student Oklahoma State University meghan.cline@okstate.edu

Okla. State Univ. IRB Expires 51 IRB# Ad-11

APPENDIX D

Direct Message

Please complete ag social media survey for OK State grad student @CityGirl4Ag <u>http://tinyurl.com/3mo5bfa</u>. Thank you!



APPENDIX E

Survey Instrument



Dear Twitter User,

Your help is needed in determining the use of social media in agriculture. As a recipient and/or distributer of "agvocacy" information, your opinion is highly valued.

The primary purpose of this research is to identify and understand the users and audiences of "agvocacy" through social media outlets. Your confidential responses will provide @AgChat, @ FollowFarmer and @TruffleMedia with information that will help identify some information about their followers.

This survey will take approximately 20 minutes to complete. Please answer questions truthfully. If you are not able to access this survey, please email me at meghan.cline@okstate.edu.

Your response is voluntary and anonymous. Responses will be stored in a password-protected account and at no time will your responses be connected with you in any way. You may choose to stop filling out the survey at any time.

Please do not complete this survey unless you are over 18 years of age. There is <u>no</u> explicit material or language in this survey. By clicking the box below, you are giving your consent to participate in the study. The risks associated with this study are not greater than those generally encountered in daily life.

This survey is only available for a short time. Your immediate response is very much appreciated. Thank you for taking the time to complete this survey. If you have any questions about the study, please feel free to contact me at meghan.cline@okstate.edu or contact my adviser, Dr. Dwayne Cartmell, at dwayne.cartmell@okstate.edu. If you have questions about your rights as a research volunteer, you may contact Dr. Shelia Kennison, IRB Chair, 219 Cordell North, Stillwater, OK 74078, 405-744-3377 or irb@okstate.edu.

Sincerely,

Meghan Cline Graduate Student Oklahoma State University meghan.cline@okstate.edu

O I am at least 18 years of age. Take me to the survey.



DEPARTMENT OF AGRICULTURAL EDUCATION, COMMUNICATIONS & LEADERSHIP

What year were you born?

What state do you live in?

What is your gender?

- Female
- Male

Which of the following would you place yourself?

- African-American
- Asian or Pacific Islander
- American Indian or Alaskan Native
- Caucasian
- Hispanic

What is the highest level or education you have completed?

- Did not complete high school
- High school or equivalent (GED)
- Vocational or technical school
- Associate degree
- Bachelor degree
- Some graduate work (no degree)
- Master degree
- Doctorate, law or medical degree

What is your total household income?

- Less than \$10,000
- \$10,000 \$19,999
- \$20,000 \$29,999
- \$30,000 \$39,999
- \$40,000 \$49,999
- \$50,000 \$59,999
- \$60,000 \$69,999
- \$70,000 \$79,999
- \$80,000 \$89,999
- \$80,000 \$89,999
 \$90,000 \$99,999
- \$90,000 \$99,999
- \$100,000 \$149,999
- More than \$150,000
- I prefer not to answer.



DEPARTMENT OF AGRICULTURAL EDUCATION, COMMUNICATIONS & LEADERSHIP

Where do you live?

- In town residence no garden or livestock animals
- In town residence with garden and/or livestock animals
- Rural residence no crops or livestock animals
- Rural residence with garden and/or livestock animals, but not for farming
- Rural residence on a working farm

Which best describes your eating habits?

- Omnivore (eat meat, dairy, and plant products)
- Vegetarian (eat no meat products)
- Pescetarian (vegetarian, except eat fish)
- Lacto Ovo (eat dairy and eggs, but no meat products)
- Vegan (no meat or animal products)

Please check all that apply to you.

- I work(ed) on a farm.
- I live(d) on a farm.
- I own(ed) a farm.
- I have participated in 4-H.
- I have participated in FFA.
- I own(ed) an agricultural business
- I work(ed) for an agricultural business.
- I work(ed) in extension.
- I was enrolled in a high school agriculture course.
- I am/was enrolled in a college agriculture course.
- Other (please specify)
- Not applicable.

How would you rate your level of knowledge about the agriculture industry?

- Low knowledge level
- Somewhat low knowledge level
- Average knowledge level
- Somewhat high knowledge level
- High knowledge level

What is your occupation?

Do you work for an agricultural business? Select all that apply.

- I work(ed) for an agricultural communications firm.
- I work(ed) on a dairy.
- I work(ed) on a livestock operation.
- I work(ed) on an organic farm.
- I work(ed) for an agribusiness.
- I work(ed) on a corporate farm.
- I work(ed) on a farm with crops.
- Other (please specify)
- I do not work for an agricultural business.



Does your job require you to utilize social media?

• Yes

• No

Who or what organization do you consider to be the biggest threat to agriculture?

Who or what organization do you consider to be the biggest threat to agvocacy (agricultural advocacy)?

How do you access social media? Check all that apply.

- From a home computer
- From a work computer
- From my personal cell phone
- From my work cell phone

How much time do you spend on the Internet everyday?

- I don't access the Internet everyday.
- Less than one hour
- 1-2 hours
- 2-3 hours
- 3-4 hours
- 4-5 hours
- Over five hours

How many followers do you have on Twitter?

- 0-99
- 100-199
- 200-299
- 300-399
- 400-499
- 500-599
- 600-699
- 700-799
- 800-899
- 900-999
- over 1,000

How many users do you follow on Twitter?

- 0-99
- 100-199
- 200-299
- 300-399
- 400-499
- 500-599
- 600-699
- 700-799
- 800-899
- 900-999
- over 1,000



What percentage of Twitter users you follow disseminate agricultural news?

- 0-25 percent
- 26-50 percent
- 51-75 percent
- 76-100 percent

How long have you used Twitter?

- Less than six months
- Six months one year
- One year two years
- Two years three years
- Three four years
- More than four years

How do you determine how to follow? Select all that apply.

- Avatar image
- Supplied website address
- Number of followers
- Identity of followers
- Number of accounts followed
- Identity of accounts followed
- Frequency of updates
- Usefulness of updates
- If someone follows me, I follow them.
- I look on others' followers list.
- I search for friends I interact with on other social media sites.

How many hours per week do you spend on social media sites for agricultural purposes?

- 0-2 hours
- 2-4 hours
- 4-6 hours
- 6-8 hours
- 8-10 hours
- More than 10 hours

Is there a certain agricultural hash tag you typically search for? Select all that apply.

- #agchat
- #beef
- #dairy
- #ag
- #farm
- Other:

Do you trust info received from any individual you follow just as much as info tweeted from professional organizations?

• Yes

- No
- Sometimes



Have you ever selectively reduced your list of followers on Twitter?

- Yes
- No

Which of the following best describes your behavior when logged into Twitter?

- I post tweets more than I read others' tweets.
- I read others' tweets more than I post tweets.
- I post and read about the same number of tweets.

What is the biggest disadvantage of using Twitter to gather agricultural information?

What is your preferred social media site for gathering or disseminating agricultural information?

Rate how you feel about the following statement. "Twitter is the most efficient way to gather the agricultural news I need."

- Strongly Disagree
- Disagree
- Neither Agree nor Disagree
- Agree
- Strongly Agree

How often do you check Twitter for agricultural updates from users you follow?

- Never
- Multiple times a year
- Multiple times a month
- Multiple times a week
- Multiple times a day
- Multiple times an hour

How often do you post agricultural info on Twitter?

- Never
- Multiple times a year
- Multiple times a month
- Multiple times a week
- Multiple times a day
- Multiple times an hour



DEPARTMENT OF AGRICULTURAL EDUCATION, COMMUNICATIONS & LEADERSHIP

Why do you use Twitter? Select all that apply.

- Find out about news and events
- Seek advice/opinions
- Satisfy my curiosity
- Learn new things
- Seek out like-minded individuals and organizations
- Associate with individuals and organizations I admire
- Join/display my membership in a group
- Have a conversation
- Make new friends
- Connect to family and friends
- Fill time
- Other:

How often do you participate in AgChat sessions?

Never

- Once a Year or Less
- Several Times a Year
- Once a Month
- 2-3 Times a Month
- Once a Week

Besides Twitter, what social media sites do you utilize to find out about agricultural news? Select all that apply. • Facebook

- Blogs
- Agricultural news websites
- RSS feeds
- LinkedIn
- Other:

List the top/favorite five Twitter users you follow for agricultural news.

Do you follow the @AgChat Twitter account?

- Yes
- No

Which of the following accounts were you referred here by?

- @AgChat
- @FollowFarmer
- @TruffleMedia

>>

VITA

Meghan Maria Cline

Candidate for the

Degree of Master of Science

Thesis: THE EXPANSION OF SOCIAL MEDIA IN AGRICULTURE: A USER PROFILE OF TWITTER'S @AGCHAT, @FOLLOWFARMER AND @TRUFFLEMEDIA FOLLOWERS

Major Field: Agricultural Communications

Biographical:

Education:

Completed the requirements for the Master of Science in Agricultural Communications at Oklahoma State University, Stillwater, Oklahoma in July 2011.

Completed the requirements for the Bachelor of Science in Agricultural Communication at the University of Georgia, Athens, Georgia, in May 2009.

Experience:

Intern at BlackStock Vineyard & Winery, summer 2007. Intern at the Georgia Agriculture Education Curriculum Office, 2008-2009. Communications intern at the U.S. Grains Council, summer 2009. Marketing intern for Dairy MAX, spring 2011. Graduate Research Assistant at Oklahoma 4-H Operation: Military Kids, 2009-2011.

Professional Memberships:

Sigma Alpha Professional Agricultural Sorority, University of Georgia, member 2006-2009. Collegiate FFA, University of Georgia, 2008-2009. Agricultural Communicators of Tomorrow, University of Georgia, Vice President of Public Relations and Editor 2008-2009. University of Georgia Alumni Association, member 2009-2011. Collegiate 4-H, Oklahoma State University, member 2009. Agricultural Relations Council, member 2010-2011. Oklahoma State University Alumni Association, member 2011.

Name: Meghan Cline

Date of Degree: July, 2011

Institution: Oklahoma State University

Location: Stillwater, Oklahoma

Title of Study: THE EXPANSION OF SOCIAL MEDIA IN AGRICULTURE: A USER PROFILE OF TWITTER'S @AGCHAT, @FOLLOWFARMER AND @TRUFFLEMEDIA FOLLOWERS

Pages in Study: 112

Candidate for the Degree of Master of Science

Major Field: Agricultural Communications

Scope and Method of Study:

This study included registered Twitter users who follow @AgChat, @TruffleMedia and @FollowFarmer accounts. The sample (N = 7,275) was sent a direct message with a survey link and asked to complete the survey. An instrument was developed with Qualtrics survey software was used to collect data for this study. The online survey consisted of 38 questions. Data collection began on May 13, 2011, and concluded on June 9, 2011.

Findings and Conclusions:

This study indicated that the typical "agvocacy" user was Caucasian, collegeeducated, and was an omnivore. Respondents had an above average knowledge level of the agriculture industry. The Humane Society of the United States was determined to be the top agricultural threat. Respondents dedicated a large portion of their time to social media sites for agricultural purposes and were participatory in the "agvocacy" process via social media. Respondents prefer Twitter to gather and disseminate agricultural information. "Agvocates" view Twitter as not only a sharing place for agricultural news but also a sharing place for advice and opinions. "Agvocates" are mainly "preaching to the choir" by seeking out likeminded individuals and organizations on Twitter. The top three agriculturallyfocused Twitter accounts followed by "agvocates" all tweet about general topics of agriculture.