# Original Contribution



# Invasive Plants as Foci of Mosquito-Borne Pathogens: Red Cedar in the Southern Great Plains of the USA

Bruce H. Noden,<sup>1</sup> Noel M. Cote,<sup>1</sup> Michael H. Reiskind,<sup>2</sup> and Justin L. Talley<sup>1</sup>

<sup>1</sup>Department of Entomology and Plant Pathology, Oklahoma State University, 127 Noble Research Center, Stillwater, OK 74078 <sup>2</sup>Department of Entomology and Plant Pathology, North Carolina State University, 2310 Gardner Hall, Raleigh, NC 27696

**Abstract:** West Nile virus (WNV) is the most significant mosquito-borne disease affecting humans in the United States. Eastern redcedar (ERC) is a native encroaching plant in the southern Great Plains that greatly alters abiotic conditions and bird and mosquito populations. This study tested the hypotheses that mosquito communities and their likelihood of WNV infection differ between ERC and other habitats in the southern Great Plains of the United States. We found support for our first hypothesis, with significantly more *Culex tarsalis* and *Culex erraticus* in ERC than deciduous and grass habitats. Mosquito communities in Central Oklahoma were more diverse (21 species) than western Oklahoma (11 species) but this difference was not associated with vegetation. Our second hypothesis was also supported, with significantly more *Culex tarsalis* and *Culex* tarsalis the tarsalis the tarsalis the tarsalis that tarsalis the tarsalis tarsalis tarsalis tarsalis tarsalis tarsalis tarsalis tarsalis tarsalis ta

Keywords: Invasive plants, Culex pipiens, Culex tarsalis, Juniperus virginiana, Public health, West Nile virus

# INTRODUCTION AND PURPOSE

Vector-borne disease transmission revolves around the concept of 'nidality' (Pavlovsky 1966). In any given arthropod vector-host-pathogen system, the risk of pathogen transmission will vary depending on the diversity, abundance, and distribution of host and vector species

within a given landscape (i.e., the 'nidus of infection' (Reisen 2010)). One critical aspect to predict spatial risk of transmission is to understand how specific vector species utilize specific habitats in a given region (Reisen 2010). This allows us to pinpoint nidi of infection within a given habitat and provides a means to prevent or control transmission with minimal damage to the environment.

Habitats occupied by blood-sucking arthropods are in a constant state of flux as anthropogenic environmental changes alter the ecology and transmission of vector-borne diseases (Foley et al. 2005; Allen et al. 2017). The expansion of native and non-native woody plant species in grasslands

Supplementary Information: The online version contains supplementary material available at https://doi.org/10.1007/s10393-021-01562-8.

Published online: October 5, 2021

Correspondence to: Bruce H. Noden, e-mail: bruce.noden@okstate.edu

and shrublands (i.e., woody plant encroachment; WPE) is a major type of anthropogenic land-use change (Engle et al. 2008; Eldridge et al. 2011; Nackley et al. 2017). WPE is driven by changes in land management (e.g., lack of prescribed fire, grazing regimes, abandonment), landscape fragmentation, and climate change (Eldridge et al. 2011; Nackley et al. 2017; Venter et al. 2018). WPE changes abiotic conditions (e.g., temperature, moisture), biodiversity and species composition of arthropods and wildlife and large-scale vegetation cover (Ratajczak et al. 2012; Archer et al. 2017; Acharya et al. 2018).

One understudied consequence of WPE is its potential underlying role in influencing the nidi of transmission for vector-borne diseases. For example, in the southern Great Plains (Oklahoma, Kansas & Texas), the main encroaching plant is eastern redcedar (Juniperus virginiana; ERC) (Twidwell et al. 2018; Zou et al. 2018). Expanding at rates of 40 km<sup>2</sup> per year (Wang et al. 2018), eastern redcedar is increasing throughout the Great Plains region (Zou et al. 2018). Growing in height at a steady rate of 0.5 m/year (Engle and Kulbeth 1992), invading trees form dense woodland areas (Engle et al. 2008; Wang et al. 2018). As ERC encroachment substantially changes abiotic conditions (e.g., temperature, humidity, wind speeds) and water cycling (Caterina et al. 2014; Acharya et al. 2018), it affects the abundance, diversity, and species composition of regional plants, arthropods, and wildlife (mammals and birds) (Horncastle et al. 2005; Frost and Powell 2011; O'Brien and Reiskind 2013). Significantly influencing mosquito assemblages and providing nutritive inputs for larval mosquitoes (Reiskind and Zarrabi 2011; O'Brien and Reiskind 2013), ERC also affects the distribution of two important tick species (Noden and Dubie 2017) as well as horseflies (Sherrill 2019). While other invasive plants, mainly within tree habitat contexts, have been shown to influence vector and host distribution in the USA (Allan et al. 2010; Reiskind et al. 2010; Williams and Ward 2010; Gardner et al. 2017; Adalsteinsson et al. 2018), no mosquito-focused study has associated changes in vector distribution with levels of WPE by an invasive plant species throughout a region.

West Nile virus (WNV) is the most significant mosquito-borne disease affecting humans in the U.S.A (Curren et al. 2018; Rosenberg et al. 2018) with the Great Plains having the highest cumulative incidence of WNV human cases and neuroinvasive disease (Reimann et al. 2008; Petersen et al. 2013). However, it remains one of the leaststudied regions with regard to the ecology of WNV vectors and hosts and their associations with landscape factors (Bolling et al. 2009; Kent et al. 2009; Lindsey et al. 2008; Paull et al. 2017; Bradt et al. 2019). The confluence of components in Oklahoma provides an opportunity to focus on the nidality of WNV as it relates to ERC. First, WNV is endemic with occasional outbreaks (Johnson et al. 2015). Second, ERC is expanding in the state at rates  $5-7 \times$  greater than other areas of the United States (Zou et al. 2018; Wang et al. 2018). Third, *Culex tarsalis* is associated with ERC in central Oklahoma (O'Brien and Reiskind 2013). While these individual components exist, there is a significant gap in understanding how land cover (ERC, in particular) influences mosquito vectors of WNV in the southern Plains and, specifically, how this predominant form of WPE contributes to the occurrence of a nidus of WNV infection.

In this study, we tested three hypotheses involving relationships between adult mosquito species diversity and their habitat preferences across urban and rural habitats in central and western Oklahoma, using a series of field comparisons at a landscape scale. First, we tested whether ERC alters mosquito assemblages, favoring known vectors of WNV, across different landscapes in the southern Great Plains. Second, we tested whether ERC creates nidi of transmission, seen in higher likelihood of WNV infection in mosquitoes from ERC compared to other habitats. Third, we tested whether mosquito assemblages, again favoring WNV vectors, differ in the southern Great Plains with proximity/density of human habitation, making the connection between vector and host necessary for the natural nidality of WNV.

## **M**ETHODS

## Study Design

We conducted this study in two Eastern redcedar expansion areas: north central Oklahoma and western Oklahoma (Fig. 1). ERC expansion areas were defined using published data (Wang et al. 2018). We chose sites using Google Maps (Google, Mountain View, CA) then contacted site landowners who provided verbal consent for mosquito trap placement.

## **Mosquito Trapping**

In each expansion area, eight sites were chosen as a replication unit: four urban and four rural (Fig. 1). Because of geographical distances and logistics, central Oklahoma was

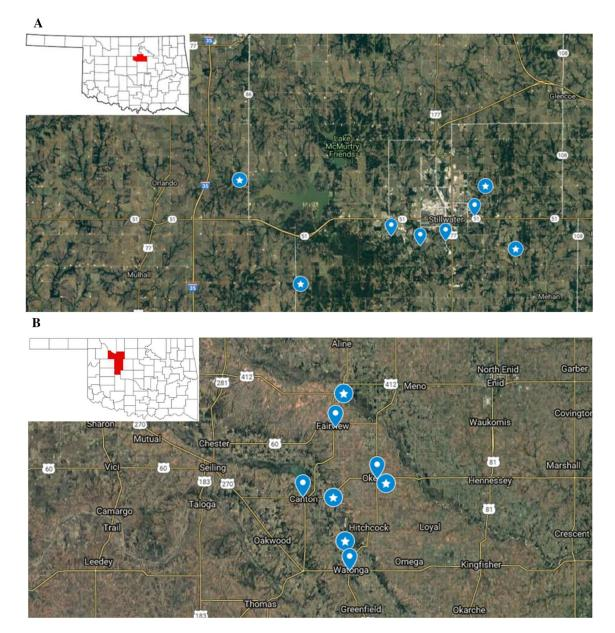


Figure 1. Trapping locations for mosquitoes in different canopy types in central (a) and western (b) Oklahoma. Stars = rural sites, Dots = urban sites.

surveyed in 2017 and western Oklahoma was surveyed in 2018. Each site contained four different habitat types: open canopy ERC (single tree or only touching another eastern redcedar on one side), closed canopy ERC (eastern redcedar trees), deciduous trees (hard wood trees such as oak, ash, or elm), and open grass (an area of grass at least 50 m from any tree). In total, we had a total of 64 trapping locations (8 sites  $\times$  4 traps per site  $\times$  2 expansion areas/years). All traps were more than 100 m away from the other to maintain independence of trapping site. In anticipation of

expansion in Western Oklahoma, monthly trapping in 2017 occurred at a rural site in Major county involving 8 traps (2 traps per canopy type—separated > 100 m).

We used CDC Mini Light Traps (Bioquip, Rancho Dominguez, CA) with lights removed together with  $CO_2$  released from dry ice in modified insulated coolers were hung 1.5 m off the ground at all sites (O'Brien and Re-iskind 2013). Traps were hung mid-afternoon and picked up between 8 and 9am the next morning. We collected adult female mosquitoes by trap type and location and stored them at  $-20^{\circ}$ C until we identified them to species

using Darsie and Ward (2005) and stored separately in 7dram vials at  $-20^{\circ}$ C by species, collection date, trapping location, and canopy site. As all sites are located in a hybrid zone, all references to *Culex pipiens* L. denote the *Culex pipiens/quinquefasciatus* complex as we were not able to distinguish these two species.

#### **Pathogen Testing**

West Nile virus testing was conducted by the Army Public Health Command-Atlantic (APHC) (Bethesda, Maryland) using Culex pipiens complex and Culex tarsalis mosquitoes separated into pools of 10 or less by location, collection date and canopy type and then shipped overnight. Pools of 2017 mosquitoes were sent on freezer packs, but not 2018 pools, because it does not affect virus detection (Turell et al. 2002). Samples were tested using qRT-PCR with 3'NC primers/TaqMan probe; any sample with a Ct value greater than 0 was tested in triplicate using qRT-PCR and primers and TaqMan probe. Samples positive with screening assay (Lanciotti et al. 2000) and confirmation assay (at least 2 out of 3 replicates) were given WNV Status of 'DETECTED'. Culex pipiens complex and Culex tarsalis were the only species tested because of cost considerations as well as being the main WNV vectors in Oklahoma (Noden et al. 2015).

#### Statistical Analysis

As this study was focused on testing a spatial hypothesis involving mosquito communities in specific habitats and not phenology, we combined total catches per mosquito species for each habitat in each location across ten (2017) and eight (2018) sampling periods. We used SAS JMP pro 15 (SAS) to analyze these data. Over the 10 sampling periods in 2017 (June 15 to October 26), there were no trap failures (n = 320 trap nights (40 nights × 2 sites/night × 4 traps/site). Sampling ended early with only 8 sampling periods (no trap failures) in 2018 (June 23 to October 4) due to catastrophic regional flooding (n = 256 trap nights (16 nights × 4 sites/night × 4 traps/site). Assessment of temporal differences in the two regions included one-way ANOVA by region.

One-way ANOVA was used to test for differences across canopy type using two measures of mosquito diversity to ensure a more comprehensive analysis: (1) The Shannon-Weiner index, a measure of species diversity in a particular community that incorporates measures of abundance (numbers) and evenness (uniqueness); and (2) Shannon evenness, a measure of how similar species numbers is in a given habitat with 0 being complete dominance by one species and 1 being complete evenness of species (Martins et al. 2018; Spence Beaulieu et al. 2019).

To analyze mosquito abundance-related hypotheses, raw mosquito species count was divided by number of trap nights to control for differences in sampling efforts and a square root transformation was performed to normalize the data. To ensure adequate numbers throughout the trapping period, we only ran statistics on mean trap night abundances of each species with greater than 200 specimens. Statistical comparisons were conducted using two-way ANOVA by the four canopy types and urban/rural trap sites by region. Kruskal-Wallis rank sums test was used because of the non-normal nature of the data and Dunn's test to compare species abundance by habitat type. Sites were considered 'rural' if they were at least three miles outside of a small town ('urban cluster') while 'urban' sites were within the perimeter of the town. This analysis was followed up with generalized linear mixed models (GLMMs) (SPSS 26.0) to test the hypothesis that the abundance of each mosquito species differs across habitat type. Canopy type and urban/rural setting were input as fixed effects with the random effect by clusters of sites where collections occurred. Mosquito abundance of species greater than 200 collected was regressed against habitat type using negative binomial errors and log link functions with canopy as the fixed function using a Satterthwaite approximation for small datasets and a robust estimation to handle violations of model assumptions.

WNV mosquito infection rates were calculated on pooled mosquitoes as minimum infection rates (MIR) per 1000 females using PooledInfRate, a CDC-provided Microsoft Excel add-in (Biggerstaff 2006). Mosquito infection data were parsed by ERC expansion area/year. MIR was used instead of MLE (maximum likelihood estimate) because of small, uneven pool numbers (Fryxell et al. 2014). We performed two nonparametric tests to compare WNV MIR across habitat type in SAS JMP Pro (15.0). Kruskal-Wallis test was chosen for the non-normal nature of the data and Dunn's test was used to identify which habitat pairs differed for WNV MIR. We further evaluated differences between habitat types and presence of WNV-infected pools (by accounting for differences in mosquito pool sizes) using a likelihood test that compared the probability of WNV-infected mosquito in differing habitat types (Spence Beaulieu and Reiskind 2020).

# RESULTS

# Mosquito Diversity and Abundance

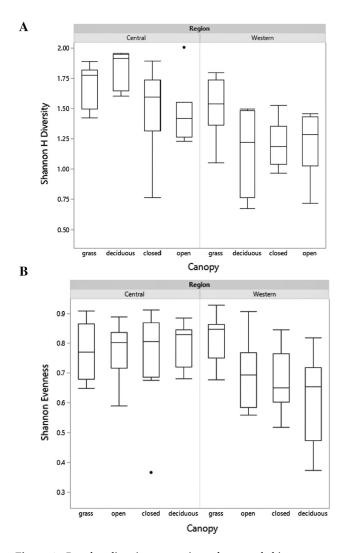
A total of 5, 273 adult female mosquitoes were collected from central (2,864) and western (2,409) Oklahoma (Table 1). Of the 23 species collected, eight comprised 96.3% of the total collected: *Culex tarsalis* (25.2%), *Culex erraticus* (16.8%), *Psorophora columbiae* (13.7%), *Aedes vexans* (12.0%), *Psorophora cyanescens* (12.0%), *Culex pipiens* complex (9.0%), *Anopheles quadrimaculatus* (3.9%), and *Aedes albopictus* (3.0%). The majority species varied by region/year of collection with 80% of those collected in the central region consisting of *Culex erraticus* (28.4%), *Aedes*  vexans (17.7%), Culex tarsalis (12.1%), Culex pipiens complex (11.3%), and Psorophora columbiae (9.4%) and 78% in the western region consisting of Culex tarsalis (40.8%), Psorophora columbiae (18.6%), and Psorophora cyanescens (18.6%). In the western expansion area where collections occurred in 2017, 302 mosquitoes (16 species) were collected of which Cx. tarsalis (63.9%) predominated followed by An. quadrimaculatus (9.9%), Ps. columbiae (6.9%) and Ae. vexans (4.6%).

The mosquito diversity in the central region (21 species) was higher than the western region (11 species). While no association existed between Shannon-Weiner diversity and habitat in the central region (F = 1.04, df = 3, P < 0.387), a significant association did exist in the western region (F = 3.26, df = 3, P < 0.036), with a higher diversity in grass than deciduous sites (Z = 2.425, P < 0.0459) (Fig. 2a). Additionally, there was a significant association between Shannon evenness and habitat in western Oklahoma

Table 1. Summary of Mosquitoes Collected in Rural and Urban Sites in Central and Western Oklahoma.

	Central			Western			
	Rural	Urban	Total	Rural	Urban	Total	Total
Ae. albopictus	57	16	73	48	35	83	156
Ae. epactius	4	0	4	0	0	0	4
Ae. sollicitans	10	11	21	0	0	0	21
Ae. trivittatus	51	26	77	4	1	5	82
Ae. vexans	165	342	507*	99	30	129	636
An. barberi	1	0	1	0	0	0	1
An. pseudopunctipennis	1	0	1	0	0	0	1
An. puncticpennis	2	2	4	0	0	0	4
An. quadrimaculatus	48	97	145	42	18	60	205
Cx. coronator	0	0	0	0	0	4	4
Cx. erraticus	259	556	815*	37	37	74	889
Cx. pipiens	169	155	324	67	86	153	477
Cx. salinarius	0	4	4	0	0	0	4
Cx. tarsalis	121	227	348	513	469	982*	1330
Cx. territans	6	32	38	0	0	0	38
Or. signifera	0	1	1	0	0	0	1
Ps. ciliata	5	22	27	14	6	20	47
Ps. columbiae	96	175	271	269	182	451*	722
Ps. cyanescens	132	55	187	360	88	448*	635
Ps. ferox	6	4	10	0	0	0	10
Ps. mathesoni	4	5	9	0	0	0	9
Ur. sapphirina	1	0	1	0	0	0	1
TOTAL			2868			2409	5277

\*Mean trap night abundance significantly differs between region P < 0.05.



**Figure 2.** Boxplot diversity comparisons between habitat-types. **a** Shannon-Weiner diversity and **b** Shannon evenness by habitat type. In each boxplot, the mean is represented as a black line with the upper and lower quartiles making the box and whiskers being within  $1.5 \times$  the interquartile range. Outliers are plotted as dots

(*F* = 3.73, df = 3, *P* < 0.023) (Fig. 2b) with a significantly higher mean evenness values for grass than deciduous habitats (*Z* = 2.746, *P* < 0.0362). Mosquito diversity did not differ between rural and urban sites in central (Shannon-Weiner: *F* = 0.785, df = 1, *P* < 0.3828; Evenness: *F* = 3.84, df = 1, *P* < 0.0595) or western (Shannon-Weiner: *F* = 0.0001, df = 1, *P* < 0.9910; Evenness: *F* = 2.83, df = 1, *P* < 0.1028) Oklahoma. There were also no relationships between diversity indices and canopy types between urban and rural areas in the two regions (data not shown).

Temporal variation in time but not region was apparent between *Culex tarsalis* populations in different habitats (Fig. 3). *Culex tarsalis* populations in all canopy types peaked between September 7 and 18 in central Oklahoma (F = 9.54, P < 0.0001), while peaking between August 18 and September 8 (F = 6.64, P < 0.0001) in western Oklahoma except in grass which peaked in July. *Culex tarsalis* were still collected in all habitats, considerably less in grass, in October in western Oklahoma.

#### Species-Habitat Spatial Relationships

Mean trap night abundance of Culex tarsalis significantly associated with habitat type (F = 5.54, df = 3, P < 0.0020) in the study as a whole but associations differed by region. In central Oklahoma ( $X^2 = 8.37$ , df = 3, P < 0.039), Culex tarsalis was more likely associated with closed ERC than deciduous (Z = 2.26, P < 0.0235) and grass (Z = 2.42, P < 0.0156) habitat. In western Oklahoma (F = 8.89, df = 3, P < 0.0003), Culex tarsalis was significantly more likely in closed ERC (Z = 3.45, P < 0.0017), open ERC (Z = 3.01, P < 0.0077) and deciduous (Z = 2.47, P < 0.0077)P < 0.0409) habitats compared with grass. Of the other species collected, Psorophora columbiae was associated with grass habitats in the central region (F = 4.21, df = 3, df = 3)P < 0.014) with significant differences between grass and closed ERC habitat (Z = 3.09, P < 0.012). Culex erraticus was associated with closed ERC habitat in the central region  $(X^2 = 8.17, df = 3, P < 0.0425)$  with significant differences with grass habitat (Z = 2.65, P < 0.048). The GLMMs of species segregation in relation to habitat type supported the data from the trap night abundance analyses. For both regions, Culex tarsalis more likely in ERC habitats compared with grass and deciduous (F = 8.342, df = 3, P < 0.0000), while Cx. erraticus was more likely in closed ERC than grass (F = 4.71, df = 3, P < 0.003) (Table 2).

Overall mean trap night abundance for *Cx. tarsalis* was also significantly associated with urban habitats (F = 3.74, df = 3, P < 0.0223) with significant association with closed ERC (Z = 2.89, P < 0.0038) compared with grass habitat (Supplemental Fig. 1). The significant relationships occurred in western Oklahoma ( $X^2 = 8.73$ , df = 3; P < 0.0389) where *Cx. tarsalis* in urban areas was more associated with closed ERC (Z = 2.17, P < 0.0294) and deciduous (Z = 2.17, P < 0.0294) habitat than grass. There was also a positive trend with open ERC compared with grass but it was not significant (Z = 1.89, P < 0.0591). Overall mean trap night abundance for *Cx. pipiens* was also significantly associated with urban habitats (F = 4.16, df = 3, P < 0.0147) with significant association with closed ERC compared with deciduous (Z = 2.66,

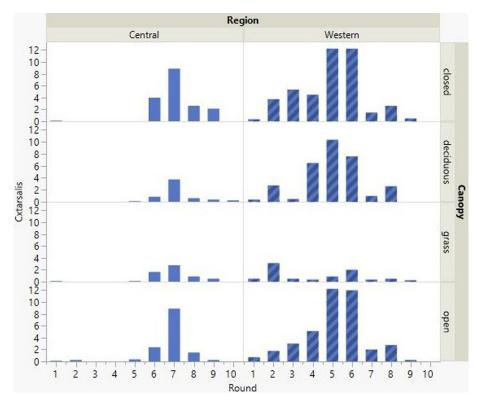


Figure 3. Mean Culex tarsalis abundance by canopy in central and western Oklahoma by collection round.

Model	Fixed effects	Coefficient	Std. Error	t	Sig	95% CI for coefficient			
						Lower	Upper		
Culex tarsalis	Intercept	1.061	0.3181	3.336	0.004	0.395	1.728		
	Canopy								
	Open ERC	-0.222	0.2817	-0.788	0.431	- 0.775	0.331		
	Grass	- 1.376	0.2938	- 4.683	0.000	- 1.953	- 0.799		
	Deciduous	- 0.639	0.2847	- 2.244	0.025	- 1.198	-0.08		
	Closed ERC <sup>a</sup>								
	Location								
	Urban	0.134	0.2044	0.653	0.514	- 0.268	0.535		
	Rural <sup>a</sup>								
	Neg. Binomial	5.279							
Culex erraticus	Intercept	1.399	0.3229	4.333	0.001	0.715	2.083		
	Canopy								
	Open ERC	- 0.469	0.4029	- 1.165	0.245	- 1.262	0.323		
	Grass	- 1.536	0.4145	- 3.705	0.000	- 2.351	- 0.72		
	Deciduous	- 0.696	0.4045	- 1.721	0.086	- 1.492	0.1		
	Closed ERC <sup>a</sup>								
	Neg. Binomial	6.167							

Table 2.	GLMM Results for Culex tarsalis and Culex erraticus by Canopy Habitat and Location of Collection.
----------	---

<sup>a</sup>Denotes the reference category.

P < 0.0473) habitat. The significant relationship occurred in central Oklahoma (F = 12.16, df = 3, P < 0.0006) where *Cx. pipiens* in urban areas was more associated with closed ERC compared with deciduous (Z = 3.02, P < 0.0151) habitat. Of the other species collected, *Ae. vexans* (F = 12.41, df = 3, P < 0.0014) and *An. quadrimaculatus* (F = 5.27, df = 3, P < 0.0289) were associated with rural habitat in western Oklahoma but there was no association with any particular habitat. *Aedes albopictus* was not associated with any particular habitat in central (F = 1.66, df = 1, P < 0.2068) or western (F = 0.245, df = 1, P < 0.6242).

#### Association of Habitat with Mosquito Infection

Eight of nine WNV-positive mosquito pools were collected in closed or open ERC habitat (Supp Fig. 2). The other WNV-positive pool was collected in a deciduous habitat in western Oklahoma. There was a higher probability of collecting WNV-infected *Culex* mosquitoes in ERC habitats (LRT test:  $X^2 = 8.510$ , P < 0.0366) but location of collection (urban or rural) was not significant (LRT test:  $X^2 = 0.130$ , P < 0.719). The highest MIR (10.8/1000 mosquitoes) in western Oklahoma was in open ERC with the second highest (7.3/1000 mosquitoes) in closed ERC due to the apparent proclivity of *Cx. tarsalis* for encroached areas (Table 3). All WNV-positive mosquito pools were collected between August 25 and September 25 in all four geographical areas sampled, matching the peak periods of abundance for *Cx. tarsalis*.

# DISCUSSION

We found that invasive ERC altered mosquito assemblages, particularly Cx. tarsalis, across the southern Great Plains region. In central Oklahoma, more Cx. tarsalis per trap night were collected in closed ERC compared with grass or deciduous habitat, while in western OK, Cx. tarsalis was more associated with all habitats compared with grass. This preference increased the likelihood of encountering WNVinfected Culex mosquitoes in ERC habitats. This preference was not dependent on whether the site was urban or rural or open or closed ERC. Finally, we found that Cx. tarsalis and Cx. pipiens were both associated with ERC habitats in urban areas across the region. This is the first evidence that links WPE with the most important mosquito-borne disease in the continental United States in the region most affected by neuroinvasive WNV (Rosenberg et al. 2018). These results have important ramifications for human risk of encountering a WNV-infected mosquito in the southern Great Plains, and being infected with WNV.

Mosquito species assemblages in the southern Great Plains clearly differed in diversity in the humid, wetter central cross-timbers habitats (21 species) compared with arid, drier western regions (11 species) (OCS 2016). Of importance to arbovirus transmission, more *Cx. pipiens* and *Cx. erraticus* were collected in central Oklahoma, while

**Table 3.** West Nile Virus Minimal Infection Rates (MIR) in Pooled Culex tarsalis and Culex pipiens Complex Collected in Different Canopy Types in Central and Western Oklahoma.

Canopy type	MIR	Lower Limit	Upper Limit	# pools tested	# positive pools	Total # mosq tested
Culex tarsalis						
Western Oklahoma						
Closed ERC	7.35	0	13.89	76	3	343
Open ERC	10.78	0.33	24.83	65	4	371
Deciduous	3.70	0	11.64	53	1	270
Grass	0	N/A	N/A	34	0	126
Culex pipiens comple	ex					
Central Oklahoma						
Closed ERC	6.85	0	20.23	35	1	146
Open ERC	0	N/A	N/A	31	0	109
Deciduous	0	N/A	N/A	23	0	54
Grass	0	N/A	N/A	19	0	28

Minimal Infection Rate (MIR) measures the level of mosquito infection (number of WNV-positive pools/ all mosquitoes tested × 1000).

significantly more Cx. tarsalis were collected with western Oklahoma. Mosquito distribution is highly resource driven, mainly impacted by availability of hosts for bloodmeals, flowering plants for nectar, and appropriate habitats for larval development (Reiskind et al. 2017). If there is a particular habitat preference by a specific species of mosquito, this is most likely due to many of necessary resources available around that habitat type. In the case of the preference of Culex mosquitoes for ERC, the habitats which contribute to a highly diverse mosquito community in central Oklahoma are contrasted with the open-spaced, arid-pastured, vegetation-limited habitat in western Oklahoma where larval breeding sites may be kilometers from a blood meal host or plant nectar site. The reduction in vector diversity may also contribute to an increase in WNV risk as 'hot-spots' may occur in specific sites dominated by one or two species (Lyimo and Ferguson 2009). The availability of an evergreen tree which transpires 24 L of water daily (Caterina et al. 2014) almost year-round, may provide a humid oasis in which mosquitoes can rest and sequester from wind (significant decrease of wind compared with other habitats (Cote, unpublished data)). Within this oasis, mosquitoes can obtain bloodmeals from birds which use the ERC for food, shelter, nesting, and roosting (Coppedge et al. 2001; Kilpatrick et al. 2006a, b; Thiemann et al. 2011) and nectar from surrounding wild flowers. Bird species known to prefer ERC in different parts of the year are known reservoir hosts for WNV, the northern cardinal (Cardinalis cardinalis) and the common robin (Turdus migratorius), (Coppedge et al. 2001; Godsey et al. 2005; Kilpatrick et al. 2006a; Dusek et al. 2009; Hamer et al. 2009). In the case of the current study, a lower diversity of mosquito community in ERC was linked with a higher likelihood of encountering WNV-infected Culex mosquitoes. The lower diversity of mosquito species in the ERC system may be enhancing the opportunities of Culex mosquitoes to find the resources necessary to thrive in an otherwise inhospitable environment. This is not always the case, however, as others have demonstrated that decreases in mosquito diversity can be directly associated with decreased pathogen prevalence in local mosquitoes and hosts (Spence Beaulieu and Reiskind 2020). Not enough WNVinfected mosquitoes were collected in the present study to identify relationships between diversity indices.

The importance of how ERC impacts the mosquito community is further demonstrated by the increased trap night abundance of *Culex* mosquitoes in urban areas compared with rural areas in central and western regions. More specifically, the significantly higher abundance of *Cx*. pipiens and Cx. tarsalis in urban areas of central and western Oklahoma, respectively, occurred in closed ERC. The lack of relationship between species diversity in urban and rural sites indicated that the effects of factors associated in larger cities (Reiskind et al. 2017; Spence Beaulieu et al. 2019) are limited in small urban areas. However, more Culex species involved with WNV transmission in Oklahoma (Noden et al. 2015) preferred to use closed ERC habitat in urban areas. This is important from the perspective of developing integrated mosquito management in the region and protecting people from infection. Any mosquito management program developed in regions of the Great Plains where ERC is expanding (Zou et al. 2018) must take into account the preference of this tree by medically-important mosquito vectors. Aedes albopictus, however, did not exhibit a preference for habitat or urban landscape in any region. This major vector of human and animal pathogens in Oklahoma does not appear to be influenced by the habitat types measured and needs a separate focus in any integrated mosquito management program.

The current study has demonstrated that WNV-infected mosquito species in the southern Great Plains preferentially associate with two types of ERC and closed ERC, in particular. This finding has public health implications for reducing risk of exposure, particularly in the small urban areas found throughout the region. The economic and public health concerns regarding ERC have been known for decades as studies have detailed the impact of this invasive species on area hydrology, pasture health, livestock production, economic, plant, insect, bird, and mammal diversity, and cumulative human allergy burden (Zou et al. 2018; Flonard et al. 2018). While land owners have been increasingly willing to eliminate ERC and participate in prescribed burning for control (Joshi et al. 2017; Symstad and Leis 2017), ERC is continuing to expand throughout the Great Plains at a rate of 40  $\text{km}^2/\text{y}$  (Wang et al. 2018) and is now expanding into areas of North and South Dakota (Zou et al. 2018). Together with the current study, we now know that at least three arthropod-borne pathogen systems utilize ERC as a nidus of infection: horseflies that transmit bovine anaplasmosis (Sherrill 2019) and tick vectors of bacterial pathogens, both established (Dermacentor variabilis) and expanding populations (Amblyomma americanum) (Noden and Dubie 2017; Noden et al. 2021). There is a need for targeted extension and outreach activities to educate specific segments of the general populations as well as livestock producers regarding the benefits of ERC removal in rural and urban areas in the Great Plains. The possibility of reducing human cases of neuroinvasive WNV would produce public health cost savings in the region that would be well worth consideration.

# CONCLUSION

Given the importance of ERC in the nidus of infection for WNV in the southern Great Plains, future studies are needed in several areas. Firstly, the nidus of infection needs to be parsed in detail to identify how ERC is involved in the maintenance of *Culex* mosquitoes. This will entail monitoring how varying concentrations of expanding ERC impact vector mosquito and host abundance as well as host feedingchoices together with host usage. Secondly, more studies are needed to address how ERC impacts the nidality of other disease systems (tick, horse fly) at the local level. Finally, future studies need to expand into other regions of the world where WPE is occurring to assess the impact (positive/negative) on the risk for particular vector-borne diseases.

#### Acknowledgements

We thank the landowners who allowed free access and trapping to occur on their land and Alexandra Spring and personnel in the Army Public Health Command for assistance in WNV testing. NMC was supported by the United States Navy Medical Service Corps In-service Procurement Program. Partial support was provided by funding from NIFA/USDA Hatch Grant funds through the Oklahoma Agricultural Experiment Station [BHN (OKL-03085); JLT (OKL 003036)] and USDA Multistate Projects [BHN (OKL03186); JLT (OKL 03110) MHR (NC-01943)].

## DATA AVAILABILITY

The datasets generated during and/or analyzed during the current study are available from the corresponding author on reason request.

# Declarations

**CONFLICT OF INTEREST** The authors declare that they have no conflict of interest.

# References

- Acharya B, Kharel G, Zou C, Wilcox B, Halihan T (2018) Woody plant encroachment impacts on groundwater recharge: A review. *Water* 10:1466
- Adalsteinsson SA, Shriver WG, Hojgaard A, Bowman JL, Brisson D, D'Amico V, Buler JJ (2018) Multiflora rose invasion amplifies prevalence of Lyme disease pathogen, but not necessarily Lyme disease risk. *Parasites and Vectors* 11:54
- Allan BF, Dutra HP, Goessling LS, Barnett K, Chase JM, Marquis RJ, Pang G, Storch GA, Thach RE, Orrock JL (2010) Invasive honeysuckle eradication reduces tick-borne disease risk by altering host dynamics. *Proceedings of the National Academy of Sciences USA* 107:18523–18527
- Allen T, Murray KA, Zambrana-Torrelio C, Morse SS, Rondinini C, Di Marco M, Breit N, Olival KJ, Daszak P (2017) Global hotspots and correlates of emerging zoonotic diseases. *Nature Communications* 8:1124
- Archer SR, Andersen EM, Predick KI, Schwinning S, Steidl RJ, Woods SR (2017) Woody plant encroachment: causes and consequences. Cham: Springer, pp 25–84
- Bolling BG, Barker CM, Moore CG, Pape WJ, Eisen L (2009) Seasonal patterns for entomological measures of risk for exposure to Culex vectors and West Nile virus in relation to human disease cases in Northeastern Colorado. *Journal of Medical Entomology* 46:1519–1531
- Biggerstaff BJ (2006) PooledInfRate. Version 3.0: a Microsoft Excel Add-In to compute prevalence estimates from pooled samples. Fort Collins, CO: Centers for Disease Control and Prevention. Accessed at: https://www.cdc.gov/westnile/resource pages/mosqSurvSoft.html
- Bradt D, Wormington JD, Long JM, Hoback WW, Noden BH (2019) Differences in mosquito communities in six cities in Oklahoma. *Journal of Medical Entomology* 56:1395–1400
- Caterina GL, Will RE, Turton DJ, Wilson DS, Zou CB (2014) Water use of *Juniperus virginiana* trees encroached into mesic prairies in Oklahoma, USA. *Ecohydrology* 7:1124–1134
- Coppedge BR, Engle DM, Masters RE, Gregory MS (2001) Avian response to landscape change in fragmented southern Great Plains grasslands. *Ecological Applications* 11:47–59
- Curren EJ, Lehman J, Kolsin J, Walker WL, Martin SW, Staples JE, Hills SL, Gould CV, Rabe IB, Fischer M, Lindsey NP (2018) West Nile virus and other nationally notifiable arboviral diseases
  United States, 2017. *Morbidity Mortality Weekly Report* 67:1137–1142
- Darsie RF, Ward RA (2005) Identification and Geographical Distribution of the Mosquitoes of North America, North of Mexico, Gainesville, 2nd ed., Press of Florida: Univ
- Dusek RJ, McLean RG, Kramer LD, Ubico SR, Dupuis AP II, Ebel GD, Guptill SC (2009) Prevalence of West Nile virus in migratory birds during spring and fall migration. *The American Journal of Tropical Medicine Hygiene* 81:1151–1158
- Eldridge DJ, Bowker MA, Maestre FT, Roger E, Reynolds JF, Whitford WG (2011) Impacts of shrub encroachment on ecosystem structure and functioning: towards a global synthesis. *Ecology Letters* 14:709–722
- Engle DM, Coppedge BR, Fuhlendorf SD (2008) From the dust bowl to the green glacier: Human activity and environmental change in Great Plains grasslands. In: *Western North American Juniperus Communities: A Dynamic Vegetation Type*, Auken OWVan (editor), , pp 253–271

- Engle DM, Kulbeth JD (1992) Growth dynamics of crowns of eastern redcedar at 3 locations in Oklahoma. *Journal of Range Management* 45:301–305
- Flonard M, Lo E, Levetin E (2018) Increasing Juniperus virginiana L. pollen in the Tulsa atmosphere: long-term trends, variability, and influence of meteorological conditions. International Journal of Biometeorology 62:229–241
- Foley JA, DeFries R, Asner GP, Barford C, Bonan G, Carpenter SR, Chapin FS, Coe MT, Daily GC, Gibbs HK, Helkowski JH, Holloway T, Howard EA, Kucharik CJ, Monfreda C, Patz JA, Prentice C, Ramankutty N, Snyder PK (2005) Global consequences of land use. *Science* 309:570–574
- Frost JS, Powell LA (2011) Cedar infestation impacts avian communities along the Niobrara river valley, Nebraska. *Restoration Ecology* 19:529–536
- Fryxell RT, Lewis TT, Peace H, Hendricks BB, Paulsen D (2014) Identification of avian malaria (*Plasmodium* sp.) and canine heartworm (*Dirofilaria immitis*) in the mosquitoes of Tennessee. *Journal of Parasitology* 100:455–462
- Gardner AM, Muturi EJ, Overmier LD, Allan BF (2017) Largescale removal of invasive honeysuckle decreases mosquito and avian host abundance. *Ecohealth* 14:750–761
- Godsey Jr MS, Blackmore MS, Panella NA, Burkhalter K, Gottfried K, Halsey LA, Rutledge R, Langevin SA, Gates R, Lamonte KM, Lambert A, Lanciotti RS, Blackmore CGM, Loyless T, Stark L, Oliveri R, Conti L, Komar N (2005) West Nile virus epizootiology in the southeastern United States, 2001. Vector-Borne & Zoonotic Diseases 5:82-89
- Hamer GL, Kitron UD, Goldberg TL, Brawn JD, Loss SR, Ruiz MO, Hayes DB, Walker ED (2009) Host selection by Culex pipiens mosquitoes and West Nile virus transmission. The American Journal of Tropical Medicine and Hygiene 80:268–278
- Horncastle VJ, Hellgren EC, Mayer PM, Ganguli AC, Engle DM, Leslie DM Jr (2005) Implications of invasion by *Juniperus virginiana* on small mammals in the southern Great Plains. *Journal of Mammalogy* 86:1144–1155
- Johnson MG, Adams J, McDonald-Hamm C, Wendelboe A, Bradley KK (2015) Seasonality and survival associated with three outbreak seasons of West Nile virus disease in Oklahoma—2003, 2007, and 2012. *Journal of Medical Virology* 87:1633–1640
- Joshi O, Becerra TA, Engle DM, Fuhlendorf SD, Elmore RD (2017) Factors affecting public preferences for grassland landscape heterogeneity in the Great Plains. *Environmental Management* 60:922–930
- Kent R, Juliusson L, Weissmann M, Evans S, Komar N (2009) Seasonal blood-feeding behavior of *Culex tarsalis* (Diptera: Culicidae) in Weld County, Colorado, 2007. *Journal of Medical Entomology* 46:380–390
- Kilpatrick AM, Daszak P, Jones MJ, Marra PP, Kramer LD (2006) Host heterogeneity dominates West Nile virus transmission. *Proceedings of the Royal Society of London b: Biological Sciences* 273:2327–2333
- Kilpatrick AM, Kramer LD, Jones MJ, Marra PP, Daszak P (2006) West Nile virus epidemics in North America are driven by shifts in mosquito feeding behavior. *PLoS Biology* 4:e82
- Lanciotti RS, Kerst AJ, Nasci RS, Godsey MS, Mitchell CJ, Savage HM, Komar N, Panella NA, Allen BC, Volpe KE, Davis BS, Roehrig JT (2000) Rapid detection of West Nile virus from human clinical specimens, field-collected mosquitoes, and avian samples by a TaqMan reverse transcriptase-PCR assay. *Journal* of Clinical Microbiology 38:4066-4071

- Lindsey NP, Kuhn S, Campbell GL, Hayes EB (2008) West Nile virus neuroinvasive disease incidence in the United States, 2002–2006. Vector-Borne & Zoonotic Diseases 8:35–40
- Lyimo IN, Ferguson HM (2009) Ecological and evolutionary determinants of host species choice in mosquito vectors. *Trends Parasitology* 25:189–196
- Martins LMO, David MR, Maciel-de-Freitas R, Silva-do-Nascimento TF (2018) Diversity of Anopheles mosquitoes from four landscapes in the highest endemic region of malaria transmission in Brazil. *Journal of Vector Ecology* 43:235–244
- Nackley LL, West AG, Skowno AL, Bond WJ (2017) The nebulous ecology of native invasions. *Trends in Ecology and Evolution* 32:814–824
- Noden BH, Coburn L, Wright R, Bradley K (2015) An updated checklist of the mosquitoes of Oklahoma including new state records and West Nile Virus vectors, 2003–06. *Journal of the American Mosquito Control Association* 31:336–345
- Noden BH, Dubie T (2017) Involvement of invasive eastern red cedar (*Juniperus virginiana*) in the expansion of *Amblyomma americanum* in Oklahoma. *Journal of Vector Ecology* 42:178–183
- Noden BH, Tanner EP, Polo JA, Fuhlendorf SD (2021) Invasive woody plants as foci of tick-borne pathogens: eastern redcedar in the southern Great Plains. *Journal of Vector Ecology* 46:12–18
- O'Brien VA, Reiskind MH (2013) Host-seeking mosquito distribution in habitat mosaics of southern Great Plains cross-timbers. *Journal of Medical Entomology* 50:1231–1239
- Oklahoma Climatological Survey (OCS) (2016) Oklahoma Climate. Accessed at: http://climate.ok.gov/index.php/climate.
- Paull SH, Horton DE, Ashfaq M, Rastogi D, Kramer LD, Diffenbaugh NS, Kilpatrick AM (2017) Drought and immunity determine the intensity of West Nile virus epidemics and climate change impacts. *Proceedings of the Royal Society of London* b: Biological Sciences 284:20162078
- Pavlovsky N (1966) The natural nidality of transmissible disease with special reference to the landscape ecology of zooanthroposes, Urbana: University of Illinois Press
- Petersen LR, Carson PJ, Biggerstaff BJ, Custer B, Borchardt SM, Busch MP (2013) Estimated cumulative incidence of West Nile virus infection in US adults, 1999–2010. Epidemiology & Infection 141:591–595
- Ratajczak Z, Nippert JB, Collins SL (2012) Woody encroachment decreases diversity across North American grasslands and savannas. *Ecology* 93:697–703
- Reimann CA, Hayes EB, DiGuiseppi C, Hoffman R, Lehman JA, Lindsey NP, Campbell GL, Fischer M (2008) Epidemiology of neuroinvasive arboviral disease in the United States, 1999–2007. *The American Journal of Tropical Medicine Hygiene* 79:974–979
- Reisen WK (2010) Landscape epidemiology of vector-borne diseases. Annual Review of Entomology 55:461–483
- Reiskind MH, Griffin RH, Janairo MS, Hopperstad KA (2017) Mosquitoes of field and forest: the scale of habitat segregation in a diverse mosquito assemblage. *Medical and Veterinary Entomology* 31:44–54
- Reiskind MH, Zarrabi AA (2011) The importance of an invasive tree fruit as a resource for mosquito larvae. *Journal of Vector Ecology* 36:197–203
- Reiskind MH, Zarrabi AA, Lounibos LP (2010) Invasive leaf resources alleviate density dependence in the invasive mosquito, Aedes albopictus. *Biological Invasions* 12:2319–2328
- Rosenberg R, Lindsey NP, Fischer M, Gregory CJ, Hinckley AF, Mead PS, Paz-Bailey G, Waterman SH, Drexler NA, Kersh GJ,

Hooks H, Partridge SK, Visser SN, Beard CB, Petersen LR (2018) Vital Signs: Trends in reported vectorborne disease cases - United States and Territories, 2004–2016. *Morbidity Mortality Weekly Report* 67:496–501

- Sherrill KK (2019) The influence of eastern red cedar on Tabanidae populations in Oklahoma. Master's degree: Oklahoma State University. Accessed at: https://shareok.org/bitstream/handle/11 244/321612/Sherrill\_okstate\_0664M\_16279.pdf?sequence=1&isAl lowed=y
- Spence Beaulieu MR, Hopperstad K, Dunn RR, Reiskind MH (2019) Simplification of vector communities during suburban succession. *PLoS One* 14:e0215485
- Spence Beaulieu MR, Reiskind MH (2020) Comparative vector efficiency of two prevalent mosquito species for dog heartworm in North Carolina. *Journal of Medical Entomology* 57:608–614
- Symstad AJ, Leis SA (2017) Woody encroachment in northern great plains grasslands: perceptions, actions, and needs. *Natural Areas Journal* 37:118–127
- Thiemann TC, Wheeler SS, Barker CM, Reisen WK (2011) Mosquito host selection varies seasonally with host availability and mosquito density. *PLoS Neglected Tropical Diseases* 5:e1452
- Turell MJ, Spring AR, Miller MK, Cannon CE (2002) Effect of holding conditions on the detection of West Nile viral RNA by

reverse transcriptase-polymerase chain reaction from mosquito (Diptera: Culicidae) pools. *Journal of Medical Entomology* 39:1–3

- Twidwell D, Rogers WE, Fuhlendorf SD, Wonkka CL, Engle DM, Ukawuba I, Shaman J (2018) Association of spring-summer hydrology and meteorology with human West Nile virus infection in West Texas, USA, 2002–2016. *Parasites and Vectors* 11:224
- Venter ZS, Cramer MD, Hawkins HJ (2018) Drivers of woody plant encroachment over Africa. Nature Communications 9:2272
- Wang J, Xiao X, Qin Y, Doughty RB, Dong J, Zou Z (2018) Characterizing the encroachment of juniper forests into subhumid and semi-arid prairies from 1984 to 2010 using PALSAR and Landsat data. *Remote Sensing of Environment* 205:166–179
- Williams SC, Ward JS (2010) Effects of Japanese barberry (Ranunculales:Berberidaceae) removal and resulting microclimatic changes on *Ixodes scapularis* (Acari: Ixodidae) abundances in Connecticut, USA. *Environmental Entomology* 39:1911–1921
- Zou CB, Twidwell D, Bielski CH, Fogarty DT, Mittelstet AR, Starks PJ, Will RE, Zhong Y, Acharya BS (2018) Impact of Eastern redcedar proliferation on water resources in the great plains USA- current state of knowledge. *Water (switzerland)* 10:1768