CO2009-2010 Everything you want to know about UCO Research by the Office of Institutional Research

CENTRAL

OKLAHOMA

UNIVERSITY

# **Warning to Data Users**

Broncho Analytics provides data users with the most current institutional data available from the Office of Institutional Research. These data reflect our efforts to correct for a number of data quality issues in the student information system & provide comparable time-series data. As we have transitioned to reporting from a data warehouse, our methods have evolved. Unfortunately, this might mean a report from many years ago is no longer comparable with data reported currently on Broncho Analytics. For example, past reports on student majors were based on the student's "primary major" whereas current major reports are not limited in this way.

Data users are encouraged to consult the Office of Institutional Research when comparing data from past editions of the Factbook and Demobook to current reports on <u>Broncho Analytics</u>.

#### INTRODUCTION

A draft version of the University of Central Oklahoma Factbook will be available online at www.uco.edu/ir. As the various reports that compose the Factbook are completed, they will be added to the website. This approach will allow access to the data months before the final document is published. As this is a growing document, page numbers will be assigned only as the actual page number can be determined.

The University of Central Oklahoma Factbook is designed to serve multiple functions. It is intended to provide "most everything" you want to know about UCO at the institutional level, and to provide detailed information useful for academic program review at the academic departmental level. It is anticipated that the information provided will help decision-makers, grant writers, and those needing general institutional information for accreditation purposes. Given that breadth of intent, it is obvious that there will be gaps in the information. Hopefully, factbook users will provide feedback and identify areas for inclusion in the future (though all questions will not be answerable within the parameters of this factbook). Institutional Research may be reached at 974-3342.

The information used is drawn, in most instances, from standard internal reports or from standard reports provided to State and Federal offices. Rather than cite each item, a reference list is included at the back to provide an idea of the sources used. The entire publication is available electronically from the Institutional Research website (http://www.uco.edu/ir).

#### ACKNOWLEDGEMENTS

A number of individuals and offices have provided assistance and information. Thanks to the Academic Affairs Office, Auxiliary Enterprises, Budget Office, Deans' offices, Information Technology, Library, Facilities Management, and Student Affairs for their assistance.

#### SPECIAL ACKNOWLEDGEMENT

The Office of Institutional Research would like to recognize the Fall 2009 students involved with InkTank for the cover design.

Prepared by the Office of Institutional Research L:\Inst Research\Major Processes\Factbook\Final\INTRO.docx; 4/2010

# TABLE OF CONTENTS

# UNIVERSITY OF CENTRAL OKLAHOMA

| Introduction    | 2   |
|-----------------|-----|
| Organization    | 4   |
| Faculty & Staff | 22  |
| Students        | 49  |
| Miscellaneous   | 112 |
| State System    | 121 |
| Appendix        | 128 |

## **ORGANIZATION**

| Mission                                     | 3  |
|---|----|
| Governing Boards                            |    |
| Regional University System of Oklahoma      | 6  |
| Oklahoma State Regents for Higher Education | 6  |
| History                                     |    |
| Enrollment History                          | 7  |
| "Central" by Any Other Name                 | 8  |
| Presidents of UCO                           | 9  |
| Organization Charts                         |    |
| University                                  | 10 |
| Academic Affairs (Academic)                 | 11 |
| Academic Affairs (Administrative)           | 12 |
| Administration                              | 13 |
| Student Affairs                             | 14 |
| Information Technology                      | 15 |
| Enrollment Management                       | 16 |
| Development                                 | 17 |
| University Leadership                       | 18 |
| BUDGET/FINANCIAL INFORMATION                |    |
| Budget Expenditures by Function             | 19 |
| E&G Budget Income                           | 19 |
| Budget Expenditures by Object Code          | 20 |
| Appropriation Tuition and Credit Hours      | 21 |

#### MISSION

The University of Central Oklahoma exists to help students learn by providing transformative educational experiences to students so that they may become productive, creative, ethical and engaged citizens and leaders serving our global community. UCO contributes to the intellectual, cultural, economic and social advancement of the communities and individuals it serves.

#### VISION

UCO will become one of the Top 10 metropolitan universities of our kind in the United States by providing a t ransformative e ducation as well as d evelopment ex periences t hat h elp l earners achieve their highest level of leadership potential.

#### **CALL TO ACTION**

The University of Central Oklahoma is the Leadership University, delivering education based on our s hared values of C haracter, C ivility and C ommunity. U CO t ransforms each student by focusing our resources on the Central Six tenets of transformative learning.

All students will be transformed with:

- ➤ Discipline Knowledge
- Leadership
- Problem Solving (Research, Scholarly and Creative Activities)
- > Service Learning and Civic Engagement
- ➤ Global and Cultural Competencies
- ➤ Health and Wellness

Transformative learning is a holistic process that places students at the center of their own active and reflective learning experience.

#### BELIEFS AND VALUES

- ➤ UCO's fundamental responsibility is excellent teaching, which involves instilling and fostering in students the joy of learning, the ability to think critically and a desire to achieve their creative potential.
- Our other major responsibilities include scholarly activities, research and service to students, to other individuals and to the larger community.
- A college degree should represent an education which enables its recipients to become good citizens and responsible, independent adults who embrace learning as a lifelong endeavor.
- ➤ Great universities must require and encourage a free flow of information, ideas and opinions in a community which fosters social justice, values diversity and demands the highest standards of ethical conduct, mutual respect and civility.
- ➤ UCO as an institution, and all its constituents, must be committed to continuous processes of self-examination a nd self-improvement which e neourage i nnovation, r eceptiveness a nd adaptation to change.
- ➤ UCO must seek and maintain open and mutually beneficial relationships with its surrounding communities, and must also view itself and its graduates as part of an increasingly interdependent global society.

The UCO Mission Statement was revised in the Spring of 2008 as a result of strategic planning efforts. It was approved by the Regents for the Regional University System of Oklahoma on June 20, 2008.

#### REGIONAL UNIVERSITY SYSTEM OF OKLAHOMA

Ms. Jan Gordon, Chair **Broken Arrow** Weatherford Dr. Joe Anna Hibler Mrs. Belva Howard Tulsa Mr. Harold Jackson Chickasha Garvin Mr. Terry Matlock Ms. Connie Reilly Okemah Mr. Michael Mitchel Alva Mr. Mark Stansberry Edmond

Ms. Sandy Garrett, State Superintendent of Public Instruction Oklahoma City

Ms. Sheridan McCaffree, Executive Director

#### OKLAHOMA STATE REGENTS FOR HIGHER EDUCATION

William Stuart Price, Chair

Joseph L. Parker, Jr., Vice Chair

Bill W. Burgess, Jr.

Julie Carson, Secretary

Marlin "Ike" Glass Jr.

James D. "Jimmy" Harrel

John Massey

Tulsa

Tulsa

Tulsa

Tulsa

Tulsa

Tulsa

Tulsa

Lewton

Claremore

Leedey

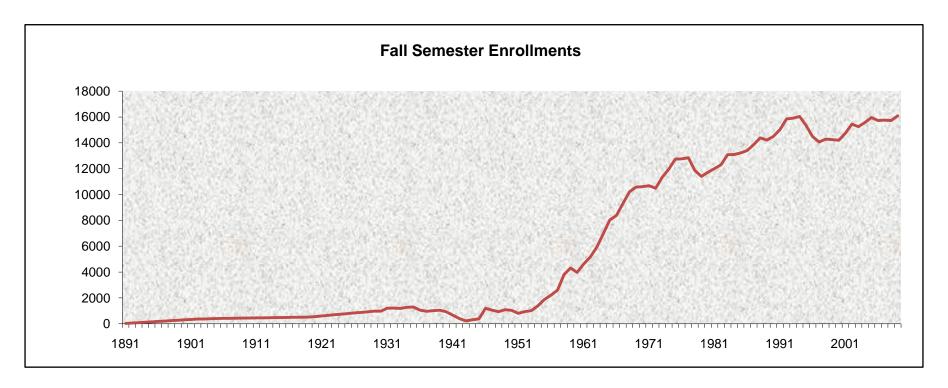
Durant

Michael C. Turpen Oklahoma City Ronald H. White, M.D. Oklahoma City

Glen D. Johnson, Jr., Chancellor

It was easy in 1891 to describe the Territorial Normal School's students. Enrollment was "about 25", though a picture of the first class shows only 20, 13 women and 7 men. They were all commuters as there were no dorms. Out-of-state and international students were unheard of in an era of horse and wagon. Yet the vision of a community and its leaders gave birth to the Normal School which has developed into a university where diversity of the student population is one of its greatest strengths.


The history of the University's student population provides a clear snapshot of the institution's growth and the world in which it grew. A glance at the graph of student headcount shows the rapid growth of the institution after 1950. The greatest percentage increase, however, was actually during the first decade. There were anticipated growth spurts at the end of World Wars I and II. When Oklahoma needed to educate and retrain for a rapidly changing world, Central was there.



Prepared by the Office of Institutional Research L:\Inst Research\Major Processes\Factbook\Final\enrhist.xlsx; 9/2009

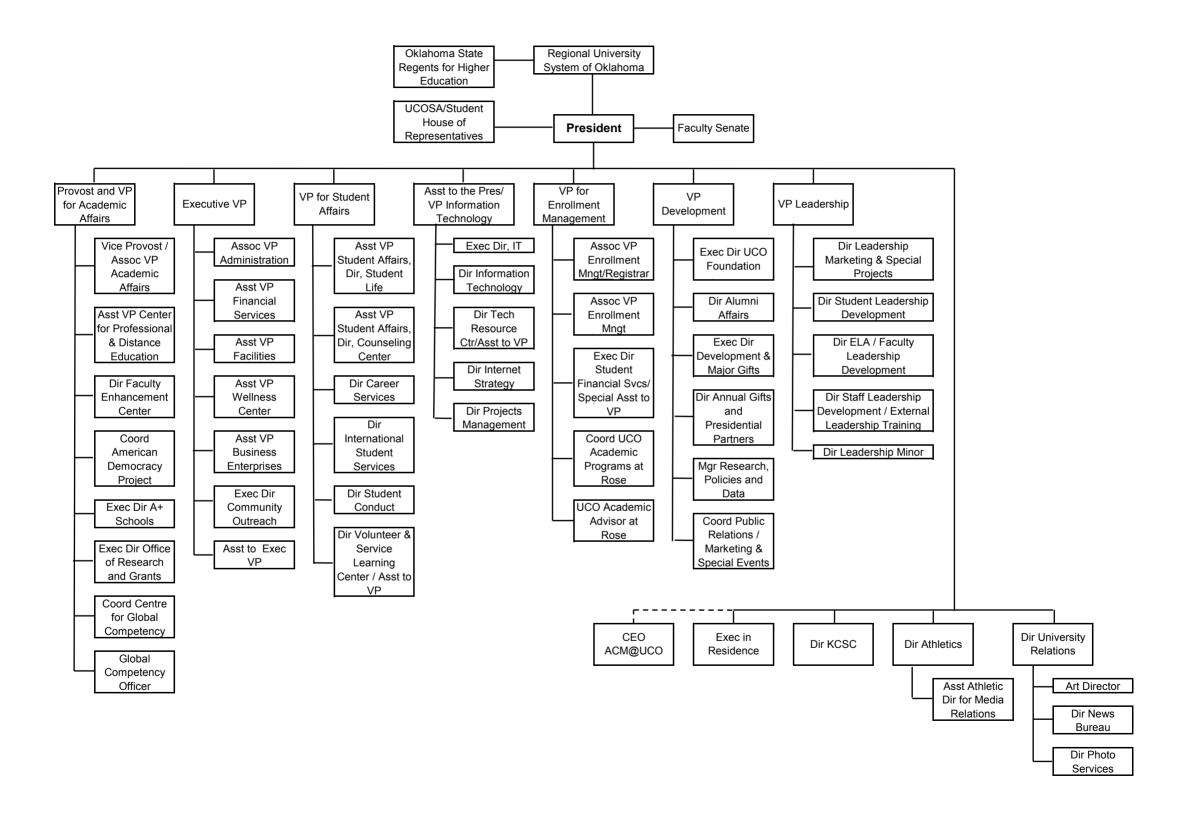
Oklahoma became a State in 1907, and the Oklahoma State Regents for Higher Education came into existence in 1941. In the early years of the Institution student headcount was annualized but since about 1910 it reflects Fall figures. There have been six name changes since UCO was founded, and the following chart represents the status of the institution at the time of those changes, as well as of the current year.

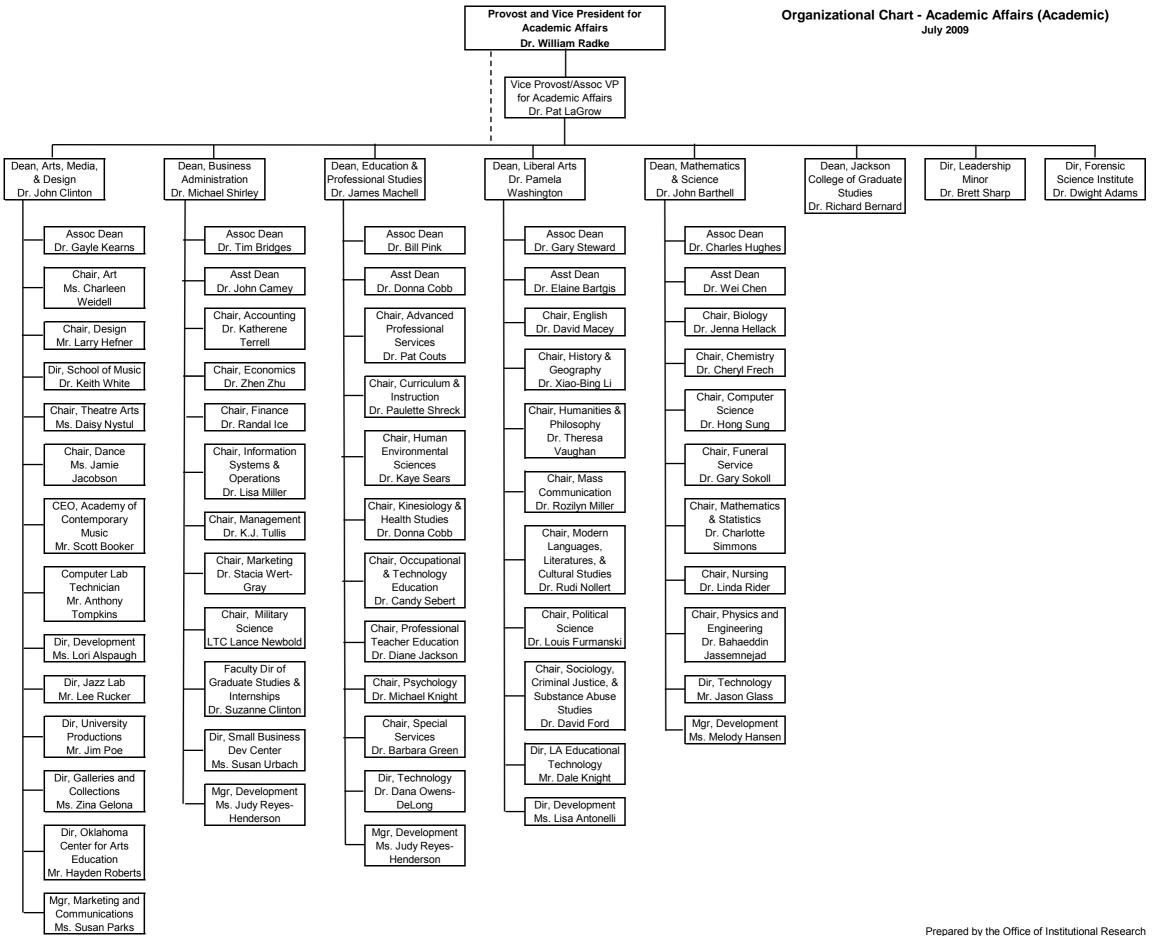
|                                    | Territorial<br>Normal<br>School<br>of<br>Oklahoma | Central<br>State<br>Normal<br>School | Central<br>State<br>Teachers<br>College | Central<br>State<br>College | Central<br>State<br>University | University<br>of<br>Central<br>Oklahoma | UCO<br>Today  |
|------------------------------------|---|--------------------------------------|---|-----------------------------|--------------------------------|---|---------------|
| 9-7-3<br>16                        | 1891  | 1904<br>                             | 1919                                    | 1939                        | 1971                           | 1991                                    | 2009          |
| Student<br>Enrollment<br>Number of | 25  | 400                                  | 517                                     | 1,047                       | 10,678                         | 15,014                                  | 16,092        |
| Degree<br>Programs<br>Offered      | 1   | 1                                    | 19                                      | 44                          | 82                             | 81                                      | 94            |
| Number of<br>Full Time<br>Faculty  | 1   | 26                                   | 40                                      | 75                          | 335                            | 362                                     | 449           |
| Number of<br>Buildings             | 1   | 2                                    | 4                                       | 10                          | 39                             | 42                                      | 48            |
| Budget                             | \$6,000   | \$5,594                              | \$98,360                                | \$172,054                   | \$10,557,529                   | \$43,080,000                            | \$120,486,042 |



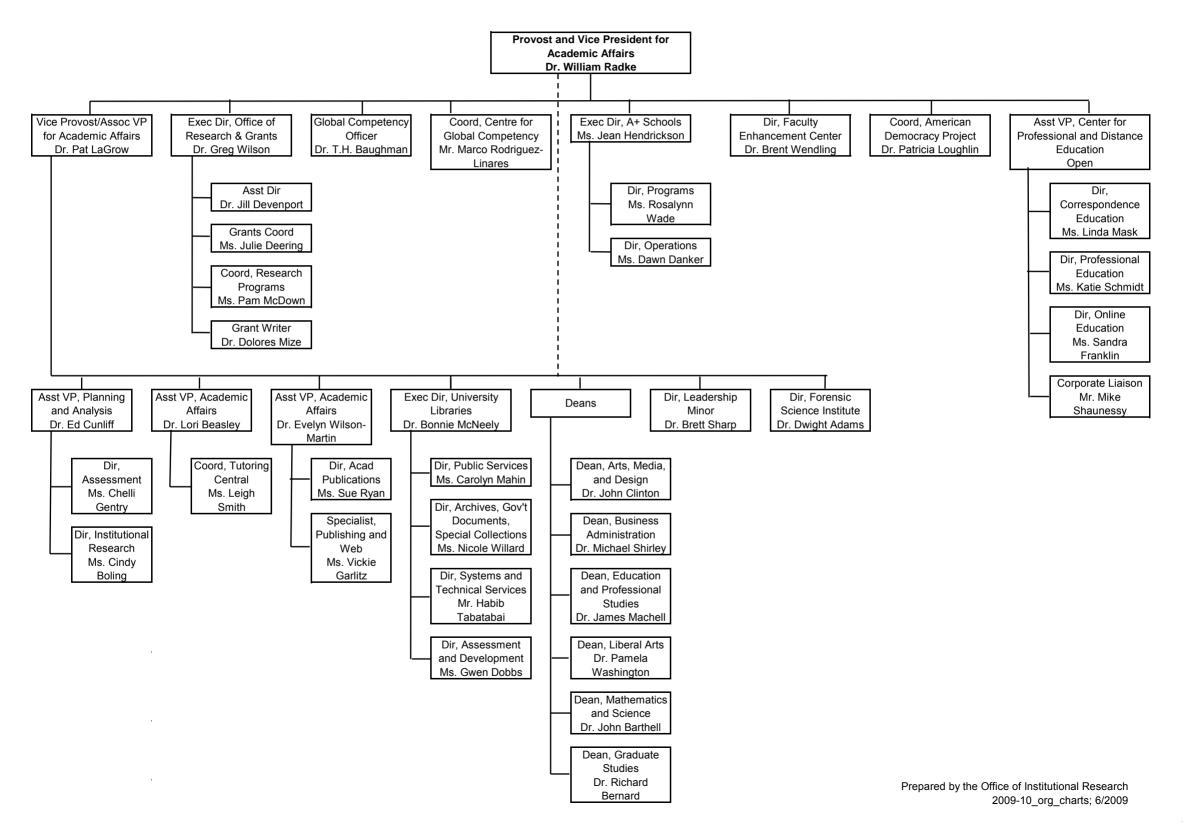
| <b>TERM</b>  |
|--------------|
| 1891-1893    |
| 1893-1894    |
| 1894-1895    |
| 1895-1901    |
| 1901-1906    |
| 1906-1908    |
| 1908-1911    |
| 1911-1916    |
| 1916-1917    |
| 1917-1919    |
| 1919-1931    |
| 1931-1935    |
| 1935-1939    |
| 1939-1948    |
| 1948-1960    |
| 1960-1975    |
| 1975-1992    |
| 1992-1997    |
| 1997-Present |
|              |



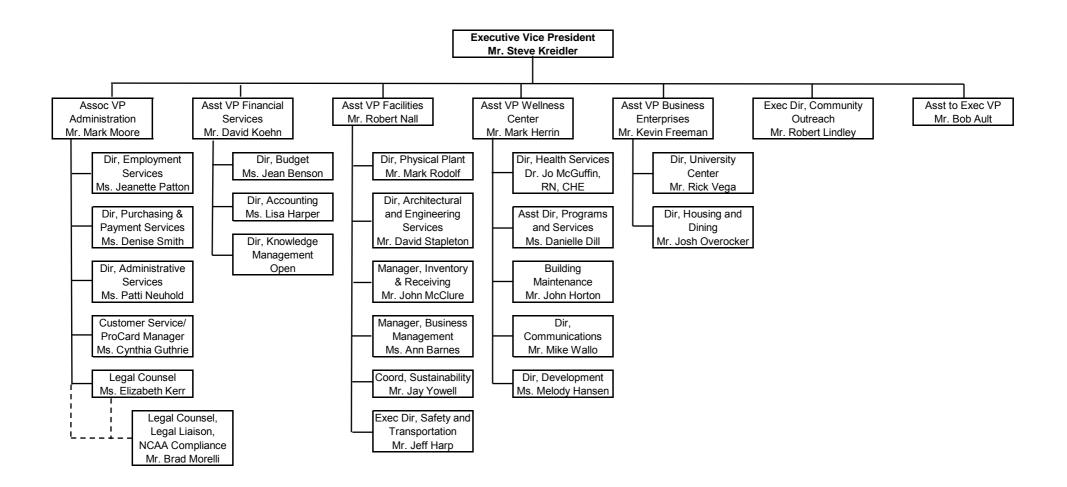




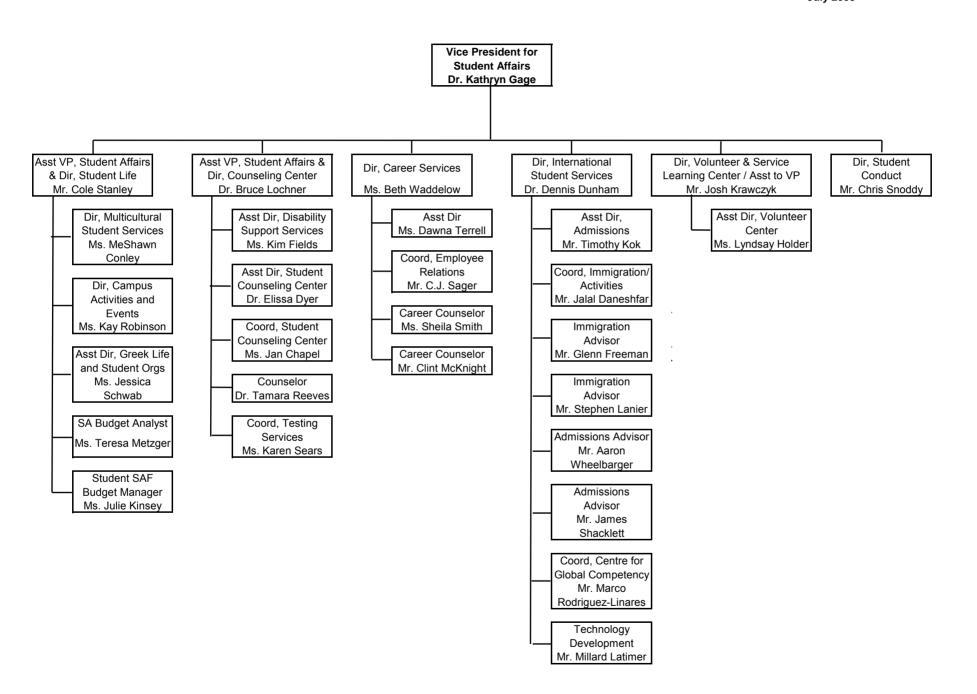
# Organizational Chart - Academic Affairs (Administrative) July 2009



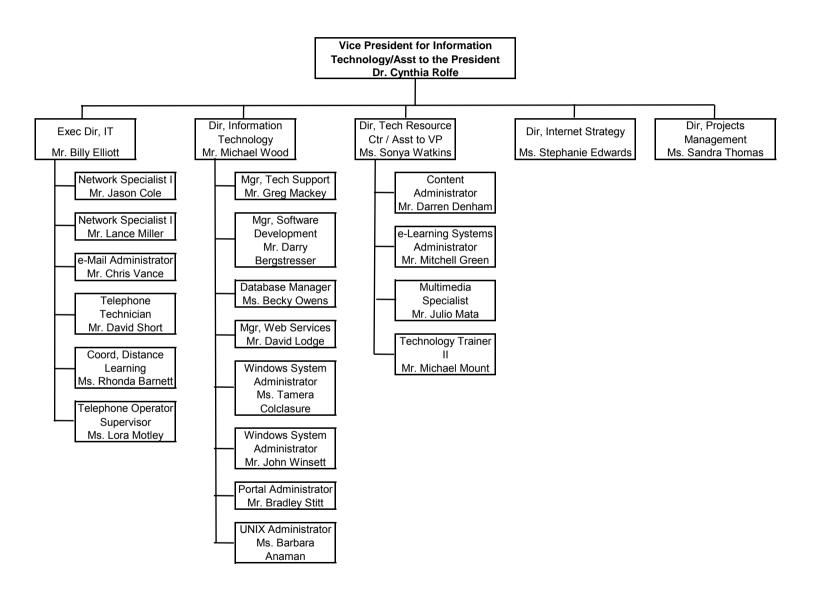
# Organizational Chart - Administration July 2009



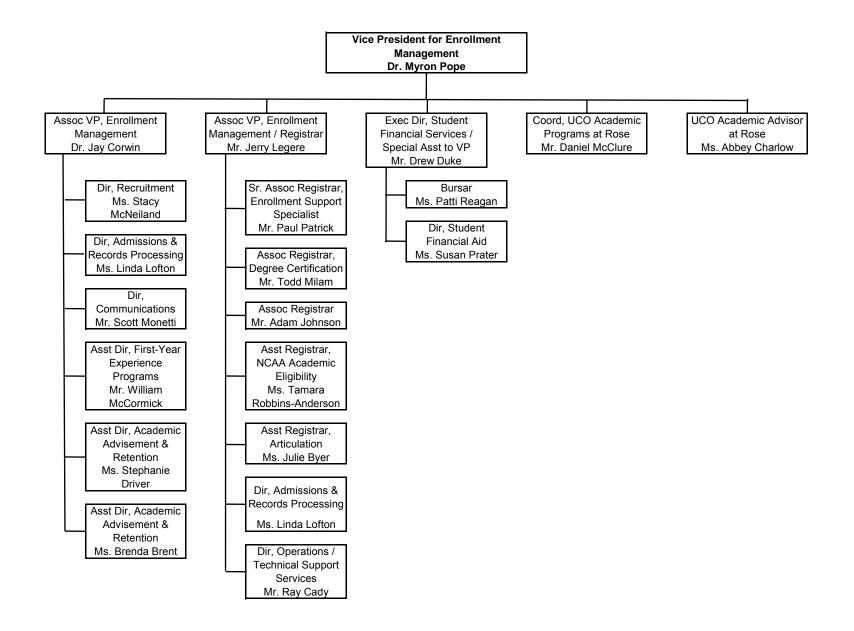
# Organizational Chart - Student Affairs July 2009



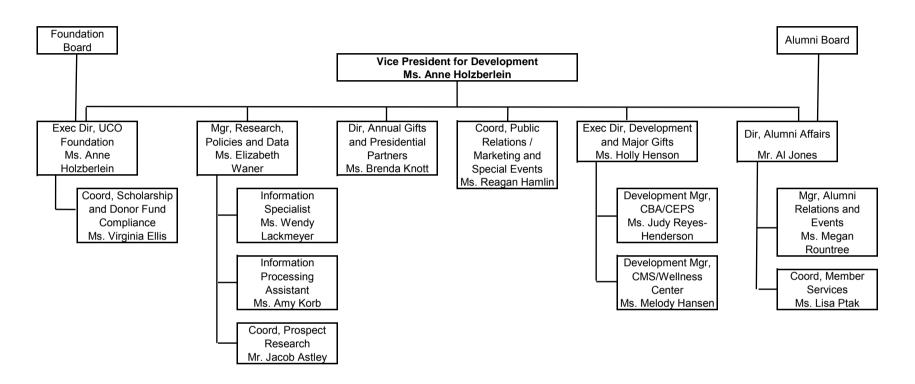
# Organizational Chart - Information Technology July 2009



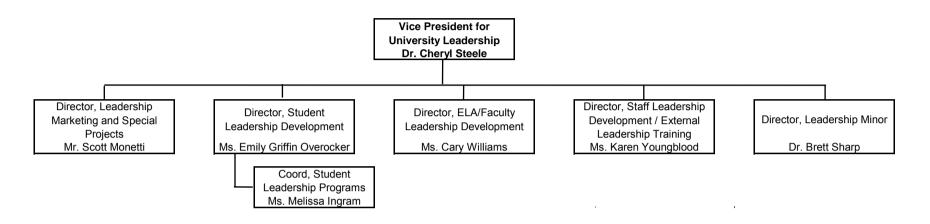
# Organizational Chart - Enrollment Management July 2009



#### Organizational Chart - Development July 2009



# Organizational Chart - University Leadership July 2009



| EXPENSES BY             | Actual       | Actual        | Actual        | Actual        | Proposed      | %        |
|-------------------------|--------------|---------------|---------------|---------------|---------------|----------|
| FUNCTION                | 2005-06      | 2006-07       | 2007-08       | 2008-09       | 2009-10       | of Total |
| Instruction             | \$46,205,043 | \$53,756,567  | \$58,604,547  | \$61,812,181  | \$66,741,690  | 55.4%    |
| Research                | \$592,914    | \$608,067     | \$567,943     | \$578,875     | \$565,531     | 0.5%     |
| Public Service          | \$1,362,501  | \$1,597,291   | \$1,237,168   | \$1,431,439   | \$1,223,401   | 1.0%     |
| Academic Support        | \$8,170,045  | \$8,945,509   | \$10,411,566  | \$10,246,948  | \$10,181,158  | 8.5%     |
| Student Services        | \$12,116,070 | \$9,824,550   | \$11,697,829  | \$11,839,413  | \$11,826,186  | 9.8%     |
| Institutional Support * | \$8,299,121  | \$9,239,805   | \$9,982,288   | \$10,571,489  | \$10,055,896  | 8.3%     |
| Oper & Maint of Plant   | \$10,183,794 | \$12,763,995  | \$12,450,463  | \$13,730,525  | \$14,345,720  | 11.9%    |
| Scholarships & Fellows  | \$4,135,379  | \$4,211,110   | \$4,288,885   | \$4,926,898   | \$5,546,460   | 4.6%     |
| TOTAL                   | \$91,064,867 | \$100,946,894 | \$109,240,689 | \$115,137,768 | \$120,486,042 | 100.0%   |

<sup>\*</sup> The OSRHE have set an institutional support cap for UCO and similar Regional institutions of 13%.

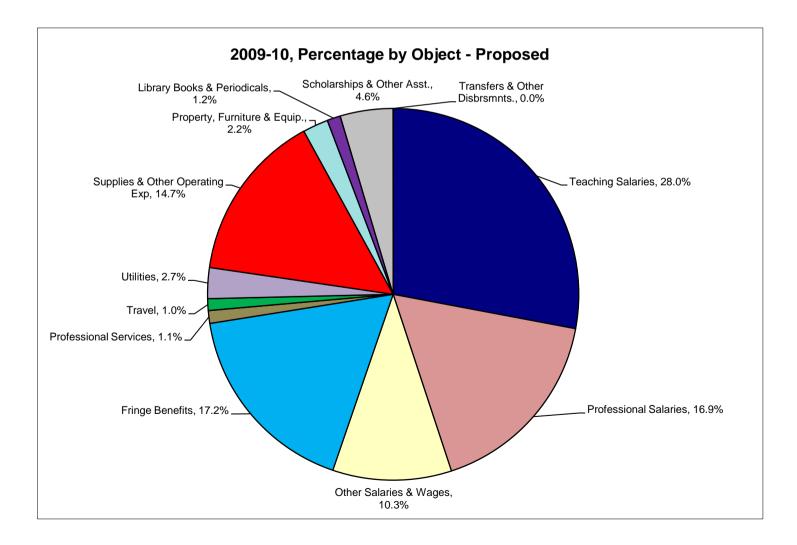
| EDUCATIONAL AND         | Actual       | Actual        | Actual        | Actual        | Proposed      | %        |
|-------------------------|--------------|---------------|---------------|---------------|---------------|----------|
| GENERAL INCOME          | 2004-05      | 2005-06       | 2007-08       | 2008-09       | 2009-10       | of Total |
| State Appropriation     | \$46,055,116 | \$53,570,065  | \$56,366,805  | \$56,464,542  | \$54,579,456  | 45.6%    |
| Federal Appropriation   | \$0          | \$0           | \$0           | \$0           | \$0           | 0.0%     |
| Local Appropriation     | \$0          | \$0           | \$0           | \$0           | \$0           | 0.0%     |
| General Enrollment Fees | \$34,507,628 | \$36,189,449  | \$41,483,334  | \$46,917,317  | \$45,042,405  | 37.6%    |
| Nonresident Tuition     | \$7,037,365  | \$6,895,262   | \$7,183,743   | \$6,944,954   | \$6,097,624   | 5.1%     |
| Other Student Fees      | \$4,922,734  | \$3,928,854   | \$3,411,144   | \$6,979,241   | \$7,168,983   | 6.0%     |
| Gifts and Grants        | \$239,614    | \$1,172,075   | \$1,018,116   | \$1,304,610   | \$291,000     | 0.2%     |
| Sales and Services      | \$223,990    | \$202,515     | \$345,768     | \$469,108     | \$464,453     | 0.4%     |
| Organized Activities    | \$26,497     | \$29,579      | \$28,354      | \$27,730      | \$25,000      | 0.0%     |
| Other                   | \$1,891,429  | \$2,094,119   | \$3,266,986   | \$3,336,092   | \$6,067,121   | 5.1%     |
| TOTAL                   | \$94,904,373 | \$104,081,918 | \$113,104,250 | \$122,443,594 | \$119,736,042 | 100.0%   |
| ,                       |              | . , . ,       | . , ,         |               |               |          |

| End Reserve Balance | \$20,741,784 | \$23,876,808 | \$27,740,369 | \$35,046,195 | \$5,850,000 | 100.0% |
|---------------------|--------------|--------------|--------------|--------------|-------------|--------|

Actual numbers include obligated balances, such as previous year purchase orders, student technology fee balances, as well as other earmarked funds.

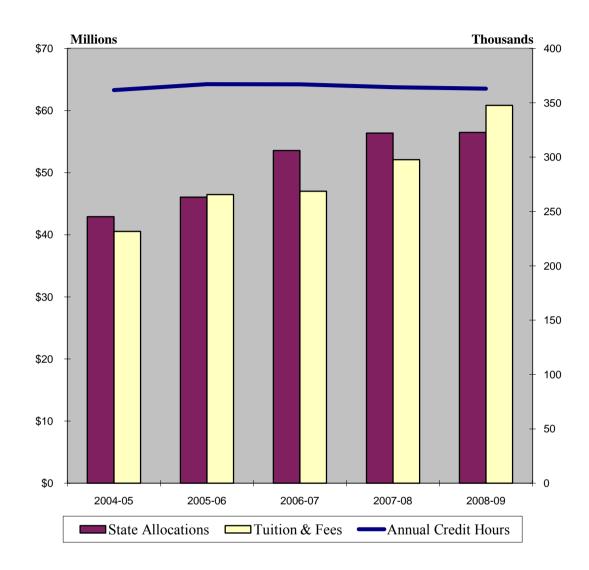
Source: SRA6 and Budget

|                                | Actual       | Actual        | Actual        | Actual        | Proposed      | %        |
|--------------------------------|--------------|---------------|---------------|---------------|---------------|----------|
|                                | 2005-06      | 2006-07       | 2007-08       | 2008-09       | 2009-10       | of Total |
| Teaching Salaries              | \$25,137,916 | \$26,175,646  | \$28,359,918  | \$29,065,385  | \$33,703,592  | 28.0%    |
| Professional Salaries          | \$14,410,866 | \$15,732,543  | \$18,753,717  | \$19,949,645  | \$20,419,283  | 16.9%    |
| Other Salaries & Wages         | \$13,675,852 | \$14,368,628  | \$15,504,747  | \$16,097,858  | \$12,468,860  | 10.3%    |
| Fringe Benefits                | \$14,913,460 | \$16,644,248  | \$19,278,812  | \$20,250,623  | \$20,751,089  | 17.2%    |
| Professional Services          | \$1,706,718  | \$1,915,491   | \$1,760,337   | \$1,870,751   | \$1,344,139   | 1.1%     |
| Travel                         | \$416,664    | \$469,966     | \$1,383,478   | \$1,499,825   | \$1,217,908   | 1.0%     |
| Utilities                      | \$1,687,803  | \$1,713,875   | \$1,490,121   | \$1,770,900   | \$3,239,108   | 2.7%     |
| Supplies & Other Operating Exp | \$10,418,928 | \$12,405,951  | \$12,421,472  | \$13,013,057  | \$17,724,743  | 14.7%    |
| Property, Furniture & Equip.   | \$3,171,920  | \$3,961,775   | \$3,077,873   | \$3,093,194   | \$2,669,000   | 2.2%     |
| Library Books & Periodicals    | \$1,054,971  | \$1,290,244   | \$1,175,320   | \$1,602,516   | \$1,397,540   | 1.2%     |
| Scholarships & Other Asst.     | \$4,445,885  | \$4,281,620   | \$4,343,936   | \$4,936,273   | \$5,550,780   | 4.6%     |
| Transfers & Other Disbrsmnts.  | \$23,884     | \$1,986,907   | \$1,690,958   | \$1,987,741   | \$0           | 0.0%     |
| Total                          | \$91,064,867 | \$100,946,894 | \$109,240,689 | \$115,137,768 | \$120,486,042 | 100.0%   |



Prepared by the Office of Institutional Research L:\Inst Research\Major Processes\Factbook\Final\BUDOBJCT.xlsx; 3/2010

Source: SRA6 and Budget



Source: SRA6 and Student Data Totals

|   | Total Full-Time Employee Characteristics             | 23 |
|---|--|----|
| S | ГАFF   |    |
|   | Full-Time Staff Characteristics                      | 24 |
| F | ACULTY   |    |
|   | Full-Time Faculty Characteristics                    | 25 |
|   | Faculty FTE to Student FTE                           | 26 |
|   | Sections Taught by Full-Time & Part-Time Faculty     | 27 |
|   | Credit Hours Taught by Full-Time & Part-Time Faculty | 34 |
|   | Fall Faculty by Department                           | 41 |
|   | Full-Time Faculty by Department & Degree             | 48 |

| JOB CLASSIFICATION         | 2004  | 2005  | 2006  | 2007  | 2008  | 2009  |
|----------------------------|-------|-------|-------|-------|-------|-------|
| Full-Time Employees        |       |       |       |       |       |       |
| Exec/Admin/Mgr             | 38    | 59    | 160   | 176   | 184   | 192   |
| Faculty                    | 407   | 415   | 422   | 434   | 441   | 449   |
| Professional (Non-Faculty) | 198   | 195   | 137   | 166   | 203   | 214   |
| Secretarial/Clerical       | 115   | 105   | 89    | 60    | 51    | 47    |
| Technical/Paraprofessional | 181   | 222   | 192   | 225   | 227   | 230   |
| Skilled Crafts             | 34    | 36    | 34    | 33    | 35    | 30    |
| Service/Maintenance        | 18    | 22    | 22    | 29    | 30    | 29    |
| Total Full-Time            | 991   | 1,054 | 1,056 | 1,123 | 1,171 | 1,191 |
| Part-Time Employees        |       |       |       |       |       |       |
| Part-Time Staff            | 65    | 71    | 60    | 63    | 76    | 72    |
| Part-Time Faculty*         | 362   | 363   | 347   | 400   | 371   | 411   |
| GA/RA                      | 21    | 23    | 99    | 100   | 149   | 157   |
| Students/Work Study        | 629   | 619   | 653   | 630   | 695   | 663   |
| Total Part-Time            | 1,077 | 1,076 | 1,159 | 1,193 | 1,291 | 1,303 |
| <b>Total Employees</b>     | 2,068 | 2,130 | 2,215 | 2,316 | 2,462 | 2,494 |

<sup>\*</sup>does not include Faculty Overload or Staff teaching as adjunct

#### **FULL-TIME EMPLOYEES**

| GENDER |     |     |     |     |     |     |
|--------|-----|-----|-----|-----|-----|-----|
| Female | 554 | 601 | 597 | 619 | 637 | 645 |
| Male   | 437 | 453 | 459 | 504 | 534 | 546 |

| RACE/ETHNICITY              |     |     |     |     |     |     |
|-----------------------------|-----|-----|-----|-----|-----|-----|
| Caucasian                   | 827 | 868 | 869 | 928 | 968 | 989 |
| African American            | 80  | 85  | 73  | 85  | 90  | 83  |
| American Indian             | 27  | 41  | 37  | 35  | 34  | 35  |
| Asian                       | 34  | 35  | 37  | 35  | 34  | 41  |
| Hispanic                    | 18  | 17  | 21  | 18  | 21  | 24  |
| International               | 3   | 2   | 3   | 5   | 5   | 2   |
| Not Declared                | 2   | 6   | 16  | 17  | 19  | 17  |
| Total Minority (% of total) | 16% | 17% | 16% | 15% | 15% | 15% |

# STAFF (NON-FACULTY) CHARACTERISTICS

# UNIVERSITY OF CENTRAL OKLAHOMA

| JOB CLASSIFICATION         | 2005  | 2006  | 2007  | 2008  | 2009  |
|----------------------------|-------|-------|-------|-------|-------|
| Full-Time Staff            |       |       |       |       |       |
| Exec/Admin/Mgr             | 59    | 160   | 176   | 184   | 192   |
| Professional (Non-Faculty) | 195   | 137   | 166   | 203   | 214   |
| Secretarial/Clerical       | 105   | 89    | 60    | 51    | 47    |
| Technical/Paraprofessional | 222   | 192   | 225   | 227   | 230   |
| Skilled Crafts             | 36    | 34    | 33    | 35    | 30    |
| Service/Maintenance        | 22    | 22    | 29    | 30    | 29    |
| Total Full-Time            | 639   | 634   | 689   | 730   | 742   |
| Part-Time Staff            |       |       |       |       |       |
| Staff                      | 71    | 60    | 63    | 76    | 72    |
| GA/RA                      | 23    | 99    | 100   | 149   | 157   |
| Students/Work Study        | 619   | 653   | 630   | 695   | 663   |
| Total Part-Time            | 713   | 812   | 793   | 920   | 892   |
| Total Staff                | 1,352 | 1,446 | 1,482 | 1,650 | 1,634 |

#### **FULL-TIME STAFF**

| GENDER |     |     |     |     |     |
|--------|-----|-----|-----|-----|-----|
| Female | 398 | 390 | 411 | 427 | 436 |
| Male   | 241 | 244 | 278 | 303 | 306 |

| RACE/ETHNICITY              |     |     |     |     |     |
|-----------------------------|-----|-----|-----|-----|-----|
| Caucasian                   | 519 | 515 | 560 | 596 | 611 |
| African-American            | 70  | 59  | 73  | 79  | 70  |
| American Indian             | 24  | 21  | 18  | 20  | 21  |
| Asian                       | 15  | 18  | 16  | 12  | 15  |
| Hispanic                    | 9   | 13  | 12  | 14  | 17  |
| International               | 1   | 2   | 2   | 3   | 2   |
| Not Declared                | 1   | 6   | 7   | 6   | 6   |
| Total Minority (% of total) | 18% | 18% | 17% | 17% | 17% |

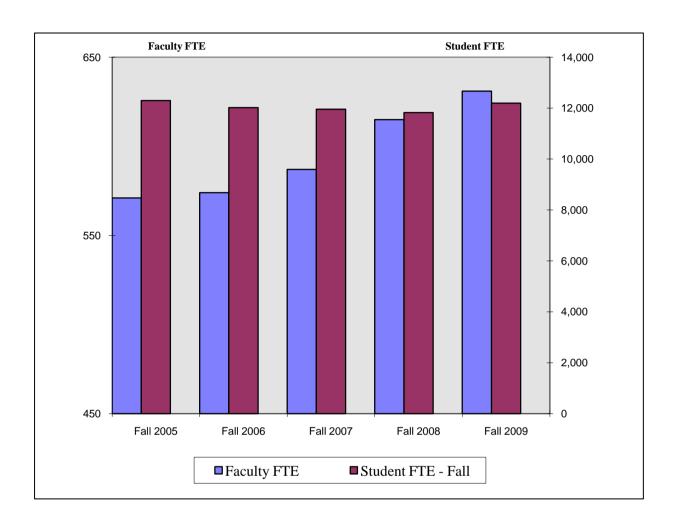
# FULL-TIME FACULTY CHARACTERISTICS

## UNIVERSITY OF CENTRAL OKLAHOMA

| Γ                                   | 2005     | 2006     | 2007     | 2008     | 2009     |
|-------------------------------------|----------|----------|----------|----------|----------|
| FACULTY                             |          |          |          |          |          |
| Full-time                           | 415      | 422      | 434      | 441      | 449      |
| Adjunct*                            | 401      | 379      | 456      | 430      | 463      |
| Part-Time Faculty                   | 363      | 347      | 400      | 371      | 411      |
| Staff Adjuncts                      | 38       | 32       | 56       | 59       | 52       |
| Overload                            | 43       | 41       | 71       | 82       | 95       |
| FTE Faculty                         | 571      | 574      | 587      | 615      | 631      |
| *Includes staff teaching as adjunct | ·        | <u>.</u> |          |          |          |
| STUDENT/FACULTY FTE RATIO           | 22:1     | 21:1     | 21:1     | 19:1     | 19:1     |
|                                     | •        | •        |          |          |          |
| FULL-TIME FACULTY GENDER            |          |          | 1        |          |          |
| Female                              | 203      | 207      | 208      | 210      | 209      |
| Male                                | 212      | 215      | 226      | 231      | 240      |
| Mate                                | 212      | 213      | 220      | 231      | 240      |
| RACE/ETHNICITY                      |          |          |          |          |          |
| Caucasian                           | 349      | 354      | 367      | 372      | 378      |
| African-American                    | 15       | 14       | 12       | 11       | 13       |
| American Indian                     | 17       | 16       | 17       | 14       | 14       |
| Asian                               | 20       | 19       | 19       | 22       | 26       |
| Hispanic                            | 8        | 8        | 6        | 7        | 7        |
| International                       | 1        | 1        | 3        | 2        | 0        |
| Not Declared                        | 5        | 10       | 10       | 13       | 11       |
| Total Minority (% of tot)           | 14%      | 14%      | 13%      | 12%      | 13%      |
| AVERAGE AGE                         | 50       | 50       | 50       | 50       | 50       |
|                                     |          |          |          |          |          |
| AVERAGE SALARY                      |          |          |          |          |          |
| Professor                           | \$68,744 | \$75,198 | \$77,583 | \$77,577 | \$77,761 |
| Associate Professor                 | \$60,504 | \$64,130 | \$66,548 | \$66,251 | \$64,390 |
| Assistant Professor                 | \$53,273 | \$56,842 | \$58,346 | \$58,298 | \$59,055 |
| Instructor                          | \$43,637 | \$45,430 | \$45,776 | \$45,397 | \$45,182 |
| Lecturer                            | \$32,429 | \$32,905 | \$33,608 | \$34,888 | \$35,408 |
| RANK                                |          |          |          |          |          |
| Professor                           | 162      | 147      | 156      | 165      | 169      |
| Associate Professor                 | 57       | 60       | 47       | 45       | 60       |
| Assistant Professor                 | 107      | 108      | 119      | 129      | 127      |
| Instructor                          | 46       | 58       | 63       | 60       | 55       |
| Lecturer                            | 43       | 49       | 49       | 42       | 38       |
| Lecturer                            | יבד      | 77       | 72       | 72       | 30       |
| TENURE STATUS                       |          |          |          |          |          |
| Tenured                             | 232      | 219      | 210      | 212      | 231      |
| Tenure Track                        | 117      | 116      | 154      | 160      | 158      |
| Non-Tenure Track                    | 66       | 87       | 70       | 69       | 60       |
| TERMINAL DEGREES                    | 72%      | 68%      | 72%      | 73%      | 77%      |
|                                     | , 2 , 0  | 3370     | , 2 / 0  | , 5 / 0  | , , , 0  |

25

Source: Payroll Files



|                       | Fall 2005 | Fall 2006 | Fall 2007 | Fall 2008 | Fall 2009 |
|-----------------------|-----------|-----------|-----------|-----------|-----------|
| Faculty FTE           | 571       | 574       | 587       | 615       | 631       |
| Student FTE - Fall    | 12,298    | 12,020    | 11,956    | 11,827    | 12,194    |
| Student/Faculty Ratio | 22        | 21        | 20        | 19        | 19        |

Source: Payroll and Prelim Enrollment

| College of Arts, Media, and Design | 1                | Fall<br>2005 | Fall<br>2006 | Fall 2007 | Fall<br>2008 | Fall 2009 |
|------------------------------------|------------------|--------------|--------------|-----------|--------------|-----------|
| Academy of Contemporary Music      | UG FT            |              |              |           |              | 0         |
|                                    | UG PT            |              |              |           |              | 48        |
|                                    | UG % FT          | 0.0%         | 0.0%         | 0.0%      | 0.0%         | 0.0%      |
|                                    | GR FT            |              |              |           |              | 0         |
|                                    | GR PT            |              |              |           | 0.004        | 0         |
| Aut                                | GR % FT          | 0.0%         | 0.0%         | 0.0%      | 0.0%         | 0.0%      |
| Art                                | UG FT<br>UG PT   | 46<br>37     | 48           | 28        | 45<br>28     | 23        |
|                                    | UG % FT          | 55.4%        | 36<br>57.1%  | 63.6%     | 61.6%        | 67.1%     |
|                                    | GR FT            | 10           | 27.1%        | 5.0%      | 51.0%        | 8         |
|                                    | GR PT            | 0            | 2            | 0         | 2            | 1         |
|                                    | GR % FT          | 100.0%       | 50.0%        | 100.0%    | 71.4%        | 88.9%     |
| Dance*                             | UG FT            | 100.070      | 30.070       | 100.070   | 71.470       | 15        |
|                                    | UG PT            |              |              |           |              | 15        |
|                                    | UG % FT          | 0.0%         | 0.0%         | 0.0%      | 0.0%         | 50.0%     |
|                                    | GR FT            |              |              |           |              | 0         |
|                                    | GR PT            |              |              |           |              | 0         |
|                                    | GR % FT          | 0.0%         | 0.0%         | 0.0%      | 0.0%         | 0.0%      |
| Design                             | UG FT            | 31           | 28           | 27        | 31           | 26        |
|                                    | UG PT            | 9            | 11           | 13        | 14           | 13        |
|                                    | UG % FT          | 77.5%        | 71.8%        | 67.5%     | 68.9%        | 66.7%     |
|                                    | GR FT            | 6            | 10           | 10        | 11           | 17        |
|                                    | GR PT            | 0            | 0            | 0         | 0            | 0         |
|                                    | GR % FT          | 100.0%       | 100.0%       | 100.0%    | 100.0%       | 100.0%    |
| Music                              | UG FT            | 136          | 151          | 145       | 135          | 150       |
|                                    | UG PT            | 113          | 89           | 103       | 93           | 82        |
|                                    | UG % FT          | 54.6%        | 62.9%        | 58.5%     | 59.2%        | 64.7%     |
|                                    | GR FT            | 20           | 23           | 30        | 37           | 35        |
|                                    | GR PT            | 5            | 4<br>95 20/  | 4         | 77.10        | 7         |
| Theatre Arts*                      | GR % FT<br>UG FT | 80.0%        | 85.2%        | 88.2%     | 77.1%        | 83.3%     |
| Theatre Arts                       | UG PT            |              |              |           |              | 3         |
|                                    | UG % FT          | 0.0%         | 0.0%         | 0.0%      | 0.0%         | 90.6%     |
|                                    | GR FT            | 0.070        | 0.070        | 0.070     | 0.070        | 70.070    |
|                                    | GR PT            |              |              |           |              | 0         |
|                                    | GR % FT          | 0.0%         | 0.0%         | 0.0%      | 0.0%         | 100.0%    |
| Theatre, Dance and Media Arts*     | UG FT            | 46           | 42           | 51        | 46           |           |
| ,                                  | UG PT            | 29           | 29           | 25        | 19           |           |
|                                    | UG % FT          | 61.3%        | 59.2%        | 67.1%     | 70.8%        | 0.0%      |
|                                    | GR FT            | 0            | 0            | 0         | 0            |           |
|                                    | GR PT            | 0            | 0            | 0         | 0            |           |
|                                    | GR % FT          | 0.0%         | 0.0%         | 0.0%      | 0.0%         | 0.0%      |
| CAMD - Totals                      | UG FT            | 259          | 269          | 272       | 257          | 267       |
|                                    | UG PT            | 188          | 165          | 169       | 154          | 184       |
|                                    | UG % FT          | 57.9%        | 62.0%        | 61.7%     | 62.5%        | 59.2%     |
|                                    | GR FT            | 36           | 35           | 45        | 53           | 61        |
|                                    | GR PT            | 5            | 6            | 4         | 13           | 8         |
| *Dec to section Decorated Theorem  | GR % FT          | 87.8%        | 85.4%        | 91.8%     | 80.3%        | 88.4%     |

<sup>\*</sup>Due to restructuring, Dance and Theatre Arts are now two separate departments.

| College of Business Administration    | 1                | Fall 2005 | Fall 2006   | Fall<br>2007 | Fall<br>2008 | Fall 2009  |
|---------------------------------------|------------------|-----------|-------------|--------------|--------------|------------|
| Accounting                            | UG FT            | 51        | 53          | 52           | 51           | 46         |
|                                       | UG PT            | 7         | 7           | 9            | 8            | 8          |
|                                       | UG % FT          | 87.9%     | 88.3%       | 85.2%        | 86.4%        | 85.2%      |
|                                       | GR FT            | 6         | 5           | 3            | 0            | 2          |
|                                       | GR PT            | 0         | 0           | 0            | 0            | 0          |
|                                       | GR % FT          | 100.0%    | 100.0%      | 100.0%       | 0.0%         | 0.0%       |
| Economics and International Business* | UG FT            | 34        | 40          | 43           | 43           | 38         |
|                                       | UG PT            | 8         | 8           | 10           | 11           | 12         |
|                                       | UG % FT          | 81.0%     | 83.3%       | 81.1%        | 79.6%        | 76.0%      |
|                                       | GR FT            | 7         | 3           | 2            | 0            | 0          |
|                                       | GR PT            | 1         | 0           | 0            | 0            | 0          |
| Tr.                                   | GR % FT          | 87.5%     | 100.0%      | 100.0%       | 0.0%         | 0.0%       |
| Finance*                              | UG FT            | 33        | 40          | 50           | 55           | 48         |
|                                       | UG PT            | 25        | 21          | 27           | 23           | 23         |
|                                       | UG % FT<br>GR FT | 56.9%     | 65.6%       | 64.9%<br>0   | 70.5%<br>0   | 67.6%<br>0 |
|                                       | GR PT            | 6         | 5<br>1      | 0            | 0            | 0          |
|                                       | GR % FT          | 85.7%     | 83.3%       | 0.0%         | 0.0%         | 0.0%       |
| General Business*                     | UG FT            | 34        | 34          | 0.070        | 0.070        | 0.070      |
| General Business                      | UG PT            | 13        | 14          |              |              |            |
|                                       | UG % FT          | 72.3%     | 70.8%       | 0.0%         | 0.0%         | 0.0%       |
|                                       | GR FT            | 3         | 9           |              |              |            |
|                                       | GR PT            | 0         | 2           |              |              |            |
|                                       | GR % FT          | 100.0%    | 81.8%       | 0.0%         | 0.0%         | 0.0%       |
| Information Systems and Operations    | UG FT            | 35        | 27          | 26           | 26           | 24         |
| Management                            | UG PT            | 9         | 12          | 9            | 12           | 13         |
|                                       | UG % FT          | 79.5%     | 69.2%       | 74.3%        | 68.4%        | 64.9%      |
|                                       | GR FT            | 3         | 1           | 1            | 0            | 0          |
|                                       | GR PT            | 0         | 0           | 0            | 0            | 0          |
|                                       | GR % FT          | 100.0%    | 100.0%      | 100.0%       | 0.0%         | 0.0%       |
| Management*                           | UG FT            | 40        | 34          | 45           | 39           | 26         |
|                                       | UG PT            | 11        | 15          | 14           | 14           | 20         |
|                                       | UG % FT          | 78.4%     | 69.4%       | 76.3%        | 73.6%        | 56.5%      |
|                                       | GR FT<br>GR PT   | 6         | 3 2         | 14<br>0      | 9<br>0       | 14<br>0    |
|                                       | GR % FT          | 100.0%    | 60.0%       | 100.0%       | 100.0%       | 100.0%     |
| Marketing*                            | UG FT            | 31        | 33          | 45           | 50           | 44         |
| iviaiketing                           | UG PT            | 3         | 2           | 11           | 10           | 14         |
|                                       | UG % FT          | 91.2%     | 94.3%       | 80.4%        | 83.3%        | 75.9%      |
|                                       | GR FT            | 3         | 2           | 1            | 0            | 1          |
|                                       | GR PT            | 0         | 0           | 0            | 0            | 0          |
|                                       | GR % FT          | 100.0%    | 100.0%      | 100.0%       | 0.0%         | 0.0%       |
| Military Science                      | UG FT            | 3         | 10          | 9            | 0            | 0          |
|                                       | UG PT            | 3         | 0           | 0            | 12           | 10         |
|                                       | UG % FT          | 50.0%     | 100.0%      | 100.0%       | 0.0%         | 0.0%       |
|                                       | GR FT            | 0         | 0           | 0            | 0            | 0          |
|                                       | GR PT            | 0         | 0           | 0            | 0            | 0          |
|                                       | GR % FT          | 0.0%      | 0.0%        | 0.0%         | 0.0%         | 0.0%       |
| CBA - Totals                          | UG FT            | 261       | 271         | 270          | 264          | 226        |
|                                       | UG PT            | 79        | 79          | 80           | 90           | 100        |
|                                       | UG % FT          | 76.8%     | 77.4%       | 77.1%        | 74.6%        | 69.3%      |
|                                       | GR FT            | 34        | 28          | 21           | 9            | 17         |
|                                       | GR PT            | 04.49/    | 5<br>94 99/ | 100.00/      | 100.00/      | 100.09/    |
|                                       | GR % FT          | 94.4%     | 84.8%       | 100.0%       | 100.0%       | 100.0%     |

<sup>\*</sup> Due to restructuring, General Business courses have been reassigned to the Economics, Marketing, Finance, and Management departments.

| <b>College of Education and Profession</b> | onal Studies     | Fall<br>2005 | Fall<br>2006 | Fall<br>2007 | Fall<br>2008 | Fall 2009   |
|--|------------------|--------------|--------------|--------------|--------------|-------------|
| Advanced Professional Services             | UG FT            | 6            | 4            | 3            | 5            | 4           |
|  | UG PT            | 1            | 3            | 3            | 3            | 3           |
|  | UG % FT          | 85.7%        | 57.1%        | 50.0%        | 62.5%        | 57.1%       |
|  | GR FT            | 13           | 17           | 17           | 18           | 23          |
|  | GR PT            | 9            | 4            | 6            | 9            | 2           |
|  | GR % FT          | 59.1%        | 81.0%        | 73.9%        | 66.7%        | 92.0%       |
| Curriculum and Instruction                 | UG FT            | 30           | 31           | 30           | 26           | 27          |
|  | UG PT            | 5            | 3            | 5            | 11           | 11          |
|  | UG % FT          | 85.7%        | 91.2%        | 85.7%        | 70.3%        | 71.1%       |
|  | GR FT            | 18           | 24           | 24           | 30           | 22          |
|  | GR PT            | 01.00/       | 2            | 6            | 76.00        | 71.00/      |
| Harris Francisco de l'Ormico               | GR % FT          | 81.8%        | 92.3%        | 80.0%        | 76.9%        | 71.0%       |
| Human Environmental Services               | UG FT            | 35           | 36           | 29           | 35           | 35          |
|  | UG PT<br>UG % FT | 25           | 23           | 38           | 34<br>50.70/ | 35<br>50.0% |
|  | GR FT            | 58.3%        | 61.0%<br>6   | 43.3%        | 50.7%        | 50.0%       |
|  | GR PT            | 10<br>6      | 7            | 6<br>9       | 6<br>7       | 7           |
|  | GR % FT          | 62.5%        | 46.2%        | 40.0%        | 46.2%        | 56.3%       |
| Kinesiology and Health Studies             | UG FT            | 78           | 90           | 87           | 82           | 77          |
| Kinesiology and Teath Studies              | UG PT            | 66           | 57           | 56           | 62           | 62          |
|  | UG % FT          | 54.2%        | 61.2%        | 60.8%        | 56.9%        | 55.4%       |
|  | GR FT            | 6            | 9            | 9            | 10           | 18          |
|  | GR PT            | 1            | 0            | 3            | 0            | 0           |
|  | GR % FT          | 85.7%        | 100.0%       | 75.0%        | 100.0%       | 100.0%      |
| Occupational and Technology Education      | UG FT            | 43           | 36           | 45           | 48           | 49          |
| Occupational and Technology Education      | UG PT            | 4            | 12           | 7            | 7            | 17          |
|  | UG % FT          | 91.5%        | 75.0%        | 86.5%        | 87.3%        | 74.2%       |
|  | GR FT            | 32           | 27           | 23           | 30           | 32          |
|  | GR PT            | 4            | 10           | 8            | 6            | 7           |
|  | GR % FT          | 88.9%        | 73.0%        | 74.2%        | 83.3%        | 82.1%       |
| Professional Teachers Education            | UG FT            | 38           | 36           | 29           | 27           | 34          |
|  | UG PT            | 6            | 7            | 13           | 15           | 12          |
|  | UG % FT          | 86.4%        | 83.7%        | 69.0%        | 64.3%        | 73.9%       |
|  | GR FT            | 11           | 7            | 9            | 11           | 11          |
|  | GR PT            | 0            | 0            | 0            | 0            | 0           |
|  | GR % FT          | 100.0%       | 100.0%       | 100.0%       | 100.0%       | 100.0%      |
| Psychology                                 | UG FT            | 42           | 42           | 37           | 42           | 44          |
|  | UG PT            | 10           | 11           | 12           | 11           | 17          |
|  | UG % FT          | 80.8%        | 79.2%        | 75.5%        | 79.2%        | 72.1%       |
|  | GR FT            | 43           | 39           | 43           | 42           | 35          |
|  | GR PT            | 100.00/      | 100.00/      | 01.50        | 3            | 3           |
| Caracial Camaiana                          | GR % FT          | 100.0%       | 100.0%       | 91.5%        | 93.3%        | 92.1%       |
| Special Services                           | UG FT            | 28           | 27<br>10     | 27<br>12     | 31<br>12     | 27<br>15    |
|  | UG PT<br>UG % FT | 69 20/       |              | 69.2%        |              |             |
|  | GR FT            | 68.3%<br>23  | 73.0%<br>24  | 25           | 72.1%<br>28  | 64.3%<br>26 |
|  | GR PT            | 8            | 5            | 8            | 8            | 7           |
|  | GR % FT          | 74.2%        | 82.8%        | 75.8%        | 77.8%        | 78.8%       |
| CEPS - Totals                              | UG FT            | 300          | 302          | 287          | 296          | 297         |
|  | UG PT            | 130          | 126          | 146          | 155          | 172         |
|  | UG % FT          | 69.8%        | 70.6%        | 66.3%        | 65.6%        | 63.3%       |
|  | GR FT            | 156          | 153          | 156          | 175          | 176         |
|  | GR PT            | 32           | 28           | 44           | 42           | 35          |
|  | GR % FT          | 83.0%        | 84.5%        | 78.0%        | 80.6%        | 83.4%       |

| College of Liberal Arts                    |                  | Fall                | Fall                | Fall                | Fall                | Fall                |
|--|------------------|---------------------|---------------------|---------------------|---------------------|---------------------|
| 8  |                  | 2005                | 2006                | 2007                | 2008                | 2009                |
| English                                    | UG FT            | 89                  | 89                  | 87                  | 91                  | 90                  |
|  | UG PT            | 108                 | 92                  | 101                 | 95                  | 96                  |
|  | UG % FT          | 45.2%               | 49.2%               | 46.3%               | 48.9%               | 48.4%               |
|  | GR FT            | 47                  | 45                  | 37                  | 41                  | 51                  |
|  | GR PT            | 5                   | 4                   | 8                   | 3                   | 6                   |
|  | GR % FT          | 90.4%               | 91.8%               | 82.2%               | 93.2%               | 89.5%               |
| History and Geography                      | UG FT            | 52                  | 53                  | 55                  | 61                  | 56                  |
|  | UG PT            | 45                  | 45                  | 44                  | 36                  | 43                  |
|  | UG % FT          | 53.6%               | 54.1%               | 55.6%               | 62.9%               | 56.6%               |
|  | GR FT            | 16                  | 17                  | 20                  | 13                  | 22                  |
|  | GR PT            | 0                   | 3                   | 2                   | 0                   | 0                   |
|  | GR % FT          | 100.0%              | 85.0%               | 90.9%               | 100.0%              | 100.0%              |
| Humanities and Philosophy                  | UG FT            | 60                  | 54                  | 53                  | 63                  | 57                  |
|  | UG PT            | 44                  | 32                  | 46                  | 39                  | 38                  |
|  | UG % FT          | 57.7%               | 62.8%               | 53.5%               | 61.8%               | 60.0%               |
|  | GR FT            | 2                   | 0                   | 3                   | 0                   | 1                   |
|  | GR PT            | 0                   | 1                   | 0                   | 0                   | 0                   |
|  | GR % FT          | 100.0%              | 0.0%                | 100.0%              | 0.0%                | 0.0%                |
| Mass Coummunication                        | UG FT            | 103                 | 98                  | 85                  | 104                 | 104                 |
|  | UG PT            | 57                  | 62                  | 67                  | 53                  | 58                  |
|  | UG % FT          | 64.4%               | 61.3%               | 55.9%               | 66.2%               | 64.2%               |
|  | GR FT            | 0                   | 0                   | 0                   | 0                   | 0                   |
|  | GR PT            | 1                   | 0                   | 0                   | 0                   | 0                   |
|  | GR % FT          | 0.0%                | 0.0%                | 0.0%                | 0.0%                | 0.0%                |
| Modern Languages, Literature, and Cultural |                  | 28                  | 30                  | 31                  | 34                  | 32                  |
| Studies                                    | UG PT            | 34                  | 36                  | 37                  | 35                  | 38                  |
|  | UG % FT          | 45.2%               | 45.5%               | 45.6%               | 49.3%               | 45.7%               |
|  | GR FT            | 2                   | 2                   | 2                   | 2                   | 3                   |
|  | GR PT            | 0                   | 0                   | 1                   | 0                   | 0                   |
|  | GR % FT          | 100.0%              | 100.0%              | 66.7%               | 100.0%              | 100.0%              |
| Political Science                          | UG FT            | 38                  | 41                  | 39                  | 40                  | 41                  |
|  | UG PT            | 28                  | 26                  | 30                  | 24                  | 22                  |
|  | UG % FT          | 57.6%               | 61.2%               | 56.5%               | 62.5%               | 65.1%               |
|  | GR FT            | 12                  | 10                  | 11                  | 9                   | 12                  |
|  | GR PT            | 1 02 204            | 3                   | 1                   | 3                   | 1                   |
|  | GR % FT          | 92.3%               | 76.9%               | 91.7%               | 75.0%               | 92.3%               |
| Sociology, Criminal Justice, and Substance | UG FT            | 52                  | 48                  | 46                  | 54                  | 59                  |
| Abuse Studies                              | UG PT            | 36                  | 36                  | 36                  | 34                  | 34                  |
|  | UG % FT<br>GR FT | 59.1%               | 57.1%               | 56.1%               | 61.4%<br>17         | 63.4%<br>18         |
|  | -                | 16                  | 13                  | 14<br>9             | _                   |                     |
|  | GR PT            | 72.70               | 7<br>65 00/         |                     | 91.00/              | 5<br>79.20/         |
| CLA - Totals                               | GR % FT<br>UG FT | 72.7%<br><b>422</b> | 65.0%<br><b>413</b> | 60.9%<br><b>396</b> | 81.0%<br><b>447</b> | 78.3%<br><b>439</b> |
| CLA - Totals                               | UG PT            | 352                 | 329                 | 361                 | 316                 | 439<br>329          |
|  | UG % FT          | 54.5%               | 55.7%               | 52.3%               | 58.6%               | 57.2%               |
|  | GR FT            | 95                  | 55.7%<br>87         | 54.5%<br>87         | 58.6%<br>82         | 107                 |
|  |                  | 13                  | 18                  | 21                  |                     |                     |
|  | GR PT            | 88.0%               | 82.9%               | 80.6%               | 10<br>89.1%         | 12<br>89.9%         |
|  | GR % FT          | 00.0%               | 04.9%               | 00.0%               | 09.1%               | 09.9%               |

| College of Mathematics and | Science | Fall 2005 | Fall<br>2006 | Fall 2007 | Fall 2008 | Fall 2009 |
|----------------------------|---------|-----------|--------------|-----------|-----------|-----------|
| Biology                    | UG FT   | 76        | 80           | 98        | 80        | 77        |
|                            | UG PT   | 73        | 53           | 68        | 70        | 71        |
|                            | UG % FT | 51.0%     | 60.2%        | 59.0%     | 53.3%     | 52.0%     |
|                            | GR FT   | 17        | 11           | 13        | 17        | 15        |
|                            | GR PT   | 2         | 3            | 1         | 3         | 2         |
|                            | GR % FT | 89.5%     | 78.6%        | 92.9%     | 85.0%     | 88.2%     |
| Chemistry                  | UG FT   | 57        | 60           | 60        | 60        | 55        |
|                            | UG PT   | 12        | 19           | 23        | 25        | 26        |
|                            | UG % FT | 82.6%     | 75.9%        | 72.3%     | 70.6%     | 67.9%     |
|                            | GR FT   | 6         | 6            | 8         | 8         | 0         |
|                            | GR PT   | 1         | 1            | 3         | 3         | 0         |
|                            | GR % FT | 85.7%     | 85.7%        | 72.7%     | 72.7%     | 0.0%      |
| Computer Science           | UG FT   | 39        | 39           | 34        | 36        | 32        |
|                            | UG PT   | 15        | 6            | 6         | 5         | 5         |
|                            | UG % FT | 72.2%     | 86.7%        | 85.0%     | 87.8%     | 86.5%     |
|                            | GR FT   | 4         | 4            | 3         | 3         | 3         |
|                            | GR PT   | 0         | 0            | 0         | 0         | 0         |
|                            | GR % FT | 100.0%    | 100.0%       | 100.0%    | 100.0%    | 100.0%    |
| Engineering and Physics    | UG FT   | 50        | 57           | 55        | 58        | 62        |
|                            | UG PT   | 28        | 28           | 30        | 26        | 25        |
|                            | UG % FT | 64.1%     | 67.1%        | 64.7%     | 69.0%     | 71.3%     |
|                            | GR FT   | 3         | 6            | 3         | 4         | 7         |
|                            | GR PT   | 1         | 0            | 1         | 0         | 1         |
|                            | GR % FT | 75.0%     | 100.0%       | 75.0%     | 100.0%    | 87.5%     |
| Funeral Sciences           | UG FT   | 16        | 17           | 15        | 15        | 18        |
|                            | UG PT   | 7         | 7            | 7         | 7         | 8         |
|                            | UG % FT | 69.6%     | 70.8%        | 68.2%     | 68.2%     | 69.2%     |
|                            | GR FT   | 0         | 0            | 0         | 0         | 0         |
|                            | GR PT   | 0         | 0            | 0         | 0         | 0         |
|                            | GR % FT | 0.0%      | 0.0%         | 0.0%      | 0.0%      | 0.0%      |
| Mathematics and Statistics | UG FT   | 67        | 70           | 72        | 77        | 84        |
|                            | UG PT   | 33        | 28           | 33        | 30        | 28        |
|                            | UG % FT | 67.0%     | 71.4%        | 68.6%     | 72.0%     | 75.0%     |
|                            | GR FT   | 6         | 4            | 5         | 6         | 8         |
|                            | GR PT   | 2 75 00/  | 1            | 2         | 100.000   | 100.000   |
|                            | GR % FT | 75.0%     | 80.0%        | 71.4%     | 100.0%    | 100.0%    |
| Nursing                    | UG FT   | 44        | 55           | 59        | 72        | 72        |
|                            | UG PT   | 75.00     | 16           | 33        | 26        | 31        |
|                            | UG % FT | 75.9%     | 77.5%        | 64.1%     | 73.5%     | 69.9%     |
|                            | GR FT   | 0         | 1            | 1         | 1         | I         |
|                            | GR PT   | 2         | 50.00/       | 100.00/   | 100.00    | 100.00    |
| CMS - Totals               | GR % FT | 0.0%      | 50.0%        | 100.0%    | 100.0%    | 100.0%    |
| Civis - 1 otals            | UG FT   | 349       | 378          | 393       | 398       | 400       |
|                            | UG PT   | 182       | 157          | 200       | 189       | 194       |
|                            | UG % FT | 65.7%     | 70.7%        | 66.3%     | 67.8%     | 67.3%     |
|                            | GR FT   | 36        | 32           | 33        | 39        | 34        |
|                            | GR PT   | 91.90/    | 04.207       | 92.504    | 00.70     | 01.004    |
|                            | GR % FT | 81.8%     | 84.2%        | 82.5%     | 86.7%     | 91.9%     |

## SECTIONS TAUGHT BY FT/PT FACULTY

### UNIVERSITY OF CENTRAL OKLAHOMA

| Interdisciplinary Studies* |         | Fall | Fall | Fall | Fall | Fall  |
|----------------------------|---------|------|------|------|------|-------|
|                            |         | 2005 | 2006 | 2007 | 2008 | 2009  |
| Forensic Science Institute | UG FT   |      |      |      |      | 6     |
|                            | UG PT   |      |      |      |      | 3     |
|                            | UG % FT | 0.0% | 0.0% | 0.0% | 0.0% | 66.7% |
|                            | GR FT   |      |      |      |      | 16    |
|                            | GR PT   |      |      |      |      | 4     |
|                            | GR % FT | 0.0% | 0.0% | 0.0% | 0.0% | 80.0% |
| Leadership                 | UG FT   |      |      |      |      | 3     |
|                            | UG PT   |      |      |      |      | 13    |
|                            | UG % FT | 0.0% | 0.0% | 0.0% | 0.0% | 18.8% |
|                            | GR FT   |      |      |      |      | 0     |
|                            | GR PT   |      |      |      |      | 0     |
|                            | GR % FT | 0.0% | 0.0% | 0.0% | 0.0% | 0.0%  |
| First-Year Experience      | UG FT   |      |      |      |      | 3     |
|                            | UG PT   |      |      |      |      | 72    |
|                            | UG % FT | 0.0% | 0.0% | 0.0% | 0.0% | 4.0%  |
|                            | GR FT   |      |      |      |      | 0     |
|                            | GR PT   |      |      |      |      | 0     |
|                            | GR % FT | 0.0% | 0.0% | 0.0% | 0.0% | 0.0%  |
| IS - Totals                | UG FT   |      |      |      |      | 12    |
|                            | UG PT   |      |      |      |      | 88    |
|                            | UG % FT | 0.0% | 0.0% | 0.0% | 0.0% | 12.0% |
|                            | GR FT   |      |      |      |      | 16    |
|                            | GR PT   |      |      |      |      | 4     |
|                            | GR % FT | 0.0% | 0.0% | 0.0% | 0.0% | 80.0% |

<sup>\*</sup>Due to restructuring, university courses have been reassigned to Interdisciplinary Studies.

| College Totals                              |                  | Fall  | Fall       | Fall        | Fall   | Fall              |
|---|------------------|-------|------------|-------------|--------|-------------------|
| _   |                  | 2005  | 2006       | 2007        | 2008   | 2009              |
| College of Arts, Media, and Design          | UG FT            | 259   | 269        | 272         | 257    | 267               |
|   | UG PT            | 188   | 165        | 169         | 154    | 184               |
|   | UG % FT          | 57.9% | 62.0%      | 61.7%       | 62.5%  | 59.2%             |
|   | GR FT            | 36    | 35         | 45          | 53     | 61                |
|   | GR PT            | 5     | 6          | 4           | 13     | 8                 |
|   | GR % FT          | 87.8% | 85.4%      | 91.8%       | 80.3%  | 88.4%             |
| College of Business Administration          | UG FT            | 261   | 271        | 270         | 264    | 226               |
|   | UG PT            | 79    | 79         | 80          | 90     | 100               |
|   | UG % FT          | 76.8% | 77.4%      | 77.1%       | 74.6%  | 69.3%             |
|   | GR FT            | 34    | 28         | 21          | 9      | 17                |
|   | GR PT            | 2     | 5          | 0           | 0      | 0                 |
|   | GR % FT          | 94.4% | 84.8%      | 100.0%      | 100.0% | 100.0%            |
| College of Education and Professional       | UG FT            | 300   | 302        | 287         | 296    | 297               |
| Studies                                     | UG PT            | 130   | 126        | 146         | 155    | 172               |
|   | UG % FT          | 69.8% | 70.6%      | 66.3%       | 65.6%  | 63.3%             |
|   | GR FT            | 156   | 153        | 156         | 175    | 176               |
|   | GR PT            | 32    | 28         | 44          | 42     | 35                |
|   | GR % FT          | 83.0% | 84.5%      | 78.0%       | 80.6%  | 83.4%             |
| College of Liberal Arts                     | UG FT            | 422   | 413        | 396         | 447    | 439               |
|   | UG PT            | 352   | 329        | 361         | 316    | 329               |
|   | UG % FT          | 54.5% | 55.7%      | 52.3%       | 58.6%  | 57.2%             |
|   | GR FT            | 95    | 87         | 87          | 82     | 107               |
|   | GR PT            | 13    | 18         | 21          | 10     | 12                |
|   | GR % FT          | 88.0% | 82.9%      | 80.6%       | 89.1%  | 89.9%             |
| College of Mathematics and Science          | UG FT            | 349   | 378        | 393         | 398    | 400               |
|   | UG PT            | 182   | 157        | 200         | 189    | 194               |
|   | UG % FT          | 65.7% | 70.7%      | 66.3%       | 67.8%  | 67.3%             |
|   | GR FT            | 36    | 32         | 33          | 39     | 34                |
|   | GR PT            | 8     | 6          | 7           | 6      | 3                 |
| T. C. P. C. P.                              | GR % FT          | 81.8% | 84.2%      | 82.5%       | 86.7%  | 91.9%             |
| Interdisciplinary Studies                   | UG FT            |       |            |             |        | 12                |
|   | UG PT            | 0.00/ | 0.00/      | 0.00/       | 0.00/  | 88                |
|   | UG % FT<br>GR FT | 0.0%  | 0.0%       | 0.0%        | 0.0%   | 12.0%             |
|   | GR PT            |       |            |             |        | 16                |
|   | GR % FT          | 0.0%  | 0.0%       | 0.0%        | 0.0%   | 4<br><b>80.0%</b> |
| University Courses*                         | UG FT            | 5     | 13         | 0.0%        | 28     | 00.0%             |
| Oniversity Courses                          | UG PT            | 20    | 11         | 5<br>55     | 59     |                   |
|   | UG % FT          | 20.0% | 54.2%      | <b>5.2%</b> | 32.2%  |                   |
|   | GR FT            | 20.0% | 54.2%<br>0 | 5.2%<br>0   | 32.2%  |                   |
|   | GR PT            | 0     | 0          | 0           | 0      |                   |
|   | GR % FT          | 0.0%  | 0.0%       | 0.0%        | 0.0%   |                   |
| *Due to meeting tuning university courses h | GK 70 F I        | 0.0%  | 0.0%       | 0.0%        | U.U 70 |                   |

<sup>\*</sup>Due to restructuring, university courses have been reassigned to Interdisciplinary Studies.

| University Totals | UG FT   | 1,596 | 1,646 | 1,621 | 1,690 | 1,641 |
|-------------------|---------|-------|-------|-------|-------|-------|
|                   | UG PT   | 951   | 867   | 1,011 | 963   | 1,067 |
|                   | UG % FT | 62.7% | 65.5% | 61.6% | 63.7% | 60.6% |
|                   | GR FT   | 357   | 335   | 342   | 358   | 411   |
|                   | GR PT   | 60    | 63    | 76    | 71    | 62    |
|                   | GR % FT | 85.6% | 84.2% | 81.8% | 83.4% | 86.9% |

#### STUDENT CREDIT HOURS TAUGHT BY FT/PT FACULTY

### UNIVERSITY OF CENTRAL OKLAHOMA

### College of Arts, Media, and Design

| , ,                            | S                | Fall    | Fall    | Fall    | Fall            | Fall    |
|--------------------------------|------------------|---------|---------|---------|-----------------|---------|
|                                |                  | 2005    | 2006    | 2007    | 2008            | 2009    |
| Academy of Contemporary Music  | UG FT            |         |         |         |                 | 0       |
|                                | UG PT            |         |         |         |                 | 1,981   |
|                                | UG % FT          | 0.0%    | 0.0%    | 0.0%    | 0.0%            | 0.0%    |
|                                | GR FT            |         |         |         |                 | 0       |
|                                | GR PT            |         |         |         |                 | 0       |
|                                | GR % FT          | 0.0%    | 0.0%    | 0.0%    | 0.0%            | 0.0%    |
| Art                            | UG FT            | 1,169   | 1,312   | 1,502   | 1,174           | 1,200   |
|                                | UG PT            | 1,746   | 1,599   | 1,419   | 951             | 885     |
|                                | UG % FT          | 40.1%   | 45.1%   | 51.4%   | 55.2%           | 57.6%   |
|                                | GR FT            | 38      | 9       | 14      | 15              | 31      |
|                                | GR PT            | 0       | 6       | 0       | 6               | 3       |
|                                | GR % FT          | 100.0%  | 60.0%   | 100.0%  | 71.4%           | 91.2%   |
| Dance*                         | UG FT            |         |         |         |                 | 324     |
|                                | UG PT            |         |         |         |                 | 499     |
|                                | UG % FT          | 0.0%    | 0.0%    | 0.0%    | 0.0%            | 39.4%   |
|                                | GR FT            | 0.070   | 0.070   | 0.070   | 0.070           | 0       |
|                                | GR PT            |         |         |         |                 | 0       |
|                                | GR % FT          | 0.0%    | 0.0%    | 0.0%    | 0.0%            | 0.0%    |
| Design                         | UG FT            | 1,190   | 1,103   | 1,072   | 1,426           | 1,539   |
| Design                         | UG PT            | 525     | 568     | 665     | 871             | 869     |
|                                |                  | 69.4%   | 66.0%   | 61.7%   |                 |         |
|                                | UG % FT          |         |         |         | 62.1%           | 63.9%   |
|                                | GR FT            | 27      | 45      | 42      | 45              | 77      |
|                                | GR PT            | 100.00/ | 100.00/ | 100.00/ | 100.00/         | 100.00/ |
| Music                          | GR % FT<br>UG FT | 100.0%  | 100.0%  | 100.0%  | 100.0%<br>2,235 | 2,337   |
| iviusic                        | UG PT            | 1,198   | 1,395   | 1,268   | 1,182           | 1,108   |
|                                | UG % FT          | 57.3%   | 56.8%   | 60.7%   | 65.4%           | 67.8%   |
|                                | GR FT            | 58      | 79      | 112     | 213             | 194     |
|                                | GR PT            | 35      | 10      | 24      | 46              | 25      |
|                                | GR % FT          | 62.4%   | 88.8%   | 82.4%   | 82.2%           | 88.6%   |
| Theatre Arts*                  | UG FT            |         |         |         |                 | 1,274   |
|                                | UG PT            |         |         |         |                 | 132     |
|                                | UG % FT          | 0.0%    | 0.0%    | 0.0%    | 0.0%            | 90.6%   |
|                                | GR FT<br>GR PT   |         |         |         |                 | 6<br>0  |
|                                | GR 7 FT          | 0.0%    | 0.0%    | 0.0%    | 0.0%            | 0.0%    |
| Theatre, Dance and Media Arts* | UG FT            | 1,243   | 1,084   | 1,330   | 1,377           |         |
| ,                              | UG PT            | 1,048   | 1,078   | 715     | 585             |         |
|                                | UG % FT          | 54.3%   | 50.1%   | 65.0%   | 70.2%           | 0.0%    |
|                                | GR FT            | 0       | 0       | 0       | 0               |         |
|                                | GR PT            | 0       | 0       | 0       | 0               |         |
|                                | GR % FT          | 0.0%    | 0.0%    | 0.0%    | 0.0%            | 0.0%    |
| CAMD - Totals                  | UG FT            | 5,209   | 5,336   | 5,862   | 6,212           | 6,674   |
|                                | UG PT            | 4,517   | 4,640   | 4,067   | 3,589           | 5,474   |
|                                | UG % FT          | 53.6%   | 53.5%   | 59.0%   | 63.4%           | 54.9%   |
|                                | GR FT            | 123     | 133     | 168     | 273             | 308     |
|                                | GR PT            | 35      | 16      | 24      | 52              | 28      |
|                                | GR % FT          | 77.8%   | 89.3%   | 87.5%   | 84.0%           | 91.7%   |
|                                |                  | ,       |         | , 0     |                 | , 0     |

<sup>\*</sup>Due to restructuring, Dance and Theatre Arts are now two separate departments.

### STUDENT CREDIT HOURS TAUGHT BY FT/PT FACULTY

### UNIVERSITY OF CENTRAL OKLAHOMA

#### **College of Business Administration**

|  |                  | Fall<br>2005    | Fall<br>2006    | Fall<br>2007    | Fall<br>2008   | Fall<br>2009   |
|--|------------------|-----------------|-----------------|-----------------|----------------|----------------|
| Accounting                             | UG FT            | 4,539           | 4,506           | 4,479           | 4,305          | 4,386          |
|  | UG PT            | 786             | 708             | 756             | 708            | 666            |
|  | UG % FT          | 85.2%           | 86.4%           | 85.6%           | 85.9%          | 86.8%          |
|  | GR FT            | 135             | 87              | 24              | 0              | 27             |
|  | GR PT            | 0               | 0               | 0               | 0              | 0              |
|  | GR % FT          | 100.0%          | 100.0%          | 100.0%          | 0.0%           | 0.0%           |
| Economics and International Business   |                  | 2,979           | 3,032           | 3,902           | 4,119          | 3,693          |
|  | UG PT            | 861             | 957             | 1,050           | 1,242          | 1,263          |
|  | UG % FT          | 77.6%           | 76.0%           | 78.8%           | 76.8%          | 74.5%          |
|  | GR FT            | 117             | 81              | 6               | 0              | 0              |
|  | GR PT            | 07.50           | 100.00          | 0<br>100.0%     | 0 000          | 0.00/          |
| Finance*                               | GR % FT          | 97.5%           | 100.0%<br>3,590 |                 | 0.0%           | 0.0%           |
| Finance.                               | UG FT<br>UG PT   | 2,699           |                 | 4,557           | 4,443<br>1,899 | 3,925          |
|  | UG % FT          | 3,084<br>46.7%  | 1,803<br>66.6%  | 2,181<br>67.6%  | 70.1%          | 2,136<br>64.8% |
|  | GR FT            | 213             | 86              | 07.0%           | 70.170         | 04.6%          |
|  | GR PT            | 30              | 9               | 0               | 0              | 0              |
|  | GR % FT          | 87.7%           | 0.0%            | 0.0%            | 0.0%           | 0.0%           |
| General Business*                      | UG FT            | 3,450           | 2,688           |                 |                |                |
|  | UG PT            | 1,191           | 1,752           |                 |                |                |
|  | UG % FT          | 74.3%           | 60.5%           | 0.0%            | 0.0%           | 0.0%           |
|  | GR FT            | 156             | 609             |                 |                |                |
|  | GR PT            | 0               | 21              |                 |                |                |
|  | GR % FT          | 100.0%          | 96.7%           | 0.0%            | 0.0%           | 0.0%           |
| Information Systems and Operations     | UG FT            | 3,053           | 2,538           | 2,688           | 2,424          | 2,052          |
| Management                             | UG PT            | 813             | 1,091           | 747             | 993            | 979            |
|  | UG % FT          | 79.0%           | 69.9%           | 78.3%           | 70.9%          | 67.7%          |
|  | GR FT            | 147             | 27              | 1               | 0              | 0              |
|  | GR PT            | 100.00          | 100.00          | 100.00          | 0              | 0              |
| Management*                            | GR % FT<br>UG FT | 100.0%<br>3,713 | 100.0%<br>3,132 | 100.0%<br>3,622 | 0.0%<br>3,324  | 0.0%<br>2,106  |
| Tranagement                            | UG PT            | 1,035           | 1,182           | 1,398           | 1,126          | 1,898          |
|  | UG % FT          | 78.2%           | 72.6%           | 72.2%           | 74.7%          | 52.6%          |
|  | GR FT            | 240             | 129             | 1,196           | 1,200          | 1,960          |
|  | GR PT            | 0               | 60              | 0               | 0              | 0              |
|  | GR % FT          | 100.0%          | 68.3%           | 100.0%          | 100.0%         | 100.0%         |
| Marketing*                             | UG FT            | 3,558           | 3,603           | 4,653           | 4,512          | 3,693          |
|  | UG PT            | 708             | 288             | 912             | 918            | 1,002          |
|  | UG % FT          | 83.4%           | 92.6%           | 83.6%           | 83.1%          | 78.7%          |
|  | GR FT            | 117             | 90              | 9               | 0              | 1              |
|  | GR PT<br>GR % FT | 0<br>100.0%     | 0<br>100.0%     | 0<br>100.0%     | 0.0%           | 0.0%           |
| Military Science                       | UG FT            | 141             | 0               | 0               | 0.0%           | 0.0%           |
| many belefice                          | UG PT            | 124             | 340             | 268             | 233            | 272            |
|  | UG % FT          | 53.2%           | 100.0%          | 100.0%          | 100.0%         | 100.0%         |
|  | GR FT            | 0               | 0               | 0               | 0              | 0              |
|  | GR PT            | 0               | 0               | 0               | 0              | 0              |
|  | GR % FT          | 0.0%            | 0.0%            | 0.0%            | 0.0%           | 0.0%           |
| CBA - Totals                           | UG FT            | 24,132          | 23,089          | 23,901          | 23,127         | 19,855         |
|  | UG PT            | 8,602           | 8,121           | 7,312           | 7,119          | 8,216          |
|  | UG % FT          | 73.7%           | 74.0%           | 76.6%           | 76.5%          | 70.7%          |
|  | GR FT            | 1,125           | 1,109           | 1,236           | 1,200          | 1,988          |
|  | GR PT            | 33              | 90              | 0               | 0              | 0              |
| * Due to restructuring. General Busine | GR % FT          | 97.2%           | 92.5%           | 100.0%          | 100.0%         | 100.0%         |

<sup>\*</sup> Due to restructuring, General Business courses have been reassigned to the Economics, Marketing,

## STUDENT CREDIT HOURS TAUGHT BY FT/PT FACULTY UNIVERSITY OF CENTRAL OKLAHOMA

### **College of Education and Professional Studies**

| Advanced Professional Services  | UG FT<br>UG PT   | 282          | 104          |              |              |              |
|---------------------------------|------------------|--------------|--------------|--------------|--------------|--------------|
|                                 | UG PT            |              | 194          | 132          | 188          | 144          |
|                                 |                  | 50           | 148          | 148          | 150          | 148          |
|                                 | UG % FT          | 84.9%        | 56.7%        | 47.1%        | 55.6%        | 49.3%        |
|                                 | GR FT            | 562          | 821          | 1,037        | 906          | 1,137        |
|                                 | GR PT            | 430          | 246          | 321          | 411          | 99           |
|                                 | GR % FT          | 56.7%        | 76.9%        | 76.4%        | 68.8%        | 92.0%        |
| Curriculum and Instruction      | UG FT            | 1,632        | 1,710        | 1,574        | 1,443        | 1,636        |
|                                 | UG PT            | 181          | 163          | 224          | 668          | 552          |
|                                 | UG % FT          | 90.0%        | 91.3%        | 87.5%        | 68.4%        | 74.8%        |
|                                 | GR FT            | 144          | 416          | 328          | 492          | 456          |
|                                 | GR PT            | 180          | 24           | 187          | 195          | 344          |
|                                 | GR % FT          | 44.4%        | 94.5%        | 63.7%        | 71.6%        | 57.0%        |
| Human Environmental Services    | UG FT            | 2,906        | 2,643        | 2,134        | 2,350        | 2,252        |
|                                 | UG PT            | 2,266        | 2,388        | 2,983        | 2,811        | 2,635        |
|                                 | UG % FT          | 56.2%        | 52.5%        | 41.7%        | 45.5%        | 46.1%        |
|                                 | GR FT            | 129          | 101          | 136          | 147          | 181          |
|                                 | GR PT            | 197          | 237          | 206          | 196          | 184          |
|                                 | GR % FT          | 39.6%        | 29.9%        | 39.8%        | 42.9%        | 49.6%        |
| Kinesiology and Health Studies  | UG FT            | 5,805        | 6,390        | 6,596        | 5,566        | 5,263        |
|                                 | UG PT            | 3,653        | 3,124        | 2,818        | 3,436        | 3,966        |
|                                 | UG % FT          | 61.4%        | 67.2%        | 70.1%        | 61.8%        | 57.0%        |
|                                 | GR FT            | 151          | 195          | 223          | 232          | 318          |
|                                 | GR PT            | 39           | 6            | 0            | 0            | 0            |
|                                 | GR % FT          | 79.5%        | 97.0%        | 100.0%       | 100.0%       | 100.0%       |
| Occupational and Technology     | UG FT            | 2,467        | 2,357        | 2,641        | 2,719        | 2,340        |
| Education                       | UG PT            | 218          | 579          | 337          | 356          | 787          |
|                                 | UG % FT          | 91.9%        | 80.3%        | 88.7%        | 88.4%        | 74.8%        |
|                                 | GR FT            | 807          | 699          | 769          | 854          | 730          |
|                                 | GR PT            | 76           | 225          | 234          | 134          | 118          |
|                                 | GR % FT          | 91.4%        | 75.6%        | 76.7%        | 86.4%        | 86.1%        |
| Professional Teachers Education | UG FT            | 3,112        | 2,423        | 2,166        | 1,995        | 2,470        |
|                                 | UG PT            | 1,173        | 1,382        | 1,264        | 1,495        | 1,480        |
|                                 | UG % FT<br>GR FT | 72.6%<br>544 | 63.7%<br>414 | 63.1%<br>552 | 57.2%<br>703 | 62.5%<br>750 |
|                                 | GR PT            | 0            | 0            | 0            | 0            | 0            |
|                                 | GR % FT          | 100.0%       | 100.0%       | 100.0%       | 100.0%       | 100.0%       |
| Psychology                      | UG FT            | 4,974        | 4,853        | 4,211        | 3,990        | 3,856        |
|                                 | UG PT            | 2,322        | 1,910        | 1,968        | 1,968        | 2,427        |
|                                 | UG % FT          | 68.2%        | 71.8%        | 68.2%        | 67.0%        | 61.4%        |
|                                 | GR FT            | 876          | 993          | 1,025        | 965          | 1,064        |
|                                 | GR PT            | 100.0%       | 3<br>99.7%   | 43<br>96.0%  | 118<br>89.1% | 86<br>92.5%  |
| Special Services                | GR % FT<br>UG FT | 1,642        | 1,793        | 1,828        | 1,846        | 1,552        |
| Special Services                | UG PT            | 671          | 439          | 584          | 593          | 909          |
|                                 | UG % FT          | 71.0%        | 80.3%        | 75.8%        | 75.7%        | 63.1%        |
|                                 | GR FT            | 498          | 547          | 521          | 606          | 602          |
|                                 | GR PT            | 113          | 82           | 96           | 115          | 169          |
|                                 | GR % FT          | 81.5%        | 87.0%        | 84.4%        | 84.0%        | 78.1%        |
| CEPS - Totals                   | UG FT            | 22,820       | 22,363       | 21,282       | 20,097       | 19,513       |
|                                 | UG PT            | 10,534       | 10,133       | 10,326       | 11,477       | 12,904       |
|                                 | UG % FT          | 68.4%        | 68.8%        | 67.3%        | 63.7%        | 60.2%        |
|                                 | GR FT            | 3,711        | 4,186        | 4,591        | 4,905        | 5,238        |
|                                 | GR PT            | 1,035        | 823          | 1,087        | 1,169        | 1,000        |
|                                 | GR % FT          | 78.2%        | 83.6%        | 80.9%        | 80.8%        | 84.0%        |

### STUDENT CREDIT HOURS TAUGHT BY FT/PT FACULTY

#### UNIVERSITY OF CENTRAL OKLAHOMA

### College of Liberal Arts

|         | Fall 2005   | Fall 2006  | Fall 2007   | Fall<br>2008  | Fall<br>2009   |
|---------|---|--|---|---|--|
| UG FT   | 4,800   | 4,906  | 5,361   | 5,006   | 4,983  |
| UG PT   | 7,283   | 6,054  | 5,682   | 6,174   | 6,315  |
| UG % FT | 39.7%   | 44.8%  | 48.5%   | 44.8%   | 44.1%  |
| GR FT   | 500   | 504  | 446   | 589   | 632  |
| GR PT   | 54  | 19   | 72  | 36  | 57   |
| GR % FT | 90.3%   | 96.4%  | 86.1%   | 94.2%   | 91.7%  |
| UG FT   | 4,774   | 4,698  | 4,506   | 4,297   | 4,507  |
| UG PT   | 4,845   | 4,983  | 4,497   | 3,990   | 4,377  |
| UG % FT | 49.6%   | 48.5%  | 50.0%   | 51.9%   | 50.7%  |
| GR FT   | 168   | 129  | 181   | 157   | 236  |
| GR PT   | 0   | 30   | 3   | 0   | 0  |
| GR % FT | 100.0%  | 81.1%  | 98.4%   | 100.0%  | 100.0%   |
| UG FT   | 5,840   | 6,214  | 4,997   | 4,308   | 4,405  |
| UG PT   | 4,893   | 3,546  | 4,377   | 3,645   | 3,420  |
| UG % FT | 54.4%   | 63.7%  | 53.3%   | 54.2%   | 56.3%  |
| GR FT   | 6   | 6  | 15  | 0   | 6  |
| GR PT   | 0   | 0  | 0   | 0   | 0  |
| GR % FT | 100.0%  | 100.0%   | 100.0%  | 0.0%  | 0.0%   |
| UG FT   | 7,066   | 5,848  | 5,526   | 6,019   | 5,703  |
| UG PT   | 4,215   | 4,719  | 4,079   | 3,555   | 3,632  |
|         | <i>'</i>  |  |   |   | 61.1%  |
|         |   |  |   | 0   | 0  |
|         |   | -  | -   | 0   | 0  |
| _       | -   | -  | -   |   | 0.0%   |
| UG FT   | 1,780   | 1,825  | 1,908   | 1,835   | 1,833  |
| UG PT   | 2,818   | 3,312  | 2,834   | 2,810   | 3,363  |
| UG % FT | 38.7%   | 35.5%  | 40.2%   | 39.5%   | 35.3%  |
| GR FT   | 12  | 12   | 18  | 21  | 15   |
|         |   |  |   |   | 0  |
| 1       |   |  |   |   | 100.0%   |
|         |   |  |   | -   | 2,871  |
|         |   |  |   |   | 2,154<br>57.1%   |
|         |   |  |   |   | 177  |
| GR PT   | 12  | 147  | 63  | 75  | 45   |
| GR % FT | 88.9%   | 26.1%  | 51.2%   | 40.5%   | 79.7%  |
| UG FT   | 3,503   | 3,340  | 3,441   | 3,523   | 3,908  |
| UG PT   | 3,088   | 3,260  | 2,817   | 2,968   | 2,950  |
| UG % FT | 53.1%   | 50.6%  | 55.0%   | 54.3%   | 57.0%  |
| GR FT   | 203   | 191  | 151   | 243   | 273  |
| GR PT   | 81  | 105  | 105   | 45  | 132  |
|         |   |  |   | 84.4%   | 67.4%  |
| UG FT   | 30,361  | 30,083   | 28,678  | 27,887  | 28,210   |
| UG PT   | 30,235  | 28,418   | 26,758  | 25,427  | 26,211   |
| UG % FT | 50.1%   | 51.4%  |   |   | 51.8%  |
|         |   |  |   |   | 1,339  |
| GR PT   | 150   | 301  | 243   | 156   | 234  |
|         |   | 001  |   |   |  |
|         | UG PT UG % FT GR FT GR % FT UG PT UG % FT GR PT GR % FT UG FT UG PT UG % FT GR FT GR PT GR % FT UG PT UG % FT UG PT UG FT UG PT UG FT UG PT UG FT UG PT UG FT | UG FT       4,800         UG PT       7,283         UG W FT       39.7%         GR FT       500         GR PT       54         GR W FT       90.3%         UG FT       4,774         UG PT       4,845         UG W FT       49.6%         GR FT       108         GR PT       0         GR W FT       100.0%         UG PT       4,893         UG W FT       54.4%         GR FT       6         GR PT       0         GR W FT       100.0%         UG FT       7,066         UG PT       4,215         UG W FT       62.6%         GR FT       0         GR PT       3         GR FT       0.0%         UG FT       1,780         UG PT       2,818         UG W FT       38.7%         GR FT       0         GR FT       100.0%         UG FT       3,093         UG W FT       30,93         UG W FT       45.7%         GR FT       96         GR PT       12         GR W FT | LUG FT         4,800         4,906           UG PT         7,283         6,054           UG W FT         39.7%         44.8%           GR FT         500         504           GR PT         54         19           GR W FT         90.3%         96.4%           UG FT         4,774         4,698           UG PT         4,845         4,983           UG W FT         49.6%         48.5%           GR FT         168         129           GR PT         0         30           GR W FT         100.0%         81.1%           UG FT         5,840         6,214           UG PT         4,893         3,546           UG W FT         54.4%         63.7%           GR FT         0         0           GR FT         0         0           GR FT         100.0%         100.0%           UG FT         7,066         5,848           UG PT         4,215         4,719           UG W FT         62.6%         55.3%           GR FT         0         0           GR FT         0         0           GR FT         0.0% | UG FT         4,800         4,906         5,361           UG PT         7,283         6,054         5,682           UG % FT         39.7%         44.8%         48.5%           GR FT         500         504         446           GR PT         54         19         72           GR % FT         90.3%         96.4%         86.1%           UG FT         4,774         4,698         4,506           UG PT         4,845         4,983         4,497           UG % FT         49.6%         48.5%         50.0%           GR FT         108         129         181           GR PT         0         30         3           GR FT         100.0%         81.1%         98.4%           UG FT         4,845         4,983         4,497           UG FT         4,893         3,546         4,377           UG FT         4,893         3,546         4,377           UG % FT         64.4%         63.7%         53.3%           GR FT         0         0         0           GR FT         100.0%         100.0%         100.0%           UG FT         7,066         5,848 | UG FT         4,800         4,906         5,361         5,006           UG FT         7,283         6,054         5,682         6,174           UG FT         39.7%         44.8%         48.5%         44.8%           GR FT         500         504         446         589           GR PT         54         19         72         36           GR FT         90.3%         96.4%         86.1%         94.2%           UG FT         4,774         4,698         4,506         4,297           UG PT         4,845         4,983         4,497         3,990           UG W FT         49.6%         48.5%         50.0%         51.9%           GR FT         168         129         181         157           GR PT         0         30         3         0           GR FT         100.0%         81.1%         98.4%         100.0%           UG FT         4,893         3,546         4,377         3,645           UG FT         5840         62.14         4,997         4,308           UG FT         5840         63.7%         53.3%         54.2%           GR FT         0         0 |

## STUDENT CREDIT HOURS TAUGHT BY FT/PT FACULTY UNIVERSITY OF CENTRAL OKLAHOMA

### **College of Mathematics and Science**

|                            |                | Fall<br>2005 | Fall<br>2006  | Fall<br>2007 | Fall<br>2008 | Fall<br>2009 |
|----------------------------|----------------|--------------|---------------|--------------|--------------|--------------|
| Biology                    | UG FT          | 5,292        | 6,370         | 5,942        | 6,270        | 6,435        |
| 23                         | UG PT          | 5,919        | 4,600         | 5,369        | 5,189        | 4,880        |
|                            | UG % FT        | 47.2%        | 58.1%         | 52.5%        | 54.7%        | 56.9%        |
|                            | GR FT          | 92           | 77            | 70           | 94           | 69           |
|                            | GR PT          | 0            | 3             | 4            | 11           | 4            |
|                            | GR % FT        | 100.0%       | 96.3%         | 94.6%        | 89.5%        | 94.5%        |
| Chemistry                  | UG FT          | 3,672        | 3,511         | 3,402        | 3,492        | 3,317        |
| •                          | UG PT          | 673          | 1,104         | 1,254        | 1,457        | 1,366        |
|                            | UG % FT        | 84.5%        | 76.1%         | 73.1%        | 70.6%        | 70.8%        |
|                            | GR FT          | 73           | 81            | 130          | 98           | 0            |
|                            | GR PT          | 90           | 45            | 81           | 78           | 0            |
|                            | GR % FT        | 44.8%        | 64.3%         | 61.6%        | 55.7%        | 0.0%         |
| Computer Science           | UG FT          | 2,072        | 2,133         | 1,749        | 1,723        | 1,576        |
| •                          | UG PT          | 1,038        | 311           | 345          | 288          | 267          |
|                            | UG % FT        | 66.6%        | 87.3%         | 83.5%        | 85.7%        | 85.5%        |
|                            | GR FT          | 39           | 75            | 18           | 33           | 24           |
|                            | GR PT          | 0            | 0             | 0            | 0            | 0            |
|                            | GR % FT        | 100.0%       | 100.0%        | 100.0%       | 100.0%       | 100.0%       |
| Engineering and Physics    | UG FT          | 2,916        | 2,977         | 3,135        | 3,781        | 3,408        |
|                            | UG PT          | 1,936        | 1,971         | 1,708        | 804          | 1,724        |
|                            | UG % FT        | 60.1%        | 60.2%         | 64.7%        | 82.5%        | 66.4%        |
|                            | GR FT          | 37           | 33            | 14           | 42           | 39           |
|                            | GR PT          | 21           | 0             | 9            | 0            | 3            |
|                            | GR % FT        | 63.8%        | 100.0%        | 60.9%        | 100.0%       | 92.9%        |
| Funeral Sciences           | UG FT          | 1,103        | 1,073         | 1,169        | 935          | 922          |
|                            | UG PT          | 514          | 395           | 187          | 336          | 305          |
|                            | UG % FT        | 68.2%        | 73.1%         | 86.2%        | 73.6%        | 75.1%        |
|                            | GR FT          | 0            | 0             | 0            | 0            | 0            |
|                            | GR PT          | 0            | 0             | 0            | 0            | 0            |
| Mathematics and Statistics | GR % FT        | 0.0%         | 0.0%<br>7,043 | 0.0%         | 0.0%         | 0.0%         |
| Wathematics and Statistics | UG FT          | 6,071        |               | 6,555        | 6,633        | 7,363        |
|                            | UG PT          | 3,039        | 2,244         | 2,871        | 3,084        | 2,883        |
|                            | UG % FT        | 66.6%        | 75.8%         | 69.5%        | 68.3%        | 71.9%        |
|                            | GR FT<br>GR PT | 46<br>12     | 90<br>0       | 129<br>0     | 162<br>0     | 169<br>0     |
|                            | GR % FT        | 79.3%        | 100.0%        | 100.0%       | 100.0%       | 100.0%       |
| Nursing                    | UG FT          | 2,335        | 2,921         | 3,252        | 3,614        | 3,547        |
| T (dishing                 | UG PT          | 332          | 43            | 0            | 0            | 47           |
|                            | UG % FT        | 87.6%        | 98.5%         | 100.0%       | 100.0%       | 98.7%        |
|                            | GR FT          | 0            | 36            | 69           | 48           | 48           |
|                            | GR PT          | 90           | 15            | 0            | 0            | 0            |
|                            | GR % FT        | 0.0%         | 70.6%         | 100.0%       | 100.0%       | 100.0%       |
| CMS - Totals               | UG FT          | 23,461       | 26,028        | 25,204       | 26,448       | 26,568       |
|                            | UG PT          | 13,451       | 10,668        | 11,734       | 11,158       | 11,472       |
|                            | UG % FT        | 63.6%        | 70.9%<br>392  | 68.2%        | 70.3%        | 69.8%        |
|                            | GR FT<br>GR PT | 287<br>213   | 63            | 430<br>94    | 477<br>89    | 349          |
|                            | GR % FT        | 57.4%        | 86.2%         | 82.1%        | 84.3%        | 98.0%        |
|                            | OR /0 F1       | J1.7/0       | 00.2 /0       | 02.1 /0      | 07.3 /0      | 70.0 /0      |

### STUDENT CREDIT HOURS TAUGHT BY FT/PT FACULTY

#### UNIVERSITY OF CENTRAL OKLAHOMA

#### **Interdisciplinary Studies\***

|                            |         | Fall | Fall | Fall | Fall | Fall  |
|----------------------------|---------|------|------|------|------|-------|
|                            |         | 2005 | 2006 | 2007 | 2008 | 2009  |
| Forensic Science Institute | UG FT   |      |      |      |      | 95    |
|                            | UG PT   |      |      |      |      | 186   |
|                            | UG % FT | 0.0% | 0.0% | 0.0% | 0.0% | 33.8% |
|                            | GR FT   |      |      |      |      | 180   |
|                            | GR PT   |      |      |      |      | 44    |
|                            | GR % FT | 0.0% | 0.0% | 0.0% | 0.0% | 80.4% |
| Leadership                 | UG FT   |      |      |      |      | 66    |
|                            | UG PT   |      |      |      |      | 622   |
|                            | UG % FT | 0.0% | 0.0% | 0.0% | 0.0% | 9.6%  |
|                            | GR FT   |      |      |      |      | 0     |
|                            | GR PT   |      |      |      |      | 0     |
|                            | GR % FT | 0.0% | 0.0% | 0.0% | 0.0% | 0.0%  |
| First Year Experience      | UG FT   |      |      |      |      | 132   |
|                            | UG PT   |      |      |      |      | 2,809 |
|                            | UG % FT | 0.0% | 0.0% | 0.0% | 0.0% | 4.5%  |
|                            | GR FT   |      |      |      |      | 0     |
|                            | GR PT   |      |      |      |      | 0     |
|                            | GR % FT | 0.0% | 0.0% | 0.0% | 0.0% | 0.0%  |
| IS - Totals                | UG FT   |      |      |      |      | 293   |
|                            | UG PT   |      |      |      |      | 3,617 |
|                            | UG % FT | 0.0% | 0.0% | 0.0% | 0.0% | 7.5%  |
|                            | GR FT   |      |      |      |      | 180   |
|                            | GR PT   |      |      |      |      | 44    |
|                            | GR % FT | 0.0% | 0.0% | 0.0% | 0.0% | 80.4% |

<sup>\*</sup>Due to restructuring, university courses have been reassigned to Interdisciplinary Studies.

### STUDENT CREDIT HOURS TAUGHT BY FT/PT FACULTY

### UNIVERSITY OF CENTRAL OKLAHOMA

### **College Totals**

| Conege Totals                      |         | Fall   | Fall   | Fall   | Fall   | Fall   |
|------------------------------------|---------|--------|--------|--------|--------|--------|
|                                    |         | 2005   | 2006   | 2007   | 2008   | 2009   |
| College of Arts, Media, and Design | UG FT   | 5,209  | 5,336  | 5,862  | 6,212  | 6,674  |
|                                    | UG PT   | 4,517  | 4,640  | 4,067  | 3,589  | 5,474  |
|                                    | UG % FT | 53.6%  | 53.5%  | 59.0%  | 63.4%  | 54.9%  |
|                                    | GR FT   | 123    | 133    | 168    | 273    | 308    |
|                                    | GR PT   | 35     | 16     | 24     | 52     | 28     |
|                                    | GR % FT | 77.8%  | 89.3%  | 87.5%  | 84.0%  | 91.7%  |
| College of Business Administration | UG FT   | 24,132 | 23,089 | 23,901 | 23,127 | 19,855 |
|                                    | UG PT   | 8,602  | 8,121  | 7,312  | 7,119  | 8,216  |
|                                    | UG % FT | 73.7%  | 74.0%  | 76.6%  | 76.5%  | 70.7%  |
|                                    | GR FT   | 1,125  | 1,109  | 1,236  | 1,200  | 1,988  |
|                                    | GR PT   | 33     | 90     | 0      | 0      | 0      |
|                                    | GR % FT | 97.2%  | 92.5%  | 100.0% | 100.0% | 100.0% |
| College of Education               | UG FT   | 22,820 | 22,363 | 21,282 | 20,097 | 19,513 |
| and Professional Studies           | UG PT   | 10,534 | 10,133 | 10,326 | 11,477 | 12,904 |
|                                    | UG % FT | 68.4%  | 68.8%  | 67.3%  | 63.7%  | 60.2%  |
|                                    | GR FT   | 3,711  | 4,186  | 4,591  | 4,905  | 5,238  |
|                                    | GR PT   | 1,035  | 823    | 1,087  | 1,169  | 1,000  |
|                                    | GR % FT | 78.2%  | 83.6%  | 80.9%  | 80.8%  | 84.0%  |
| College of Liberal Arts            | UG FT   | 30,361 | 30,083 | 28,678 | 27,887 | 28,210 |
|                                    | UG PT   | 30,235 | 28,418 | 26,758 | 25,427 | 26,211 |
|                                    | UG % FT | 50.1%  | 51.4%  | 51.7%  | 52.3%  | 51.8%  |
|                                    | GR FT   | 985    | 894    | 877    | 1,061  | 1,339  |
|                                    | GR PT   | 150    | 301    | 243    | 156    | 234    |
|                                    | GR % FT | 86.8%  | 74.8%  | 78.3%  | 87.2%  | 85.1%  |
| College of Mathematics and Science | UG FT   | 23,461 | 26,028 | 25,204 | 26,448 | 26,568 |
|                                    | UG PT   | 13,451 | 10,668 | 11,734 | 11,158 | 11,472 |
|                                    | UG % FT | 63.6%  | 70.9%  | 68.2%  | 70.3%  | 69.8%  |
|                                    | GR FT   | 287    | 392    | 430    | 477    | 349    |
|                                    | GR PT   | 213    | 63     | 94     | 89     | 7      |
|                                    | GR % FT | 57.4%  | 86.2%  | 82.1%  | 84.3%  | 98.0%  |
| Interdisciplinary Studies*         | UG FT   |        |        |        |        | 293    |
|                                    | UG PT   |        |        |        |        | 3,617  |
|                                    | UG % FT | 0.0%   | 0.0%   | 0.0%   | 0.0%   | 7.5%   |
|                                    | GR FT   |        |        |        |        | 180    |
|                                    | GR PT   |        |        |        |        | 44     |
|                                    | GR % FT | 0.0%   | 0.0%   | 0.0%   | 0.0%   | 80.4%  |
| University Courses*                | UG FT   | 246    | 146    | 327    | 122    |        |
|                                    | UG PT   | 888    | 1,100  | 2,660  | 2,726  |        |
|                                    | UG % FT | 21.7%  | 11.7%  | 10.9%  | 4.3%   | 0.0%   |
|                                    | GR FT   | 0      | 0      | 0      | 0      |        |
|                                    | GR PT   | 0      | 0      | 0      | 0      |        |
|                                    | GR % FT | 0.0%   | 0.0%   | 0.0%   | 0.0%   | 0.0%   |

<sup>\*</sup>Due to restructuring, university courses have been reassigned to Interdisciplinary Studies.

| University Totals | UG FT   | 106,229 | 107,045 | 105,254 | 103,893 | 101,113 |
|-------------------|---------|---------|---------|---------|---------|---------|
|                   | UG PT   | 68,227  | 63,080  | 62,857  | 61,496  | 67,894  |
|                   | UG % FT | 60.9%   | 62.9%   | 62.6%   | 62.8%   | 59.8%   |
|                   | GR FT   | 6,231   | 6,714   | 7,302   | 7,916   | 9,402   |
|                   | GR PT   | 1,466   | 1,293   | 1,448   | 1,466   | 1,313   |
|                   | GR % FT | 81.0%   | 83.9%   | 83.5%   | 84.4%   | 87.7%   |

#### College of Arts, Media, and Design

|                                 |           | Fall 2005 | Fall 2006 | Fall 2007 | Fall 2008 | Fall 2009 |
|---------------------------------|-----------|-----------|-----------|-----------|-----------|-----------|
| Academy of Contemporary Music   | Full-Time |           |           |           |           | 0         |
|                                 | Part-Time |           |           |           |           | 14        |
|                                 | FTE       |           |           |           |           | 6.1       |
| Art                             | Full-Time | 10        | 11        | 12        | 11        | 11        |
|                                 | Part-Time | 16        | 15        | 13        | 10        | 9         |
|                                 | FTE       | 18.3      | 18.3      | 17.8      | 16.4      | 15.8      |
| Dance*                          | Full-Time |           |           |           |           | 4         |
|                                 | Part-Time |           |           |           |           | 4         |
|                                 | FTE       |           |           |           |           | 6.1       |
| Design                          | Full-Time | 9         | 8         | 8         | 8         | 8         |
|                                 | Part-Time | 7         | 9         | 8         | 7         | 10        |
|                                 | FTE       | 10.8      | 10.3      | 10.9      | 10.9      | 11.4      |
| Music                           | Full-Time | 26        | 26        | 25        | 26        | 30        |
|                                 | Part-Time | 24        | 22        | 24        | 22        | 21        |
|                                 | FTE       | 35.3      | 36.3      | 35.5      | 37.7      | 39.7      |
| Theatre Arts*                   | Full-Time |           |           |           |           | 9         |
|                                 | Part-Time |           |           |           |           | 3         |
|                                 | FTE       |           |           |           |           | 9.6       |
| Theatre, Dance, and Media Arts* | Full-Time | 12        | 11        | 12        | 13        |           |
|                                 | Part-Time | 12        | 13        | 11        | 7         |           |
|                                 | FTE       | 16.9      | 15.8      | 15.2      | 16.1      |           |
| TOTAL                           | Full-Time | 57        | 56        | 57        | 58        | 62        |
|                                 | Part-Time | 59        | 59        | 56        | 46        | 61        |
|                                 | FTE       | 81.3      | 80.7      | 79.4      | 81.1      | 88.7      |

<sup>\*</sup>Due to restructuring, Dance and Theatre Arts are now two separate departments.

#### **College of Business Administration**

|                                       |           | Fall 2005 | Fall 2006 | Fall 2007 | Fall 2008 | Fall 2009 |
|---------------------------------------|-----------|-----------|-----------|-----------|-----------|-----------|
| Accounting                            | Full-Time | 14        | 13        | 13        | 13        | 13        |
|                                       | Part-Time | 4         | 4         | 4         | 4         | 4         |
|                                       | FTE       | 14.9      | 14.3      | 14.5      | 14.5      | 14.5      |
| Economics and International Business* | Full-Time | 10        | 10        | 13        | 13        | 13        |
|                                       | Part-Time | 4         | 4         | 5         | 6         | 8         |
|                                       | FTE       | 11.1      | 11.5      | 14.9      | 15.0      | 15.3      |
| Finance*                              | Full-Time | 9         | 10        | 14        | 14        | 14        |
|                                       | Part-Time | 16        | 11        | 17        | 15        | 13        |
|                                       | FTE       | 13.9      | 14.1      | 18.5      | 17.8      | 18.0      |
| General Business*                     | Full-Time | 9         | 10        |           |           |           |
|                                       | Part-Time | 6         | 7         |           |           |           |
|                                       | FTE       | 11.5      | 12.4      |           |           |           |
| Information Systems and Operations    | Full-Time | 11        | 9         | 10        | 10        | 10        |
| Management                            | Part-Time | 7         | 8         | 8         | 10        | 9         |
|                                       | FTE       | 13.1      | 11.2      | 11.6      | 12.7      | 12.0      |
| Management*                           | Full-Time | 10        | 10        | 12        | 13        | 11        |
|                                       | Part-Time | 7         | 8         | 8         | 7         | 12        |
|                                       | FTE       | 12.1      | 12.9      | 14.3      | 15.4      | 14.5      |
| Marketing*                            | Full-Time | 8         | 9         | 13        | 13        | 13        |
|                                       | Part-Time | 2         | 1         | 5         | 3         | 8         |
|                                       | FTE       | 8.6       | 9.4       | 14.5      | 14.7      | 15.7      |
| Military Science**                    | Full-Time | 4         | 6         | 5         | 5         | 4         |
|                                       | Part-Time | 0         | 1         | 2         | 0         | 0         |
|                                       | FTE       | 4.0       | 6.1       | 5.0       | 5.0       | 4.0       |
| TOTAL                                 | Full-Time | 75        | 77        | 80        | 81        | 78        |
|                                       | Part-Time | 46        | 44        | 49        | 45        | 54        |
|                                       | FTE       | 89.2      | 91.9      | 93.3      | 95.1      | 94.0      |

<sup>\*</sup> Due to restructuring, General Business courses have been reassigned to the Economics, Marketing, Finance, and Management departments.

<sup>\*\*</sup> Donated services, not paid from E & G funds

#### **College of Education and Professional Studies**

|                                       |           | Fall 2005 | Fall 2006 | Fall 2007 | Fall 2008 | Fall 2009 |
|---------------------------------------|-----------|-----------|-----------|-----------|-----------|-----------|
| Advanced Professional Services        | Full-Time | 6         | 8         | 8         | 8         | 9         |
|                                       | Part-Time | 9         | 6         | 7         | 9         | 4         |
|                                       | FTE       | 7.6       | 9.1       | 9.5       | 9.7       | 9.8       |
| Curriculum and Instruction            | Full-Time | 12        | 12        | 12        | 12        | 13        |
|                                       | Part-Time | 7         | 5         | 8         | 8         | 13        |
|                                       | FTE       | 13.2      | 12.7      | 13.4      | 14.9      | 16.0      |
| Human Environmental Sciences          | Full-Time | 8         | 8         | 7         | 8         | 8         |
|                                       | Part-Time | 16        | 12        | 20        | 19        | 20        |
|                                       | FTE       | 12.1      | 12.7      | 12.8      | 13.5      | 13.7      |
| Kinesiology and Health Studies        | Full-Time | 17        | 18        | 20        | 20        | 20        |
|                                       | Part-Time | 24        | 22        | 24        | 22        | 28        |
|                                       | FTE       | 23.7      | 25.3      | 25.1      | 26.6      | 28.0      |
| Occupational and Technology Education | Full-Time | 10        | 9         | 11        | 11        | 10        |
|                                       | Part-Time | 5         | 7         | 6         | 5         | 12        |
|                                       | FTE       | 10.9      | 10.6      | 12.3      | 12.9      | 12.6      |
| Professional Teacher Education        | Full-Time | 12        | 11        | 10        | 10        | 11        |
|                                       | Part-Time | 7         | 5         | 17        | 9         | 8         |
|                                       | FTE       | 14.8      | 13.1      | 14.3      | 12.0      | 12.9      |
| Psychology                            | Full-Time | 14        | 13        | 14        | 13        | 14        |
|                                       | Part-Time | 7         | 6         | 7         | 8         | 15        |
|                                       | FTE       | 15.9      | 15.1      | 16.2      | 16.8      | 18.2      |
| Special Services                      | Full-Time | 10        | 11        | 10        | 11        | 10        |
|                                       | Part-Time | 16        | 9         | 17        | 15        | 16        |
|                                       | FTE       | 14.1      | 13.5      | 14.3      | 15.3      | 14.3      |
| TOTAL                                 | Full-Time | 89        | 90        | 92        | 93        | 95        |
|                                       | Part-Time | 91        | 72        | 106       | 95        | 116       |
|                                       | FTE       | 112.3     | 112.1     | 117.9     | 121.7     | 125.5     |

### **College of Liberal Arts**

|   |           | Fall 2005 | Fall 2006 | Fall 2007 | Fall 2008 | Fall 2009 |
|---|-----------|-----------|-----------|-----------|-----------|-----------|
| English                                     | Full-Time | 25        | 25        | 26        | 25        | 25        |
|   | Part-Time | 34        | 26        | 28        | 28        | 28        |
|   | FTE       | 41.5      | 38.8      | 38.8      | 41.9      | 39.3      |
| History and Geography                       | Full-Time | 15        | 16        | 15        | 15        | 15        |
|   | Part-Time | 16        | 20        | 18        | 14        | 21        |
|   | FTE       | 22.7      | 24.8      | 22.7      | 24.0      | 23.2      |
| Humanities and Philosophy                   | Full-Time | 15        | 14        | 14        | 14        | 14        |
|   | Part-Time | 10        | 12        | 13        | 12        | 13        |
|   | FTE       | 22.9      | 19.8      | 20.9      | 22.3      | 21.4      |
| Mass Communication                          | Full-Time | 22        | 20        | 20        | 22        | 23        |
|   | Part-Time | 25        | 31        | 27        | 25        | 32        |
|   | FTE       | 32.2      | 30.9      | 30.3      | 33.6      | 33.3      |
| Modern Languages, Literatures, and Cultures | Full-Time | 7         | 8         | 8         | 8         | 8         |
|   | Part-Time | 18        | 18        | 17        | 20        | 21        |
|   | FTE       | 14.9      | 16.9      | 15.8      | 16.6      | 17.4      |
| Political Science                           | Full-Time | 10        | 10        | 12        | 10        | 10        |
|   | Part-Time | 16        | 13        | 14        | 13        | 19        |
|   | FTE       | 14.5      | 15.3      | 15.9      | 14.9      | 14.9      |
| Sociology, Criminal Justice, and Substance  | Full-Time | 11        | 11        | 12        | 14        | 14        |
| Abuse Studies                               | Part-Time | 17        | 18        | 20        | 22        | 18        |
|   | FTE       | 17.6      | 17.6      | 18.1      | 21.6      | 20.4      |
| TOTAL                                       | Full-Time | 105       | 104       | 107       | 108       | 109       |
|   | Part-Time | 136       | 138       | 137       | 134       | 152       |
|   | FTE       | 166.3     | 164.1     | 162.5     | 174.9     | 169.9     |

#### College of Mathematics and Science

|                            |           | Fall 2005 | Fall 2006 | Fall 2007 | Fall 2008 | Fall 2009 |
|----------------------------|-----------|-----------|-----------|-----------|-----------|-----------|
| Biology                    | Full-Time | 19        | 21        | 22        | 24        | 22        |
|                            | Part-Time | 21        | 15        | 18        | 21        | 24        |
|                            | FTE       | 31.1      | 30.9      | 33.0      | 35.7      | 32.5      |
| Chemistry                  | Full-Time | 15        | 16        | 17        | 14        | 14        |
|                            | Part-Time | 8         | 13        | 15        | 17        | 17        |
|                            | FTE       | 17.4      | 19.6      | 21.0      | 18.9      | 18.6      |
| Computer Science           | Full-Time | 10        | 9         | 9         | 9         | 9         |
|                            | Part-Time | 6         | 5         | 3         | 3         | 4         |
|                            | FTE       | 12.8      | 10.1      | 9.9       | 10.1      | 10.1      |
| Engineering and Physics    | Full-Time | 11        | 12        | 12        | 13        | 13        |
|                            | Part-Time | 8         | 9         | 11        | 7         | 11        |
|                            | FTE       | 13.8      | 15.3      | 15.2      | 16.1      | 16.5      |
| Funeral Services           | Full-Time | 4         | 4         | 4         | 4         | 4         |
|                            | Part-Time | 2         | 2         | 3         | 4         | 8         |
|                            | FTE       | 5.4       | 5.4       | 5.0       | 5.5       | 6.5       |
| Mathematics and Statistics | Full-Time | 17        | 19        | 18        | 19        | 21        |
|                            | Part-Time | 11        | 10        | 11        | 11        | 18        |
|                            | FTE       | 23.2      | 24.4      | 22.9      | 25.7      | 27.6      |
| Nursing                    | Full-Time | 13        | 14        | 16        | 17        | 18        |
|                            | Part-Time | 10        | 10        | 18        | 11        | 31        |
|                            | FTE       | 17.1      | 17.9      | 23.0      | 22.4      | 28.3      |
| TOTAL                      | Full-Time | 89        | 95        | 98        | 100       | 101       |
|                            | Part-Time | 66        | 64        | 79        | 74        | 113       |
|                            | FTE       | 120.8     | 123.6     | 130.0     | 134.4     | 140.1     |

### **Interdisciplinary Studies\***

|                            |           | Fall 2005 | Fall 2006 | Fall 2007 | Fall 2008 | Fall 2009 |
|----------------------------|-----------|-----------|-----------|-----------|-----------|-----------|
| Forensic Science Institute | Full-Time |           |           |           | 1         | 4         |
|                            | Part-Time |           |           |           | 0         | 1         |
|                            | FTE       |           |           |           | 1.0       | 4.1       |
| Leadership                 | Full-Time |           |           |           | 0         | 0         |
|                            | Part-Time |           |           |           | 0         | 5         |
|                            | FTE       |           |           |           | 0.6       | 0.9       |
| First Year Experience      | Full-Time |           |           |           | 0         | 0         |
|                            | Part-Time |           |           |           | 36        | 56        |
|                            | FTE       |           |           |           | 6.4       | 8.3       |
| TOTAL                      | Full-Time |           |           |           | 1         | 4         |
|                            | Part-Time |           |           |           | 36        | 62        |
|                            | FTE       |           |           |           | 8.0       | 13.3      |

<sup>\*</sup>Due to restructuring, university courses have been reassigned to Interdisciplinary Studies.

### **College Totals**

|   |           | Fall 2005 | Fall 2006 | Fall 2007 | Fall 2008 | Fall 2009 |
|---|-----------|-----------|-----------|-----------|-----------|-----------|
| College of Arts, Media, and Design            | Full-Time | 57        | 56        | 57        | 58        | 62        |
|   | Part-Time | 59        | 59        | 56        | 46        | 61        |
|   | FTE       | 81.3      | 80.7      | 79.4      | 81.1      | 88.7      |
| College of Business Administration            | Full-Time | 75        | 77        | 80        | 81        | 78        |
|   | Part-Time | 46        | 44        | 49        | 45        | 54        |
|   | FTE       | 89.2      | 91.9      | 93.3      | 95.1      | 94.0      |
| College of Education and Professional Studies | Full-Time | 89        | 90        | 92        | 93        | 95        |
|   | Part-Time | 91        | 72        | 106       | 95        | 116       |
|   | FTE       | 112.3     | 112.1     | 117.9     | 121.7     | 125.5     |
| College of Liberal Arts                       | Full-Time | 105       | 104       | 107       | 108       | 109       |
|   | Part-Time | 136       | 138       | 137       | 134       | 152       |
|   | FTE       | 166.3     | 164.1     | 162.5     | 174.9     | 169.9     |
| College of Mathematics and Science            | Full-Time | 89        | 95        | 98        | 100       | 101       |
|   | Part-Time | 66        | 64        | 79        | 74        | 113       |
|   | FTE       | 120.8     | 123.6     | 130.0     | 134.4     | 140.1     |
| Interdisciplinary Studies                     | Full-Time | 0         | 0         | 0         | 1         | 4         |
|   | Part-Time | 3         | 2         | 29        | 36        | 62        |
|   | FTE       | 0.9       | 1.1       | 4.3       | 8.0       | 13.3      |
| Total University                              | Full-Time | 415       | 422       | 434       | 441       | 449       |
|   | Part-Time | 401       | 379       | 456       | 430       | 558       |
|   | FTE       | 570.8     | 573.5     | 587.4     | 615.2     | 631.5     |

|   | Т т  | Fall 200 | 15       | I    | Fall 200 | 16      |     | Т       | all 200 | 17      | <u> </u> | Б        | all 200 | 0      |      | ī       | Fall 200 | n    | —    |
|---|------|----------|----------|------|----------|---------|-----|---------|---------|---------|----------|----------|---------|--------|------|---------|----------|------|------|
| Department                                |      |          | Bach Unk |      |          |         | Unk |         |         |         | nk       |          |         |        | Unk  |         |          |      | Unk  |
| Боригинен                                 | 2000 | ast      | Juen Cim | 2000 | 111450   | Suell . | O   | 2000    |         | Juen C. |          | 2000 1   | 1400 1  | - ueii | Cint | Doct    | ast I    | .uen | Cint |
| Arts, Media, and Design                   |      |          |          |      |          |         |     |         |         |         |          |          |         |        |      |         |          |      |      |
| Academy of Contemporary Music             |      |          |          |      |          |         |     |         |         |         |          |          |         |        |      | 0       | 0        | 0    | 0    |
| Art                                       | 3    | 7        | 0 0      | 3    | 8        | 0       | 0   | 4       | 8       | 0       | 0        | 4        | 7       | 0      | 0    | 4       | 7        | 0    | 0    |
| Dance                                     |      |          |          |      |          |         |     |         |         |         |          |          |         |        |      | 0       | 4        | 0    | 0    |
| Design                                    | 1    | 8        | 0 0      | 1    | 7        | 0       | 0   | 1       | 7       | 0       | 0        | 0        | 7       | 1      | 0    | 0       | 7        | 1    | 0    |
| Music                                     | 16   | 10       | 0 0      | 18   | 6        | 0       | 2   | 19      | 6       | 0       | 0        | 19       | 6       | 0      | 1    | 23      | 5        | 2    | 0    |
| Theatre Arts                              |      |          |          |      |          |         |     |         |         |         |          |          |         |        |      | 2       | 7        | 0    | 0    |
| Theatre, Dance, and Media Arts            | 2    | 10       | 0 0      | 2    | 9        | 0       | 0   | 2       | 10      | 0       | 0        | 2        | 11      | 0      | 0    | 0       | 0        | 0    | 0    |
| Total                                     | 22   | 35       | 0 0      | 24   | 30       | 0       | 2   | 26      | 31      | 0       | 0        | 25       | 31      | 1      | 1    | 29      | 30       | 3    | 0    |
| <b>Business Administration</b>            |      |          |          |      |          |         |     |         |         |         |          |          |         |        |      |         |          |      |      |
|   | 8    | 5        | 1 0      |      | 4        | 0       | 1   | 8       | 5       | 0       | 0        | 9        | 4       | 0      | 0    | 10      | 3        | 0    | 0    |
| Accounting                                |      |          |          |      |          |         |     |         |         |         |          |          |         |        |      | 10      |          |      |      |
| Economics and International Business      | 10   | 0        | 0 0      |      | 0        | 0       | 1   | 12      | 1       | 0       | 0        | 12       | 1       | 0      | 0    | 12      | 1        | 0    | 0    |
| Finance                                   | 6    | 3        | 0 0      |      | 6        | 0       | 0   | 10      | 4       | 0       | 0        | 10       | 4       | 0      | 0    | 10      | 4        | 0    | 0    |
| General Business                          | 8    | 1        | 0 0      |      | 3        | 0       | 0   | 0       | 0       | 0       | 0        | 0        | 0       | 0      | 0    | 0       | 0        | 0    | 0    |
| Info Sys and Operating Mgt                | 7    | 4        | 0 0      |      | 2        | 0       | 0   | 9       | 1       | 0       | 0        | 10       | 0       | 0      | 0    | 10      | 0        | 0    | 0    |
| Management                                | 4    | 6        | 0 0      |      | 5        | 0       | 1   | 7       | 5       | 0       | 0        | 9        | 4       | 0      | 0    | 10      | 1        | 0    | 0    |
| Marketing                                 | 6    | 2        | 0 0      |      | 3        | 0       | 1   | 7       | 6       | 0       | 0        | 7        | 6       | 0      | 0    | 8       | 5        | 0    | 0    |
| Military Science                          | 0    | 1        | 3 0      | +    | 0        | 5       | 0   | 0       | 1       | 4       | 0        | 0        | 1       | 4      | 0    | 0       | 1        | 1    | 2    |
| Total                                     | 49   | 22       | 4 0      | 44   | 24       | 5       | 4   | 53      | 23      | 4       | 0        | 57       | 20      | 4      | 0    | 60      | 15       | 1    | 2    |
| <b>Education and Professional Studies</b> |      |          |          |      |          |         |     |         |         |         |          |          |         |        |      |         |          |      |      |
| Advanced Professional Services            | 5    | 1        | 0 0      | 5    | 3        | 0       | 0   | 6       | 2       | 0       | 0        | 6        | 2       | 0      | 0    | 7       | 2        | 0    | 0    |
| Curriculum and Instruction                | 10   | 2        | 0 0      |      | 2        | 0       | 1   | 10      | 2       | 0       | 0        | 10       | 2       | 0      | 0    | 10      | 3        | 0    | 0    |
| Human Environmental Sciences              | 7    | 1        | 0 0      |      | 0        | 0       | 0   | 6       | 1       | 0       | 0        | 7        | 1       | 0      | 0    | 8       | 0        | 0    | 0    |
| Kinesiology and Health Studies            | 7    | 10       | 0 0      |      | 8        | 1       | 2   | 9       | 11      | 0       | 0        | 10       | 10      | 0      | 0    | 10      | 10       | 0    | 0    |
| Occupational and Technology Ed            | 6    | 4        | 0 0      |      | 3        | 0       | 0   | 6       | 5       | 0       | 0        | 6        | 5       | 0      | 0    | 6       | 4        | 0    | 0    |
| Professional Teacher Education            | 10   | 2        | 0 0      |      | <i>3</i> | 0       | 0   | 10      | 0       | 0       | 0        | 10       | 0       | 0      | 0    | 11      | 0        | 0    | 0    |
|   |      |          | 0 0      |      | 5        | 0       |     |         | 1       | 0       |          |          |         | 0      | 0    |         |          |      | 0    |
| Psychology                                | 10   | 4        |          |      |          |         | 0   | 13<br>9 | _       |         | 0        | 12       | 1       |        |      | 13      | 1        | 0    | 0    |
| Special Services Total                    | 64   | 25       | 0 0      | +    | 23       | 0       | 3   | 69      | 23      | 0       | 0        | 10<br>71 | 22      | 0      | 0    | 9<br>74 | 21       | 0    | 0    |
|   |      |          |          |      |          |         |     |         |         |         |          |          |         |        |      |         |          |      |      |
| Liberal Arts                              |      |          |          |      |          |         |     |         |         |         |          |          |         |        |      |         |          |      |      |
| English                                   | 20   | 5        | 0 0      | 19   | 5        | 1       | 0   | 18      | 8       | 0       | 0        | 18       | 7       | 0      | 0    | 18      | 7        | 0    | 0    |
| History and Geography                     | 14   | 1        | 0 0      | 14   | 1        | 0       | 1   | 14      | 1       | 0       | 0        | 13       | 2       | 0      | 0    | 15      | 0        | 0    | 0    |
| Humanities and Philosophy                 | 12   | 2        | 1 0      | 11   | 1        | 2       | 0   | 12      | 2       | 0       | 0        | 12       | 2       | 0      | 0    | 12      | 2        | 0    | 0    |
| Mass Communications                       | 14   | 7        | 1 0      | 14   | 5        | 0       | 1   | 12      | 8       | 0       | 0        | 13       | 8       | 1      | 0    | 14      | 9        | 0    | 0    |
| Modern Lang, Lit, Cultural Study          | 4    | 2        | 1 0      | 5    | 2        | 0       | 1   | 6       | 2       | 0       | 0        | 6        | 1       | 0      | 1    | 6       | 1        | 0    | 1    |
| Political Science                         | 10   | 0        | 0 0      | 10   | 0        | 0       | 0   | 11      | 1       | 0       | 0        | 10       | 0       | 0      | 0    | 10      | 0        | 0    | 0    |
| Socio, Crim Justice, and Subst Abuse      | 8    | 2        | 1 0      | 8    | 3        | 0       | 0   | 8       | 4       | 0       | 0        | 9        | 4       | 0      | 1    | 10      | 4        | 0    | 0    |
| Total                                     | 82   | 19       | 4 0      | 81   | 17       | 3       | 3   | 81      | 26      | 0       | 0        | 81       | 24      | 1      | 2    | 85      | 23       | 0    | 1    |
| Mathematics and Science                   |      |          |          |      |          |         |     |         |         |         |          |          |         |        |      |         |          |      |      |
|   | 1.0  | 2        | 0 0      | 12   | E        | 0       | 2   | 17      | F       | 0       | 0        | 10       | 5       | 0      | ,    | 10      | 2        | 0    | 0    |
| Biology                                   | 16   | 3        | 0 0      |      | 5        | 0       | 3   | 17      | 5       | 0       | 0        | 18       | 5       | 0      | 1    | 19      | 3        | 0    | 0    |
| Chemistry                                 | 14   | 1        | 0 0      |      | 3        | 0       | 2   | 14      | 3       | 0       | 0        | 13       | 1       | 0      | 0    | 13      | 1        | 0    | 0    |
| Computer Science                          | 5    | 5        | 0 0      |      | 4        | 0       | 0   | 5       | 4       | 0       | 0        | 6        | 3       | 0      | 0    | 7       | 2        | 0    | 0    |
| Engineering and Physics                   | 9    | 2        | 0 0      |      | 1        | 0       | 2   | 9       | 3       | 0       | 0        | 10       | 1       | 0      | 2    | 11      | 2        | 0    | 0    |
| Funeral Services                          | 4    | 0        | 0 0      |      | 0        | 0       | 0   | 4       | 0       | 0       | 0        | 4        | 0       | 0      | 0    | 4       | 0        | 0    | 0    |
| Mathematics & Statistics                  | 14   | 3        | 0 0      |      | 3        | 1       | 2   | 14      | 4       | 0       | 0        | 15       | 4       | 0      | 0    | 16      | 5        | 0    | 0    |
| Nursing                                   | 3    | 9        | 1 0      |      | 9        | 2       | 1   | 2       | 14      | 0       | 0        | 2        | 12      | 2      | 1    | 2       | 15       | 1    | 0    |
| Total                                     | 65   | 23       | 1 0      | 57   | 25       | 3       | 10  | 65      | 33      | 0       | 0        | 68       | 26      | 2      | 4    | 72      | 28       | 1    | 0    |
| University                                |      |          |          |      |          |         |     |         |         |         |          |          |         |        |      |         |          |      |      |
| Forensic Science Institute                |      |          |          |      |          |         |     |         |         |         |          | 0        | 0       | 0      | 1    | 4       | 0        | 0    | 0    |
| Total                                     |      |          |          |      |          |         |     |         |         |         |          | 0        | 0       | 0      | 1    | 4       | 0        | 0    | 0    |
|   |      |          |          | 1    |          |         |     |         |         |         |          |          |         |        |      |         |          |      |      |
| Total University                          | 282  | 124      | 9 0      | 269  | 119      | 12      | 22  | 294     | 136     | 4       | 0        | 302      | 123     | 8      | 8    | 324     | 117      | 5    | 3    |

Faculty on sabbatical are included.

#### **STUDENTS**

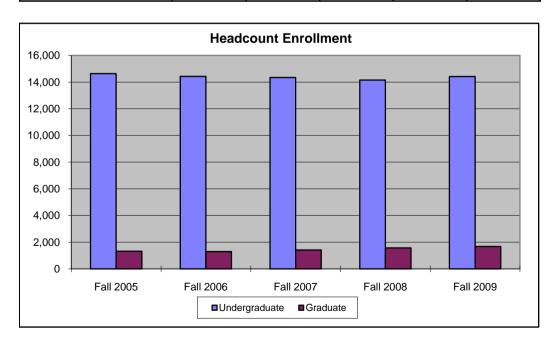
#### UNIVERSITY OF CENTRAL OKLAHOMA Headcount and FTE Enrollments 50 Full-Time and Part-Time Enrollments 51 Full-Time and Part-Time Enrollments by College 52 Student Diversity 54 Geographic Representation 55 Age and Gender 56 Student Attendance and Sections Offered by Time of Day 57 Student Flow and Origin 58 First-Time Entering Freshmen First-Time Entering Transfers Continuing Students Readmitted Students Concurrent High School Enrollments ACT 59 First-Time Freshmen Retention 60 Transfer Student Retention 61 **Graduate Student Retention** 62 **Graduate Students** 63 Semester Enrollment Variance 64 **Student Costs** 65 Financial Aid 66 Housing on Campus 67 Credit Hours by Department 68 Average Credit Hours by Level 74 Degrees Granted 75 Baccalaureate Degree Profile 76 Degrees Granted by Major, Annualized 77 Minors Granted, Annualized 89 93 Student Majors **Student Minors** 108

### HEADCOUNT AND FTE ENROLLMENTS

### UNIVERSITY OF CENTRAL OKLAHOMA

|                    | Fall 2005 | Fall 2006 | Fall 2007 | Fall 2008 | Fall 2009 |
|--------------------|-----------|-----------|-----------|-----------|-----------|
| Headcount          |           |           |           |           |           |
| Freshmen           | 4,263     | 4,233     | 4,221     | 4,164     | 4,302     |
| Sophomore          | 2,655     | 2,509     | 2,520     | 2,416     | 2,373     |
| Junior             | 3,193     | 3,122     | 3,055     | 3,000     | 3,020     |
| Senior             | 4,327     | 4,383     | 4,389     | 4,439     | 4,577     |
| Post-Baccalaureate | 191       | 182       | 154       | 137       | 141       |
| Total UG           | 14,629    | 14,429    | 14,339    | 14,156    | 14,413    |
| Graduate           | 1,324     | 1,294     | 1,414     | 1,568     | 1,679     |
| <b>Grand Total</b> | 15,953    | 15,723    | 15,753    | 15,724    | 16,092    |

| FTE                |        |        |        |        |        |
|--------------------|--------|--------|--------|--------|--------|
| Freshmen           | 3,435  | 3,381  | 3,292  | 3,182  | 3,313  |
| Sophomore          | 2,196  | 2,050  | 2,056  | 1,981  | 1,984  |
| Junior             | 2,592  | 2,514  | 2,479  | 2,452  | 2,453  |
| Senior             | 3,262  | 3,264  | 3,267  | 3,298  | 3,412  |
| Post-Baccalaureate | 84     | 76     | 62     | 55     | 59     |
| Total UG           | 11,569 | 11,285 | 11,155 | 10,968 | 11,221 |
| Graduate           | 729    | 735    | 801    | 859    | 973    |
| Grand Total        | 12,298 | 12,020 | 11,956 | 11,827 | 12,194 |

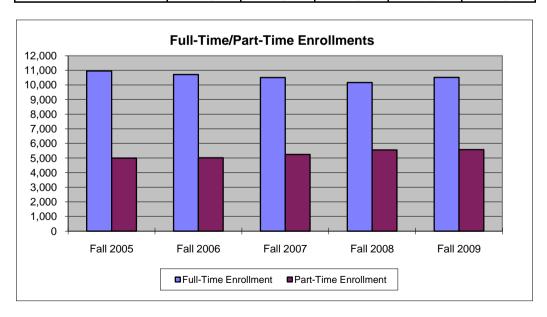


### FULL-TIME AND PART-TIME ENROLLMENTS

### UNIVERSITY OF CENTRAL OKLAHOMA

|                        | Fall 2005 | Fall 2006 | Fall 2007 | Fall 2008 | Fall 2009 |
|------------------------|-----------|-----------|-----------|-----------|-----------|
| <b>Full-Time</b>       |           |           |           |           |           |
| Freshmen               | 3,261     | 3,198     | 3,050     | 2,774     | 2,885     |
| Sophomore              | 2,060     | 1,930     | 1,919     | 1,839     | 1,869     |
| Junior                 | 2,371     | 2,342     | 2,281     | 2,252     | 2,252     |
| Senior                 | 2,776     | 2,714     | 2,695     | 2,742     | 2,844     |
| Post-Baccalaureate     | 44        | 30        | 28        | 20        | 25        |
| Total UG               | 10,512    | 10,214    | 9,973     | 9,627     | 9,875     |
| Graduate               | 448       | 496       | 538       | 540       | 639       |
| <b>Full-Time Total</b> | 10,960    | 10,710    | 10,511    | 10,167    | 10,514    |

| Part-Time          |        |        |        |        |        |
|--------------------|--------|--------|--------|--------|--------|
| Freshmen           | 1,002  | 1,035  | 1,171  | 1,390  | 1,417  |
| Sophomore          | 595    | 579    | 601    | 577    | 504    |
| Junior             | 822    | 780    | 774    | 748    | 768    |
| Senior             | 1,551  | 1,669  | 1,694  | 1,697  | 1,733  |
| Post-Baccalaureate | 147    | 152    | 126    | 117    | 116    |
| Total UG           | 4,117  | 4,215  | 4,366  | 4,529  | 4,538  |
| Graduate           | 876    | 798    | 876    | 1,028  | 1,040  |
| Part-Time Total    | 4,993  | 5,013  | 5,242  | 5,557  | 5,578  |
| Grand Total        | 15,953 | 15,723 | 15,753 | 15,724 | 16,092 |



|                  |               |          | Fall 2005  | Fall 2006 | Fall 2007  | Fall 2008  | Fall 2009  |
|------------------|---------------|----------|------------|-----------|------------|------------|------------|
| Arts, Media, and | Freshmen      | FT       | 165        | 149       | 241        | 249        | 355        |
| Design           |               | PT       | 29         | 36        | 52         | 71         | 70         |
| J                | Sophomores    | FT       | 166        | 132       | 127        | 148        | 159        |
|                  | <b>'</b>      | PT       | 49         | 41        | 41         | 46         | 31         |
|                  | Juniors       | FT       | 152        | 171       | 144        | 150        | 155        |
|                  |               | PT       | 55         | 55        | 57         | 48         | 43         |
|                  | Seniors       | FT       | 204        | 186       | 191        | 187        | 193        |
|                  |               | PT       | 86         | 115       | 119        | 120        | 114        |
|                  | Graduates     | FT       | 13         | 8         | 21         | 25         | 28         |
|                  |               | PT       | 15         | 13        | 6          | 18         | 18         |
|                  | College Total | FT       | 700        | 646       | 724        | 759        | 890        |
|                  |               | PT       | 234        | 260       | 275        | 303        | 276        |
| Business         | Freshmen      | FT       | 273        | 323       | 437        | 447        | 368        |
| Administration   | riesiiiieii   | PT       |            |           |            |            |            |
| Auministration   | Sanhamaraa    |          | 73<br>294  | 78<br>266 | 109<br>326 | 161<br>376 | 158<br>310 |
|                  | Sophomores    | FT       |            |           |            |            |            |
|                  | Juniors       | PT<br>FT | 71<br>530  | 81<br>489 | 96<br>507  | 97<br>533  | 89<br>508  |
|                  | Juniors       | PT       |            |           |            |            |            |
|                  | Camiana       | FT       | 161        | 166       | 171<br>674 | 168        | 165        |
|                  | Seniors       | PT       | 693<br>427 | 685       |            | 659        | 703        |
|                  | Craduataa     | FT       |            | 444       | 461        | 481        | 464        |
|                  | Graduates     |          | 92         | 96        | 85<br>70   | 79         | 141        |
|                  | Callaga Tatal | PT<br>FT | 80         | 58        | 79         | 90         | 100        |
|                  | College Total |          | 1,882      | 1,859     | 2,029      | 2,094      | 2,030      |
|                  |               | PT       | 812        | 827       | 916        | 997        | 976        |
| Education and    | Freshmen      | FT       | 292        | 287       | 423        | 396        | 435        |
| Professional     |               | PT       | 85         | 80        | 130        | 204        | 178        |
| Studies          | Sophomores    | FT       | 347        | 413       | 414        | 393        | 437        |
|                  |               | PT       | 86         | 98        | 115        | 132        | 114        |
|                  | Juniors       | FT       | 540        | 555       | 557        | 601        | 539        |
|                  |               | PT       | 185        | 141       | 165        | 193        | 195        |
|                  | Seniors       | FT       | 740        | 707       | 731        | 775        | 814        |
|                  |               | PT       | 334        | 365       | 399        | 415        | 466        |
|                  | Graduates     | FT       | 234        | 276       | 334        | 316        | 329        |
|                  |               | PT       | 623        | 577       | 615        | 701        | 706        |
|                  | College Total | FT       | 2,153      | 2,238     | 2,459      | 2,481      | 2,554      |
|                  |               | PT       | 1,313      | 1,261     | 1,424      | 1,645      | 1,659      |
| Liberal Arts     | Freshmen      | FT       | 248        | 230       | 323        | 383        | 378        |
|                  |               | PT       | 72         | 51        | 87         | 151        | 142        |
|                  | Sophomores    | FT       | 375        | 334       | 360        | 353        | 377        |
|                  | ,             | PT       | 88         | 91        | 87         | 101        | 80         |
|                  | Juniors       | FT       | 532        | 476       | 501        | 489        | 504        |
|                  |               | PT       | 142        | 136       | 139        | 155        | 134        |
|                  | Seniors       | FT       | 543        | 530       | 525        | 520        | 515        |
|                  |               | PT       | 263        | 282       | 265        | 271        | 276        |
|                  | Graduates     | FT       | 67         | 58        | 57         | 72         | 92         |
|                  |               | PT       | 97         | 100       | 101        | 106        | 119        |
|                  |               | ГІ       | 31         | 100       | 101        |            |            |
|                  | College Total | FT       | 1,765      | 1,628     | 1,766      | 1,817      | 1,866      |

|                   |                     |    | Fall 2005 | Fall 2006 | Fall 2007 | Fall 2008 | Fall 2009 |
|-------------------|---------------------|----|-----------|-----------|-----------|-----------|-----------|
| Mathematics       | Freshmen            | FT | 455       | 475       | 737       | 730       | 645       |
| and Science       |                     | PT | 94        | 96        | 146       | 197       | 213       |
|                   | Sophomores          | FT | 371       | 306       | 361       | 409       | 384       |
|                   |                     | PT | 88        | 78        | 111       | 104       | 99        |
|                   | Juniors             | FT | 389       | 347       | 372       | 360       | 415       |
|                   |                     | PT | 141       | 125       | 114       | 119       | 128       |
|                   | Seniors             | FT | 512       | 487       | 474       | 534       | 526       |
|                   |                     | PT | 257       | 261       | 285       | 287       | 271       |
|                   | Graduates           | FT | 42        | 57        | 36        | 46        | 23        |
|                   |                     | PT | 50        | 42        | 41        | 37        | 34        |
|                   | College Total       | FT | 1,769     | 1,672     | 1,980     | 2,079     | 1,993     |
|                   |                     | PT | 630       | 602       | 697       | 744       | 745       |
| Interdisciplinary | Freshmen            | FT |           |           |           |           | 56        |
| Studies           |                     | PT |           |           |           |           | 12        |
|                   | Sophomores          | FT |           |           |           |           | 37        |
|                   |                     | PT |           |           |           |           | 8         |
|                   | Juniors             | FT |           |           |           |           | 24        |
|                   |                     | PT |           |           |           |           | 6         |
|                   | Seniors             | FT |           |           |           |           | 27        |
|                   |                     | PT |           |           |           |           | 16        |
|                   | Graduates           | FT |           |           |           |           | 23        |
|                   |                     | PT |           |           |           |           | 15        |
|                   | College Total       | FT |           |           |           |           | 167       |
|                   |                     | PT |           |           |           |           | 57        |
| Undeclared        | Freshmen            | FT | 1,828     | 1,734     | 889       | 569       | 648       |
| Majors*           |                     | PT | 649       | 694       | 647       | 606       | 644       |
|                   | Sophomores          | FT | 507       | 479       | 331       | 160       | 165       |
|                   |                     | PT | 213       | 190       | 151       | 97        | 83        |
|                   | Juniors             | FT | 228       | 304       | 200       | 119       | 107       |
|                   |                     | PT | 138       | 157       | 128       | 65        | 97        |
|                   | Seniors             | FT | 84        | 119       | 100       | 67        | 66        |
|                   |                     | PT | 184       | 202       | 165       | 123       | 126       |
|                   | Post-Baccalaureates | FT | 44        | 30        | 28        | 20        | 25        |
|                   |                     | PT | 147       | 152       | 126       | 117       | 116       |
|                   | Graduates           | FT | 0         | 1         | 5         | 2         | 3         |
|                   |                     | PT | 11        | 8         | 34        | 76        | 48        |
|                   | College Total       | FT | 2,691     | 2,667     | 1,553     | 937       | 1,014     |
|                   |                     | PT | 1,342     | 1,403     | 1,251     | 1,084     | 1,114     |

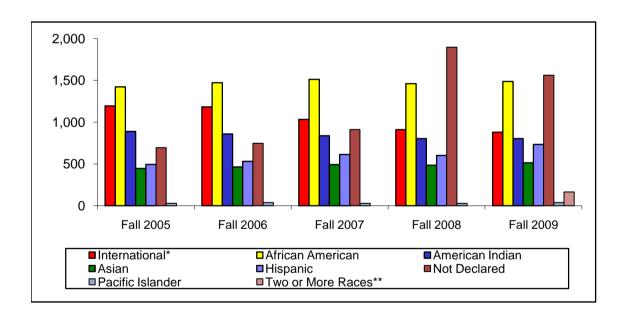
<sup>\*</sup>Also includes programs not associated with a college.

| University | FT | 10,960 | 10,710 | 10,511 | 10,167 | 10,514 |
|------------|----|--------|--------|--------|--------|--------|
| Total      | PT | 4,993  | 5,013  | 5,242  | 5,557  | 5,578  |

|                     | Fall 2005 | Fall 2006 | Fall 2007 | Fall 2008 | Fall 2009 |
|---------------------|-----------|-----------|-----------|-----------|-----------|
| International*      | 1,193     | 1,182     | 1,032     | 910       | 880       |
| Caucasian           | 10,785    | 10,430    | 10,327    | 9,542     | 9,910     |
| African American    | 1,421     | 1,472     | 1,511     | 1,460     | 1,487     |
| American Indian     | 889       | 859       | 837       | 803       | 803       |
| Asian               | 447       | 463       | 493       | 484       | 514       |
| Hispanic            | 495       | 531       | 613       | 601       | 734       |
| Not Declared        | 695       | 748       | 912       | 1,896     | 1,561     |
| Pacific Islander    | 28        | 38        | 28        | 28        | 38        |
| Two or More Races** |           |           |           |           | 165       |
| Total               | 15,953    | 15,723    | 15,753    | 15,724    | 16,092    |

<sup>\*</sup>Students who do not have resident status.

<sup>\*\*</sup>Category added to meet changes in federal methodology.



Source: Preliminary Enrollment

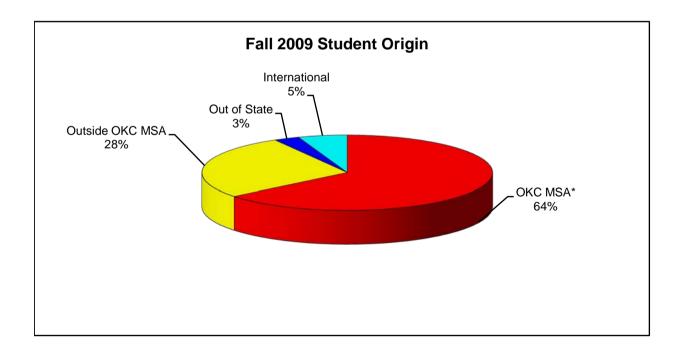
#### **GEOGRAPHIC REPRESENTATION**

|                       | Fall 2005 | Fall 2006 | Fall 2007 | Fall 2008 | Fall 2009 |
|-----------------------|-----------|-----------|-----------|-----------|-----------|
| Counties Represented  | 76        | 76        | 76        | 77        | 76        |
| States Represented    | 50        | 47        | 47        | 46        | 44        |
| Countries Represented | 74        | 76        | 74        | 75        | 82        |

#### **STUDENT ORIGIN**

|                 | Fall 2005 | Fall 2006 | Fall 2007 | Fall 2008 | Fall 2009 |
|-----------------|-----------|-----------|-----------|-----------|-----------|
| OKC MSA*        | 6,873     | 7,969     | 8,745     | 9,392     | 10,321    |
| Outside OKC MSA | 7,118     | 5,758     | 5,297     | 4,853     | 4,435     |
| Out of State    | 769       | 814       | 679       | 569       | 456       |
| International   | 1,193     | 1,182     | 1,032     | 910       | 880       |
| Total           | 15,953    | 15,723    | 15,753    | 15,724    | 16,092    |

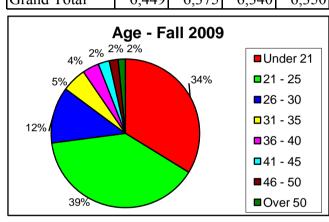
<sup>\*</sup> The Standard Oklahoma City Metropolitan Statistical Area includes Oklahoma, Canadian, Cleveland, Pottawatomie, Logan, and McClain counties.

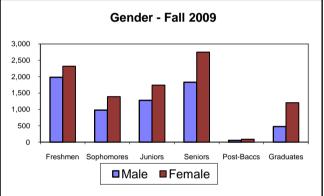


# AGE AND GENDER UNIVERSITY OF CENTRAL OKLAHOMA

**GENDER - FALL** 

|                |       |       | Male  |       |       | Female |       |       |       |       |  |
|----------------|-------|-------|-------|-------|-------|--------|-------|-------|-------|-------|--|
|                | 2005  | 2006  | 2007  | 2008  | 2009  | 2005   | 2006  | 2007  | 2008  | 2009  |  |
| Freshmen       | 1,850 | 1,888 | 1,857 | 1,889 | 1,980 | 2,413  | 2,345 | 2,364 | 2,275 | 2,322 |  |
| Sophomores     | 1,074 | 1,010 | 1,051 | 1,018 | 981   | 1,581  | 1,499 | 1,469 | 1,398 | 1,392 |  |
| Juniors        | 1,280 | 1,281 | 1,255 | 1,205 | 1,279 | 1,913  | 1,841 | 1,800 | 1,795 | 1,741 |  |
| Seniors        | 1,783 | 1,798 | 1,740 | 1,775 | 1,828 | 2,544  | 2,585 | 2,649 | 2,664 | 2,749 |  |
| Post-Baccs     | 80    | 65    | 62    | 54    | 55    | 111    | 117   | 92    | 83    | 86    |  |
| Undergraduates | 6,067 | 6,042 | 5,965 | 5,941 | 6,123 | 8,562  | 8,387 | 8,374 | 8,215 | 8,290 |  |
| Graduates      | 382   | 333   | 375   | 409   | 475   | 942    | 961   | 1,039 | 1,159 | 1,204 |  |
| Grand Total    | 6,449 | 6,375 | 6,340 | 6,350 | 6,598 | 9,504  | 9,348 | 9,413 | 9,374 | 9,494 |  |





AGE - FALL

|          |        | AGE -  | IALL   |        |        |        |
|----------|--------|--------|--------|--------|--------|--------|
|          |        |        |        |        |        | 5 yr % |
| Range    | 2005   | 2006   | 2007   | 2008   | 2009   | Diff   |
| Under 21 | 5,397  | 5,374  | 5,260  | 5,216  | 5,433  | 0.7%   |
| 21 - 25  | 6,404  | 6,337  | 6,467  | 6,309  | 6,293  | -1.7%  |
| 26 - 30  | 1,848  | 1,814  | 1,810  | 1,855  | 1,969  | 6.5%   |
| 31 - 35  | 861    | 806    | 790    | 809    | 854    | -0.8%  |
| 36 - 40  | 462    | 479    | 497    | 563    | 579    | 25.3%  |
| 41 - 45  | 390    | 369    | 364    | 382    | 390    | 0.0%   |
| 46 - 50  | 325    | 295    | 300    | 307    | 311    | -4.3%  |
| Over 50  | 265    | 249    | 264    | 277    | 253    | -4.5%  |
| Unknown  | 1      | 0      | 1      | 6      | 10     | 900.0% |
| Total    | 15,953 | 15,723 | 15,753 | 15,724 | 16,092 | 0.9%   |
|          | 1      | -      |        | -      |        | 1      |
| Mean Age | 24     | 24     | 24     | 25     | 25     |        |

21

21

21

20

20

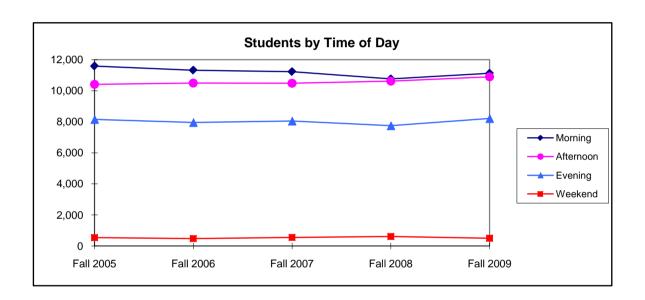
Mode Age

Source: Preliminary Enrollment

#### STUDENT ATTENDANCE BY TIME OF DAY\*

|           | Fall 2005 | Fall 2006 | Fall 2007 | Fall 2008 | Fall 2009 |
|-----------|-----------|-----------|-----------|-----------|-----------|
| Morning   | 11,588    | 11,325    | 11,230    | 10,766    | 11,123    |
| Afternoon | 10,411    | 10,496    | 10,484    | 10,616    | 10,892    |
| Evening   | 8,152     | 7,955     | 8,048     | 7,750     | 8,212     |
| Weekend   | 534       | 476       | 550       | 608       | 496       |

<sup>\*</sup> Includes duplicate counts between categories



#### SECTIONS OFFERED BY TIME OF DAY

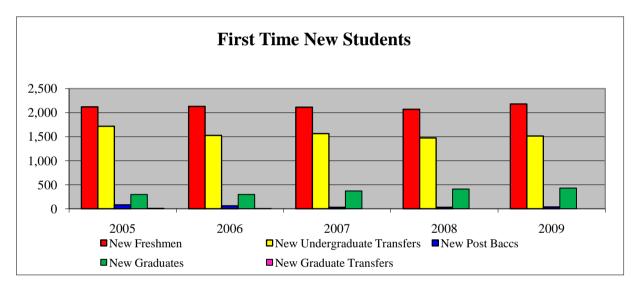
|           | Fall 2005 | Fall 2006 | Fall 2007 | Fall 2008 | Fall 2009 |
|-----------|-----------|-----------|-----------|-----------|-----------|
| Morning   | 997       | 977       | 983       | 984       | 963       |
| Afternoon | 727       | 722       | 791       | 865       | 897       |
| Evening   | 615       | 607       | 611       | 591       | 670       |
| Weekend   | 32        | 29        | 27        | 40        | 41        |

President Charles Evans (1911-16) began evening classes referred to as "moonlight schools" during his years at the institution.

57

Source: Daily and Preliminary Enrollment

|                       | Fall 2005 | Fall 2006 | Fall 2007 | Fall 2008 | Fall 2009 |
|-----------------------|-----------|-----------|-----------|-----------|-----------|
| Undergraduate         |           |           |           |           |           |
| New Freshmen          | 2,119     | 2,129     | 2,112     | 2,070     | 2,180     |
| New UG Transfers      | 1,716     | 1,526     | 1,562     | 1,472     | 1,511     |
| New Post Baccs        | 79        | 59        | 29        | 30        | 34        |
| Readmitted            | 651       | 647       | 673       | 582       | 648       |
| Continuing UG         | 10,063    | 10,068    | 9,963     | 10,002    | 10,040    |
| Graduate              |           |           |           |           |           |
| New Graduates         | 285       | 292       | 368       | 410       | 430       |
| New GR Transfers      | 9         | 3         | 0         | 0         | 0         |
| Continuing GR         | 1,031     | 999       | 1,046     | 1,158     | 1,249     |
| <b>Total Students</b> | 15,953    | 15,723    | 15,753    | 15,724    | 16,092    |



| Fall 2009              |                         |                  |                              |  |  |  |  |  |  |  |
|------------------------|-------------------------|------------------|------------------------------|--|--|--|--|--|--|--|
| Top Ten Feeder High    | Schools (New Freshmen): | Top Ten Feed     | er Colleges (New Transfers): |  |  |  |  |  |  |  |
| Edmond North (119)     | Yukon (51)              | OCCC (371)       | Northern Ok College (86)     |  |  |  |  |  |  |  |
| Edmond Memorial (96)   | Putnam City (49)        | Rose State (246) | Tulsa CC (82)                |  |  |  |  |  |  |  |
| Edmond Santa Fe (95)   | Westmoore (44)          | OSU-OKC (180)    | Redlands (67)                |  |  |  |  |  |  |  |
| Putnam City North (89) | Guthrie (41)            | OU (165)         | SWOSU - Weatherford (46)     |  |  |  |  |  |  |  |
| Mustang (51)           | Piedmont (38)           | OSU-Main (162)   | Seminole State College (37)  |  |  |  |  |  |  |  |

### **Concurrent High School Enrollments**

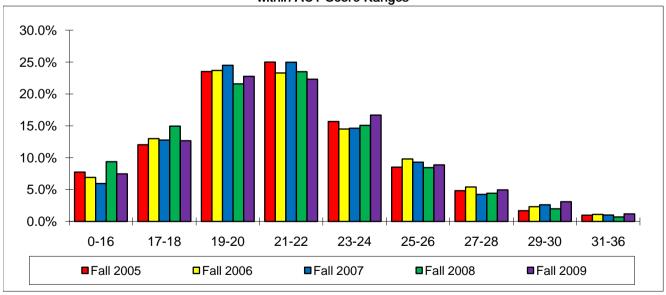
|                  | Fall 2005 | Fall 2006 | Fall 2007 | Fall 2008 | Fall 2009 |
|------------------|-----------|-----------|-----------|-----------|-----------|
| Concurrent High  |           |           |           |           |           |
| School Students* | 87        | 124       | 139       | 137       | 245       |

<sup>\*</sup> Concurrent students are included in enrollment figures.

Source: Preliminary Enrollment

| Composite     | Fall 2 | 2005    | Fall 2 | 2006    | Fall   | 2007    | Fall 2 | 2008    | Fall   | 2009    |
|---------------|--------|---------|--------|---------|--------|---------|--------|---------|--------|---------|
| Score         | Number | Percent |
| 0-16          | 151    | 7.7%    | 132    | 6.9%    | 112    | 6.0%    | 161    | 9.4%    | 152    | 7.5%    |
| 17-18         | 235    | 12.0%   | 250    | 13.0%   | 240    | 12.8%   | 257    | 15.0%   | 258    | 12.7%   |
| 19-20         | 459    | 23.5%   | 456    | 23.7%   | 461    | 24.5%   | 371    | 21.6%   | 464    | 22.8%   |
| 21-22         | 488    | 25.0%   | 448    | 23.3%   | 470    | 25.0%   | 404    | 23.5%   | 455    | 22.3%   |
| 23-24         | 306    | 15.7%   | 278    | 14.5%   | 275    | 14.6%   | 259    | 15.1%   | 340    | 16.7%   |
| 25-26         | 166    | 8.5%    | 188    | 9.8%    | 175    | 9.3%    | 145    | 8.4%    | 181    | 8.9%    |
| 27-28         | 94     | 4.8%    | 103    | 5.4%    | 80     | 4.3%    | 76     | 4.4%    | 101    | 5.0%    |
| 29-30         | 33     | 1.7%    | 44     | 2.3%    | 49     | 2.6%    | 34     | 2.0%    | 63     | 3.1%    |
| 31-36         | 19     | 1.0%    | 21     | 1.1%    | 19     | 1.0%    | 12     | 0.7%    | 24     | 1.2%    |
| TOTAL         | 1,951  | 100.0%  | 1,920  | 100.0%  | 1,881  | 100.0%  | 1,719  | 100.0%  | 2,038  | 100.0%  |
| Avg ACT       |        |         |        |         |        |         |        |         |        |         |
| Composite     | 21.2   |         | 21.2   |         | 21.4   |         | 21.0   |         | 21.4   |         |
| ACT Required  |        |         |        |         |        |         |        |         |        |         |
| for Admission | 20     |         | 20     |         | 20     |         | 20     |         | 20     |         |
| OK Avg        | 20.4   |         | 20.5   |         | 20.5   |         | 20.7   |         | 20.7   |         |
| US Avg        | 20.9   |         | 21.1   |         | 21.1   |         | 21.1   |         | 21.1   |         |

#### Percentage of Enrolled First Time Freshmen Submitting ACT Scores within ACT Score Ranges



## Longitudinal Retention Survey <u>First-Time</u>, Full-Time Baccalaureate Degree Seeking Students

| Ī | Cohort: |       |         |           |           |           |           | Continu   | ation Rates a | nd Cumulati | ve Graduatio | n Rates   |           |           |           |           |
|---|---------|-------|---------|-----------|-----------|-----------|-----------|-----------|---------------|-------------|--------------|-----------|-----------|-----------|-----------|-----------|
|   | Summer  | Head  | Average | Continued | Continued | Graduated | Continued | Graduated | Continued     | Graduated   | Continued    | Graduated | Graduated | Graduated | Graduated | Graduated |
|   | & Fall  | Count | ACT     | to 2nd Yr | to 3rd Yr | in 3 Yrs  | to 4th Yr | in 4 Yrs  | to 5th Yr     | in 5 Yrs    | to 6th Yr    | in 6 Yrs  | in 7 Yrs  | in 8 Yrs  | in 9 Yrs  | in 10 Yrs |
|   | 1996    | 1,001 | 21.5    |           |           | 1.2%      |           | 10.4%     |               | 22.6%       |              | 27.8%     | 31.1%     | 32.6%     | 33.8%     | 34.5%     |
|   | 1997    | 1,003 | 21.7    |           |           | 1.8%      |           | 10.6%     |               | 25.3%       | 15.2%        | 30.2%     | 32.1%     | 33.6%     | 35.1%     | 36.1%     |
|   | 1998    | 1,166 | 21.5    |           |           | 1.4%      |           | 11.9%     | 33.5%         | 27.4%       | 16.6%        | 33.3%     | 36.9%     | 38.3%     | 39.4%     | 40.0%     |
|   | 1999    | 1,481 | 22.0    |           |           | 0.8%      | 46.1%     | 12.6%     | 33.0%         | 28.4%       | 16.0%        | 35.0%     | 37.9%     | 39.0%     | 39.6%     | 40.2%     |
|   | 2000    | 1,492 | 21.8    |           | 51.5%     | 0.7%      | 46.0%     | 12.1%     | 33.9%         | 27.9%       | 16.3%        | 34.5%     | 36.9%     | 38.4%     | 39.9%     |           |
|   | 2001    | 1,619 | 21.6    | 67.4%     | 51.6%     | 0.8%      | 46.4%     | 11.6%     | 35.0%         | 28.2%       | 18.1%        | 36.0%     | 39.2%     | 40.6%     |           |           |
|   | 2002    | 1,630 | 21.5    | 66.1%     | 52.8%     | 0.3%      | 47.5%     | 11.8%     | 34.9%         | 29.8%       | 16.3%        | 36.0%     | 38.7%     |           |           |           |
|   | 2003    | 1,796 | 21.5    | 64.3%     | 53.6%     | 0.6%      | 46.8%     | 11.7%     | 34.1%         | 29.2%       | 15.9%        | 35.9%     |           |           |           |           |
|   | 2004    | 1,876 | 21.7    | 66.1%     | 51.9%     | 0.3%      | 46.3%     | 11.5%     | 33.4%         | 29.2%       | 16.5%        |           |           |           |           |           |
|   | 2005    | 1,856 | 21.6    | 61.5%     | 50.5%     | 0.3%      | 46.2%     | 10.8%     | 35.1%         |             |              |           |           |           |           |           |
|   | 2006*   | 1,909 | 21.7    | 57.9%     | 47.1%     | 0.2%      | 42.3%     |           |               |             |              |           |           |           |           |           |
|   | 2007*   | 1,817 | 21.9    | 61.2%     | 50.5%     |           |           |           |               |             |              |           |           |           |           |           |
|   | 2008*   | 1,655 | 22.2    | 65.3%     |           |           |           |           |               |             |              |           |           |           |           |           |

<sup>\*</sup>Preliminary figures; cohort has not been verified against OSRHE data.

Shaded areas in the darker gray represent data prior to Banner.

The ligher shaded area represents the Six Year Graduation Rate that the federal government tracks.

### Longitudinal Retention Survey First-Time, Full-Time Baccalaureate Degree Seeking Transfer Students

| Cohort: | 1     |         |           |           |           |           | Continu   | ation Rates a | nd Cumulati | ve Graduatio | n Rates   |           |           |           |           |
|---------|-------|---------|-----------|-----------|-----------|-----------|-----------|---------------|-------------|--------------|-----------|-----------|-----------|-----------|-----------|
| Summer  | Head  | Average | Continued | Continued | Graduated | Continued | Graduated | Continued     | Graduated   | Continued    | Graduated | Graduated | Graduated | Graduated | Graduated |
| & Fall  | Count | ACT     | to 2nd Yr | to 3rd Yr | in 3 Yrs  | to 4th Yr | in 4 Yrs  | to 5th Yr     | in 5 Yrs    | to 6th Yr    | in 6 Yrs  | in 7 Yrs  | in 8 Yrs  | in 9 Yrs  | in 10 Yrs |
| 1998    | 1,092 | 20.7    |           |           | 38.9%     |           | 48.9%     | 12.5%         | 52.4%       | 7.4%         | 54.0%     | 55.1%     | 56.0%     | 56.5%     | 56.8%     |
| 1999    | 1,060 | 20.6    |           |           | 38.2%     | 20.2%     | 46.8%     | 11.4%         | 50.0%       | 6.7%         | 52.3%     | 53.6%     | 54.2%     | 54.9%     | 55.3%     |
| 2000    | 1,069 | 20.9    |           | 45.7%     | 38.1%     | 25.4%     | 46.8%     | 13.6%         | 52.3%       | 6.5%         | 54.7%     | 55.7%     | 56.2%     | 56.9%     |           |
| 2001    | 1,033 | 21.0    | 67.9%     | 45.8%     | 35.0%     | 25.9%     | 46.6%     | 13.4%         | 52.2%       | 6.1%         | 53.7%     | 54.8%     | 55.7%     |           |           |
| 2002    | 896   | 21.3    | 70.6%     | 46.7%     | 36.3%     | 25.8%     | 48.2%     | 13.3%         | 53.7%       | 6.6%         | 56.1%     | 57.6%     |           |           |           |
| 2003    | 1,052 | 20.7    | 71.3%     | 49.8%     | 34.9%     | 27.7%     | 47.5%     | 14.4%         | 52.5%       | 7.7%         | 55.1%     |           |           |           |           |
| 2004    | 1,155 | 21.2    | 70.1%     | 48.9%     | 31.8%     | 25.4%     | 43.5%     | 12.3%         | 49.1%       | 7.2%         |           |           |           |           |           |
| 2005    | 1,349 | 21.0    | 66.2%     | 46.5%     | 31.1%     | 25.4%     | 40.2%     | 14.0%         |             |              |           |           |           |           |           |
| 2006    | 1,223 | 21.1    | 68.1%     | 46.9%     | 30.6%     | 26.9%     |           |               |             |              |           |           |           |           |           |
| 2007    | 1,181 | 21.4    | 68.2%     | 47.9%     |           |           |           |               |             |              |           |           |           |           |           |
| 2008    | 1,082 | 21.2    | 68.8%     |           |           |           |           |               |             |              |           |           |           |           |           |

Shaded areas represent figures that cannot be calculated due to the conversion from Legacy to Banner.

Results may differ from previous years due to an update in methodology to more closely mirror the definitions used by First-Time, Full-Time Degree Seeking Students.

### Longitudinal Retention Survey First-Time, Full-Time Degree Seeking Graduate Students

| Cohort: |       | Continuation Rates and Cumulative Graduation Rates |           |           |           |           |           |           |           |           |  |  |  |
|---------|-------|--|-----------|-----------|-----------|-----------|-----------|-----------|-----------|-----------|--|--|--|
| Summer  | Head  | Graduated  | Continued | Graduated | Continued | Graduated | Continued | Graduated | Continued | Graduated |  |  |  |
| & Fall  | Count | in 1 Yr  | to 2nd Yr | in 2 Yrs  | to 3rd Yr | in 3 Yrs  | to 4th Yr | in 4 Yrs  | to 5th Yr | in 5 Yrs  |  |  |  |
| 2002    | 118   | 11.0%  | 69.5%     | 50.0%     | 23.7%     | 65.3%     | 6.8%      | 66.9%     | 4.2%      | 69.5%     |  |  |  |
| 2003    | 97    | 13.4%  | 70.1%     | 50.5%     | 20.6%     | 62.9%     | 11.3%     | 67.0%     | 4.1%      | 70.1%     |  |  |  |
| 2004    | 87    | 5.7%   | 77.0%     | 50.6%     | 23.0%     | 66.7%     | 6.9%      | 71.3%     | 5.7%      | 71.3%     |  |  |  |
| 2005    | 126   | 11.9%  | 77.0%     | 64.3%     | 19.8%     | 80.2%     | 5.6%      | 82.5%     | 5.6%      |           |  |  |  |
| 2006    | 153   | 5.2%   | 76.5%     | 62.7%     | 16.3%     | 75.2%     | 3.3%      |           |           |           |  |  |  |
| 2007    | 193   | 5.2%   | 80.8%     | 58.0%     | 24.9%     |           |           |           |           |           |  |  |  |
| 2008    | 182   | 5.5%   | 74.2%     |           |           |           |           |           |           |           |  |  |  |

The shaded area represents 150% of time expected to graduate.

|                                    | Fall 2005   | Fall 2006 | Fall 2007  | Fall 2008 | Fall 2009 |
|------------------------------------|-------------|-----------|------------|-----------|-----------|
| Headcount                          | 1,324       | 1,294     | 1,414      | 1,568     | 1,679     |
| Total Credit Hours                 | 7,715       | 8,007     | 8,750      | 9,382     | 10,715    |
|                                    |             |           |            |           |           |
| New Admissions                     |             |           |            |           |           |
| to the Graduate College            | 294         | 295       | 368        | 410       | 430       |
|                                    |             |           |            |           |           |
| Headcount by College               | • 0         |           |            |           |           |
| Arts, Media, and Design            | 28          | 21        | 27         | 43        | 46        |
| Business Administration            | 172         | 154       | 164        | 169       | 241       |
| Education and Professional Studies | 857         | 853       | 949        | 1,017     | 1,035     |
| Liberal Arts                       | 164         | 158       | 158        | 178       | 211       |
| Mathematics and Science            | 92          | 99        | 77         | 83        | 57        |
| Interdisciplinary Studies          |             |           |            |           | 38        |
| Non-Degree Majors                  | 11          | 9         | 39         | 78        | 51        |
| - u m                              | 4.40        | 10.6      | <b>720</b> | 5.40      | (20       |
| Full-Time                          | 448         | 496       | 538        | 540       | 639       |
| Part-Time                          | 876         | 798       | 876        | 1,028     | 1,040     |
| Male                               | 382         | 333       | 375        | 409       | 475       |
| Female                             | 942         | 961       | 1,039      | 1,159     | 1,204     |
|                                    | <i>,</i> .2 | 701       | 1,000      | 1,100     | 1,201     |
| Average Age                        | 34          | 33        | 33         | 33        | 32        |
|                                    |             |           |            |           | 1         |
| Race/Ethnicity                     |             |           |            |           |           |
| International*                     | 116         | 120       | 106        | 117       | 112       |
| Caucasian                          | 997         | 934       | 1,032      | 1,117     | 1,132     |
| African-American                   | 77          | 83        | 101        | 130       | 144       |
| American Indian                    | 45          | 57        | 66         | 63        | 62        |
| Asian                              | 24          | 25        | 29         | 34        | 31        |
| Hispanic                           | 39          | 44        | 46         | 43        | 45        |
| Not Declared                       | 24          | 28        | 32         | 62        | 142       |
| Pacific Islander                   | 2           | 3         | 2          | 2         | 2         |
| Two or More Races                  |             |           |            |           | 9         |

<sup>\*</sup>Students who do not have resident status.

#### SEMESTER ENROLLMENT VARIANCE

UNIVERSITY OF CENTRAL OKLAHOMA

|                                    |        | AY 2004-0 | 5        |        | AY 2005-0 | )6      |        | AY 2006-0 | )7       |        | AY 2007-0 | )8      |        | AY 2008-0 | 9       |
|------------------------------------|--------|-----------|----------|--------|-----------|---------|--------|-----------|----------|--------|-----------|---------|--------|-----------|---------|
|                                    | Sum    | Fall      | Spr      | Sum    | Fall      | Spr     | Sum    | Fall      | Spr      | Sum    | Fall      | Spr     | Sum    | Fall      | Spr     |
| Headcount                          |        |           | <u> </u> |        |           |         |        |           | <u> </u> |        |           |         |        |           | •       |
| Freshmen                           | 718    | 4,248     | 3,185    | 723    | 4,263     | 3,100   | 701    | 4,233     | 3,124    | 768    | 4,221     | 3,101   | 716    | 4,164     | 3,073   |
| Sophomores                         | 605    | 2,529     | 2,564    | 639    | 2,655     | 2,515   | 600    | 2,509     | 2,463    | 616    | 2,520     | 2,373   | 579    | 2,416     | 2,316   |
| Juniors                            | 963    | 2,921     | 2,993    | 1,122  | 3,193     | 3,107   | 1,074  | 3,122     | 2,972    | 1,020  | 3,055     | 3,025   | 1,012  | 3,000     | 2,870   |
| Seniors                            | 2,074  | 4,243     | 4,308    | 2,234  | 4,327     | 4,425   | 2,327  | 4,383     | 4,406    | 2,189  | 4,389     | 4,476   | 2,294  | 4,439     | 4,597   |
| Post-Baccalaureates                | 92     | 194       | 187      | 82     | 190       | 169     | 57     | 182       | 169      | 81     | 154       | 128     | 76     | 137       | 129     |
| Graduates                          | 837    | 1,449     | 1,355    | 771    | 1,325     | 1,274   | 724    | 1,294     | 1,269    | 736    | 1,414     | 1,381   | 802    | 1,568     | 1,525   |
| Majors by College                  |        |           |          |        |           |         | I      |           |          |        |           |         | ı      |           |         |
| Arts, Media, and Design            | 279    | 863       | 894      | 315    | 952       | 926     | 267    | 906       | 909      | 261    | 999       | 983     | 253    | 1,062     | 946     |
| Business Administration            | 1,019  | 2,625     | 2,455    | 985    | 2,694     | 2,555   | 995    | 2,686     | 2,673    | 1,068  | 2,945     | 2,852   | 1,096  | 3,091     | 2,815   |
| Education and Professional Studies | 1,427  | 3,078     | 3,105    | 1,600  | 3,466     | 3,356   | 1,626  | 3,499     | 3,511    | 1,627  | 3,883     | 3,812   | 1,854  | 4,126     | 3,997   |
| Liberal Arts                       | 888    | 2,269     | 2,228    | 905    | 2,427     | 2,304   | 943    | 2,288     | 2,227    | 840    | 2,445     | 2,372   | 866    | 2,601     | 2,455   |
| Mathematics and Science            | 691    | 2,307     | 2,254    | 767    | 2,399     | 2,235   | 798    | 2,274     | 2,315    | 848    | 2,677     | 2,497   | 860    | 2,823     | 2,539   |
| Wattiematics and Science           | 071    | 2,307     | 2,234    | 707    | 2,377     | 2,233   | 170    | 2,2/4     | 2,313    | 040    | 2,077     | 2,477   | 800    | 2,023     | 2,337   |
| New Students                       |        |           |          |        |           |         |        |           |          |        |           |         |        |           |         |
| Freshmen                           | 68     | 2,148     | 195      | 93     | 2,119     | 207     | 104    | 2,129     | 245      | 100    | 2,112     | 294     | 75     | 2,070     | 207     |
| Transfers                          | 183    | 1,677     | 793      | 257    | 1,717     | 729     | 214    | 1,526     | 754      | 210    | 1,562     | 752     | 205    | 1,472     | 734     |
| Graduates                          | 231    | 200       | 166      | 118    | 294       | 170     | 91     | 295       | 195      | 103    | 368       | 216     | 120    | 410       | 223     |
| Credit Hours                       |        |           |          |        |           |         |        |           |          |        |           |         |        |           |         |
| Undergraduate                      | 22,563 | 167,750   | 156,557  | 24,321 | 174,424   | 156,641 | 23,704 | 170,125   | 154,004  | 23,169 | 168,111   | 152,812 | 23,843 | 165,389   | 151,651 |
| Graduates                          | 3,965  | 8,684     | 8,116    | 3,554  | 7,715     | 7,854   | 3,245  | 8,007     | 7,966    | 3,274  | 8,750     | 8,290   | 3,411  | 9,382     | 9,342   |
|                                    |        | ,         | ·        |        | Í         |         | ·      |           | ĺ        |        | ,         |         |        |           |         |
| Sections                           |        |           |          |        |           |         |        |           |          |        |           |         |        |           |         |
| Undergraduate                      | 495    | 2,431     | 2,373    | 533    | 2,549     | 2,478   | 564    | 2,520     | 2,420    | 516    | 2,631     | 2,467   | 525    | 2,653     | 2,547   |
| Graduate                           | 187    | 442       | 459      | 185    | 415       | 440     | 205    | 398       | 414      | 168    | 417       | 450     | 182    | 429       | 448     |
| Student Average Age                | 27     | 25        | 25       | 26     | 25        | 25      | 26     | 24        | 25       | 26     | 24        | 25      | 26     | 25        | 25      |
| Seauche 12 (exage 12ge             | _,     |           |          |        |           |         |        |           |          | 20     |           |         |        |           |         |
| Degrees Granted                    | 200    | 7.00      | 1.067    | 210    | 702       | 1.000   | 250    | 066       | 1.067    | 202    | 702       | 1.050   | 2.52   | 01.1      | 1.055   |
| Undergraduate                      | 300    | 762       | 1,067    | 319    | 793       | 1,000   | 358    | 866       | 1,067    | 292    | 783       | 1,058   | 352    | 914       | 1,056   |
| Graduate                           | 114    | 137       | 218      | 81     | 165       | 203     | 97     | 130       | 200      | 56     | 131       | 206     | 82     | 139       | 215     |
| Probation/Suspension               | 1      |           |          |        |           |         |        |           |          |        |           |         |        |           |         |
| Probation                          | 179    | 1057      | 739      | 182    | 1,210     | 687     | 218    | 1,192     | 730      | 242    | 1169      | 675     | 184    | 1,052     | 693     |
| Suspension                         | 65     | 266       | 404      | 74     | 328       | 521     | 79     | 289       | 483      | 64     | 299       | 438     | 59     | 266       | 403     |
| 5 45P 41151011                     | 0.5    | 200       | 101      | , ,    | 220       | J = 1   | 17     | 207       | 105      | V I    | =//       | 150     | 57     | 200       | .05     |

retention GPA of 1.7 and those with more than 30

Prepared by the Office of Institutional Research L:\Inst Research\Major Processes\Factbook\Final\SEMVARLxlsx; 10/2009

\$14.04

\$14.74

#### UNIVERSITY OF CENTRAL OKLAHOMA

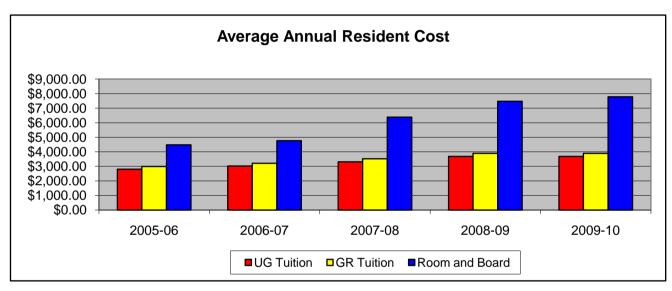
|  | 2005-06    | 2006-07    | 2007-08    | 2008-09    | 2009-10    |
|--|------------|------------|------------|------------|------------|
| Average Annual Resident Cost           |            |            |            |            |            |
| UG Tuition (30 credit hours)           | \$2,811.00 | \$3,027.00 | \$3,315.00 | \$3,681.00 | \$3,681.00 |
| GR Tuition (24 credit hours)           | \$2,988.00 | \$3,216.00 | \$3,516.00 | \$3,891.60 | \$3,891.60 |
| Room and Board (20 meal/week)          | \$4,476.00 | \$4,763.00 | \$6,380.00 | \$7,468.00 | \$7,776.00 |
|  |            | _          |            |            |            |
| Resident Cost per Credit Hour          |            |            |            |            |            |
| UG Tuition                             | \$93.70    | \$100.90   | \$110.50   | \$122.70   | \$122.70   |
| GR Tuition                             | \$124.50   | \$134.00   | \$146.50   | \$162.15   | \$162.15   |
| Mandatory Fees*                        | \$16.05    | \$17.05    | \$18.05    | \$18.05    | \$18.05    |
| Instruction & Facility Enhancement Fee |            |            |            |            |            |

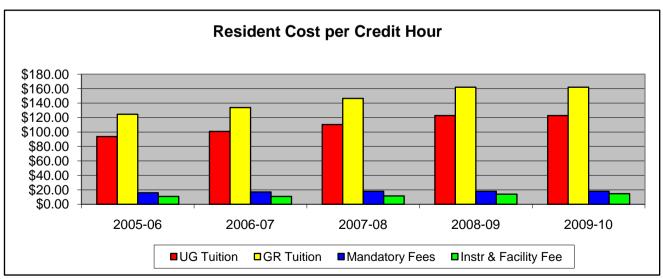
\$10.85

\$10.80

\$11.49

(weighted average)\*



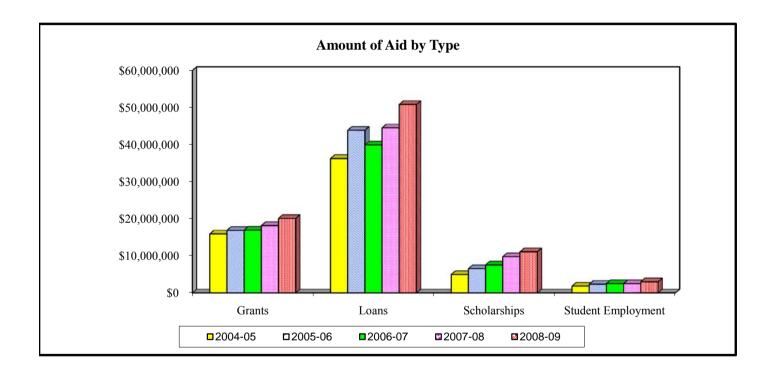


Source: Tuition and Fees

<sup>\*</sup> Fall 2005 marks a change in fee structure.

|                    | 2004-05 |              | 2005-06 |              | 2006-07 |              | 2007-08 |              | 2008-09 |              |
|--------------------|---------|--------------|---------|--------------|---------|--------------|---------|--------------|---------|--------------|
| Type of Aid        | No.     | Amount       |
| Grants             | 6,732   | \$15,902,068 | 6,980   | \$16,867,994 | 6,926   | \$16,924,964 | 6,853   | \$18,152,088 | 6,852   | \$20,101,121 |
| Loans              | 6,438   | \$36,255,914 | 7,058   | \$43,878,720 | 6,630   | \$39,920,055 | 6,528   | \$44,525,322 | 6,623   | \$50,827,913 |
| Scholarships       | 2,912   | \$4,965,832  | 3,272   | \$6,551,533  | 3,418   | \$7,557,894  | 4,007   | \$9,778,183  | 4,122   | \$11,082,834 |
| Student Employment | 859     | \$1,839,639  | 962     | \$2,331,431  | 971     | \$2,524,193  | 975     | \$2,509,240  | 1,054   | \$2,998,695  |
| Total*             | 10,534  | \$58,963,453 | 11,847  | \$69,629,678 | 11,222  | \$66,927,106 | 11,591  | \$74,964,833 | 11,790  | \$85,010,563 |

<sup>\*</sup>Totals reflect unduplicated student counts in each category.



Source: OCR Financial Assistance

|                       |       | Stude | ent Head | count |       |          |            |
|-----------------------|-------|-------|----------|-------|-------|----------|------------|
|                       | Fall  | Fall  | Fall     | Fall  | Fall  | 2009     | % Utilized |
|                       | 2005  | 2006  | 2007     | 2008  | 2009  | Capacity | 2009       |
| Residence Halls       |       |       |          |       |       |          |            |
| West Hall (F)         | 423   | 433   | 339      | 382   | 437   | 458      | 95%        |
| Murdaugh Hall (M)     | 288   | 291   | 214      | 244   | 289   | 290      | 100%       |
| University Plaza      | 285   | 283   | 237      | 250   | 265   | 294      | 90%        |
| University Commons    | 380   | 382   | 377      | 365   | 380   | 384      | 99%        |
| University Suites     | 298   | 298   | 276      | 292   | 288   | 302      | 95%        |
| Residence Hall Totals | 1,674 | 1,687 | 1,443    | 1,533 | 1,659 | 1,728    | 96%        |

Residence Hall numbers reflect student headcount. Capacity reflects the number of spaces available, not the number of rooms. This number can change from year to year because of damages. Some students have single rooms which will count as two spaces. Adjustments for this have been made in the utilization figures.

|                            | Nu   | mber of | Apartm | ted  |      |          |            |
|----------------------------|------|---------|--------|------|------|----------|------------|
|                            | Fall | Fall    | Fall   | Fall | Fall | 2009     | % Utilized |
|                            | 2005 | 2006    | 2007   | 2008 | 2009 | Capacity | 2009       |
| University Housing         |      |         |        |      |      |          |            |
| Broncho Apts North (II)    | 53   | 28      | 0      | 0    | 0    | 0        |            |
| Broncho Apts South (I)     | 62   | 39      | 0      | 0    | 0    | 0        |            |
| N. Washington Apts.        | 6    | 5       | 8      | 8    | 8    | 8        | 100%       |
| <b>Univ Housing Totals</b> | 121  | 72      | 8      | 8    | 8    | 8        | 100%       |

Because non-UCO student spouses and children reside in them, University Housing numbers only reflect a count of apartments. Apartments will occasionally be unrentable because of damage or special designations, which can cause capacity numbers to vary from year to year. The Broncho Aprts were closed down prior to Fall 2007.

Source: Housing Office

### College of Arts, Media, and Design

| Department                    |      | Sum-Spr<br>2004-05 | Sum-Spr<br>2005-06 | Sum-Spr<br>2006-07 | Sum-Spr<br>2007-08 | Sum-Spr<br>2008-09 |
|-------------------------------|------|--------------------|--------------------|--------------------|--------------------|--------------------|
| <u> </u>                      | ID   |                    |                    |                    |                    |                    |
| Art                           | LD   | 3,078              | 4,071              | 3,918              | 4,042              | 2,340              |
|                               | UD   | 3,242              | 2,154              | 2,195              | 2,114              | 2,195              |
|                               | GRAD | 229                | 123                | 24                 | 44                 | 45                 |
|                               | TOT  | 6,549              | 6,348              | 6,137              | 6,200              | 4,580              |
| Design                        | LD   | 1,887              | 1,582              | 959                | 850                | 2,187              |
|                               | UD   | 1,814              | 1,989              | 2,407              | 2,554              | 2,052              |
|                               | GRAD | 84                 | 77                 | 81                 | 113                | 96                 |
|                               | TOT  | 3,785              | 3,648              | 3,447              | 3,517              | 4,335              |
| Music                         | LD   | 3,289              | 3,178              | 4,211              | 4,566              | 4,738              |
|                               | UD   | 2,086              | 2,175              | 1,920              | 1,623              | 2,093              |
|                               | GRAD | 200                | 242                | 268                | 406                | 635                |
|                               | TOT  | 5,575              | 5,595              | 6,399              | 6,595              | 7,466              |
| Theatre, Dance and Media Arts | LD   | 2,887              | 2,971              | 2,711              | 2,715              | 2,551              |
|                               | UD   | 1,291              | 1,389              | 1,387              | 1,372              | 1,407              |
|                               | GRAD | 11                 | 0                  | 2                  | 4                  | 0                  |
|                               | TOT  | 4,189              | 4,360              | 4,100              | 4,091              | 3,958              |
| CAMD - Totals                 | LD   | 11,141             | 11,802             | 11,799             | 12,173             | 11,816             |
|                               | UD   | 8,433              | 7,707              | 7,909              | 7,663              | 7,747              |
|                               | GRAD | 524                | 442                | 375                | 567                | 776                |
|                               | TOT  | 20,098             | 19,951             | 20,083             | 20,403             | 20,339             |

### **College of Business Administration**

|                                    |      | Sum-Spr | Sum-Spr | Sum-Spr | Sum-Spr | Sum-Spr |
|------------------------------------|------|---------|---------|---------|---------|---------|
| Department                         |      | 2004-05 | 2005-06 | 2006-07 | 2007-08 | 2008-09 |
| Accounting                         | LD   | 5,745   | 5,886   | 5,661   | 5,484   | 4,887   |
|                                    | UD   | 5,460   | 5,491   | 5,415   | 5,730   | 5,689   |
|                                    | GRAD | 363     | 288     | 135     | 30      | 9       |
|                                    | TOT  | 11,568  | 11,665  | 11,211  | 11,244  | 10,585  |
| Economics and International        | LD   | 6,660   | 6,975   | 6,930   | 7,947   | 9,417   |
| Business*                          | UD   | 1,208   | 1,406   | 1,465   | 1,584   | 1,563   |
|                                    | GRAD | 354     | 258     | 162     | 15      | 9       |
|                                    | TOT  | 8,222   | 8,639   | 8,557   | 9,546   | 10,989  |
| Finance*                           | LD   | 4,326   | 4,395   | 3,696   | 2,895   | 2,205   |
|                                    | UD   | 6,622   | 6,928   | 7,225   | 11,246  | 11,702  |
|                                    | GRAD | 603     | 516     | 167     | 21      | 0       |
|                                    | TOT  | 11,551  | 11,839  | 11,088  | 14,162  | 13,907  |
| General Business*                  | LD   | 1,839   | 2,493   | 2,445   |         |         |
|                                    | UD   | 6,711   | 7,333   | 7,036   |         |         |
|                                    | GRAD | 303     | 261     | 1,447   |         |         |
|                                    | TOT  | 8,853   | 10,087  | 10,928  |         |         |
| Information Systems and Operations | LD   | 418     | 498     | 398     | 392     | 445     |
| Management                         | UD   | 8,496   | 7,566   | 7,095   | 6,971   | 6,663   |
|                                    | GRAD | 553     | 297     | 74      | 10      | 0       |
|                                    | TOT  | 9,467   | 8,361   | 7,567   | 7,373   | 7,108   |
| Management*                        | LD   | 0       | 0       | 0       | 1,149   | 213     |
|                                    | UD   | 9,476   | 10,096  | 9,618   | 10,195  | 9,813   |
|                                    | GRAD | 627     | 558     | 471     | 2,396   | 2,585   |
|                                    | TOT  | 10,103  | 10,654  | 10,089  | 13,740  | 12,611  |
| Marketing*                         | LD   | 798     | 702     | 756     | 705     | 876     |
|                                    | UD   | 8,247   | 8,725   | 8,265   | 11,932  | 10,709  |
|                                    | GRAD | 315     | 321     | 180     | 42      | 0       |
|                                    | TOT  | 9,360   | 9,748   | 9,201   | 12,679  | 11,585  |
| Military Science                   | LD   | 296     | 319     | 425     | 317     | 302     |
| ,                                  | UD   | 212     | 246     | 231     | 255     | 183     |
|                                    | GRAD | 0       | 0       | 0       | 0       | 0       |
|                                    | TOT  | 508     | 565     | 656     | 572     | 485     |
| CBA - Totals                       | LD   | 20,082  | 21,268  | 20,311  | 18,889  | 18,345  |
|                                    | UD   | 46,432  | 47,791  | 46,350  | 47,913  | 46,322  |
|                                    | GRAD | 3,118   | 2,499   | 2,636   | 2,514   | 2,603   |
|                                    | TOT  | 69,632  | 71,558  | 69,297  | 69,316  | 67,270  |

<sup>\*</sup> Due to restructuring in 2007, General Business courses were reassigned to the Economics and International Business, Finance, Management, and Marketing departments.

**College of Education and Professional Studies** 

|                                |      | Sum-Spr | Sum-Spr | Sum-Spr | Sum-Spr | Sum-Spr |
|--------------------------------|------|---------|---------|---------|---------|---------|
| Department                     |      | 2004-05 | 2005-06 | 2006-07 | 2007-08 | 2008-09 |
| Advanced Professional Services | LD   | 0       | 0       | 0       | 0       | 0       |
|                                | UD   | 784     | 806     | 852     | 782     | 902     |
|                                | GRAD | 2,793   | 2,691   | 2,759   | 2,977   | 3,150   |
|                                | TOT  | 3,577   | 3,497   | 3,611   | 3,759   | 4,052   |
| Curriculum and Instruction     | LD   | 0       | 0       | 0       | 0       | 0       |
|                                | UD   | 4,009   | 4,325   | 4,214   | 4,024   | 4,799   |
|                                | GRAD | 1,354   | 927     | 1,027   | 1,108   | 1,763   |
|                                | TOT  | 5,363   | 5,252   | 5,241   | 5,132   | 6,562   |
| Human Environmental Sciences   | LD   | 5,593   | 5,966   | 6,423   | 6,139   | 6,240   |
|                                | UD   | 4,304   | 4,531   | 4,598   | 5,029   | 4,826   |
|                                | GRAD | 704     | 840     | 697     | 939     | 973     |
|                                | TOT  | 10,601  | 11,337  | 11,718  | 12,107  | 12,039  |
| Kinesiology and Health Studies | LD   | 12,086  | 12,344  | 12,270  | 11,780  | 10,178  |
|                                | UD   | 6,225   | 6,899   | 7,080   | 7,157   | 7,631   |
|                                | GRAD | 456     | 477     | 492     | 493     | 568     |
|                                | TOT  | 18,767  | 19,720  | 19,842  | 19,430  | 18,377  |
| Occupational and Technology    | LD   | 1,491   | 1,911   | 1,500   | 1,263   | 1,197   |
| Education                      | UD   | 4,627   | 5,049   | 5,592   | 5,898   | 6,373   |
|                                | GRAD | 2,379   | 2,190   | 2,178   | 2,223   | 2,166   |
|                                | TOT  | 8,497   | 9,150   | 9,270   | 9,384   | 9,736   |
| Professional Teacher Education | LD   | 0       | 0       | 0       | 0       | 0       |
|                                | UD   | 7,835   | 8,780   | 7,370   | 7,294   | 7,374   |
|                                | GRAD | 1,543   | 1,384   | 1,288   | 1,611   | 1,848   |
|                                | TOT  | 9,378   | 10,164  | 8,658   | 8,905   | 9,222   |
| Psychology                     | LD   | 8,846   | 9,333   | 8,715   | 7,971   | 7,857   |
|                                | UD   | 4,241   | 4,279   | 4,390   | 4,351   | 4,539   |
|                                | GRAD | 2,033   | 2,099   | 2,366   | 2,594   | 2,463   |
|                                | TOT  | 15,120  | 15,711  | 15,471  | 14,916  | 14,859  |
| Special Services               | LD   | 603     | 588     | 594     | 576     | 558     |
|                                | UD   | 4,421   | 4,391   | 4,085   | 4,353   | 4,313   |
|                                | GRAD | 1,570   | 1,639   | 1,611   | 1,695   | 1,867   |
|                                | TOT  | 6,594   | 6,618   | 6,290   | 6,624   | 6,738   |
| CEPS - Totals                  | LD   | 28,619  | 30,142  | 29,502  | 27,729  | 26,030  |
|                                | UD   | 36,446  | 39,060  | 38,181  | 38,888  | 40,757  |
|                                | GRAD | 12,832  | 12,247  | 12,418  | 13,640  | 14,798  |
|                                | TOT  | 77,897  | 81,449  |         | 80,257  | 81,585  |

## **College of Liberal Arts**

|                                   |      | Sum-Spr | Sum-Spr | Sum-Spr | Sum-Spr | Sum-Spr |
|-----------------------------------|------|---------|---------|---------|---------|---------|
| Department                        |      | 2004-05 | 2005-06 | 2006-07 | 2007-08 | 2008-09 |
| English                           | LD   | 17,754  | 17,580  | 16,341  | 16,107  | 16,446  |
|                                   | UD   | 5,491   | 6,027   | 5,788   | 5,730   | 5,768   |
|                                   | GRAD | 1,381   | 1,420   | 1,229   | 1,264   | 1,406   |
|                                   | TOT  | 24,626  | 25,027  | 23,358  | 23,101  | 23,620  |
| History and Geography             | LD   | 14,703  | 14,757  | 14,190  | 12,981  | 12,804  |
|                                   | UD   | 3,814   | 3,706   | 3,778   | 3,951   | 4,001   |
|                                   | GRAD | 415     | 414     | 330     | 375     | 396     |
|                                   | TOT  | 18,932  | 18,877  | 18,298  | 17,307  | 17,201  |
| Humanities & Philosophy           | LD   | 19,776  | 19,449  | 17,940  | 16,488  | 14,637  |
|                                   | UD   | 1,965   | 2,017   | 1,769   | 1,811   | 1,840   |
|                                   | GRAD | 21      | 12      | 30      | 18      | 21      |
|                                   | TOT  | 21,762  | 21,478  | 19,739  | 18,317  | 16,498  |
| Mass Communication                | LD   | 15,347  | 14,954  | 12,394  | 11,451  | 11,007  |
|                                   | UD   | 8,092   | 8,206   | 9,253   | 8,651   | 9,192   |
|                                   | GRAD | 48      | 57      | 72      | 33      | 21      |
|                                   | TOT  | 23,487  | 23,217  | 21,719  | 20,135  | 20,220  |
| Modern Languages, Literature, and | LD   | 7,025   | 8,447   | 9,456   | 9,016   | 9,154   |
| Cultural Studies                  | UD   | 702     | 621     | 710     | 606     | 796     |
|                                   | GRAD | 9       | 21      | 30      | 33      | 33      |
|                                   | TOT  | 7,736   | 9,089   | 10,196  | 9,655   | 9,983   |
| Political Science                 | LD   | 7,902   | 8,493   | 8,796   | 8,361   | 8,331   |
|                                   | UD   | 2,687   | 3,171   | 2,878   | 2,296   | 1,731   |
|                                   | GRAD | 410     | 201     | 274     | 202     | 204     |
|                                   | TOT  | 10,999  | 11,865  | 11,948  | 10,859  | 10,266  |
| Sociology, Criminal Justice, and  | LD   | 6,097   | 5,274   | 5,438   | 5,294   | 5,140   |
| Substance Abuse Studies           | UD   | 8,691   | 9,220   | 8,832   | 8,675   | 8,919   |
|                                   | GRAD | 1,049   | 618     | 730     | 599     | 801     |
|                                   | TOT  | 15,837  | 15,112  | 15,000  | 14,568  | 14,860  |
| CLA - Totals                      | LD   | 88,604  | 88,954  | 84,555  | 79,698  | 77,519  |
|                                   | UD   | 31,442  | 32,968  | 33,008  | 31,720  | 32,247  |
|                                   | GRAD | 3,333   | 2,743   | 2,695   | 2,524   | 2,882   |
|                                   | TOT  | 123,379 | 124,665 | 120,258 | 113,942 | 112,648 |

# **College of Mathematics and Science**

|                            |      | Sum-Spr | Sum-Spr | Sum-Spr | Sum-Spr | Sum-Spr |
|----------------------------|------|---------|---------|---------|---------|---------|
| Department                 |      | 2004-05 | 2005-06 | 2006-07 | 2007-08 | 2008-09 |
| Biology                    | LD   | 19,041  | 19,203  | 18,902  | 19,690  | 20,095  |
|                            | UD   | 2,521   | 2,627   | 2,696   | 2,776   | 2,923   |
|                            | GRAD | 186     | 206     | 176     | 161     | 192     |
|                            | TOT  | 21,748  | 22,036  | 21,774  | 22,627  | 23,210  |
| Chemistry                  | LD   | 6,100   | 6,275   | 6,449   | 6,942   | 7,178   |
|                            | UD   | 2,970   | 3,182   | 3,465   | 3,175   | 3,241   |
|                            | GRAD | 462     | 563     | 468     | 465     | 376     |
|                            | TOT  | 9,532   | 10,020  | 10,382  | 10,582  | 10,795  |
| Computer Science           | LD   | 5,787   | 4,638   | 3,990   | 3,396   | 3,096   |
|                            | UD   | 1,838   | 1,403   | 999     | 829     | 931     |
|                            | GRAD | 33      | 99      | 144     | 42      | 72      |
|                            | TOT  | 7,658   | 6,140   | 5,133   | 4,267   | 4,099   |
| Engineering and Physics    | LD   | 8,643   | 8,272   | 8,334   | 8,454   | 8,225   |
|                            | UD   | 1,791   | 1,823   | 1,717   | 1,640   | 1,706   |
|                            | GRAD | 69      | 113     | 60      | 41      | 87      |
|                            | TOT  | 10,503  | 10,208  | 10,111  | 10,135  | 10,018  |
| Funeral Service            | LD   | 357     | 369     | 341     | 318     | 267     |
|                            | UD   | 2,879   | 2,756   | 2,547   | 2,469   | 2,404   |
|                            | GRAD | 0       | 0       | 0       | 0       | 0       |
|                            | TOT  | 3,236   | 3,125   | 2,888   | 2,787   | 2,671   |
| Mathematics and Statistics | LD   | 15,579  | 16,322  | 16,400  | 16,741  | 17,135  |
|                            | UD   | 1,574   | 1,711   | 1,900   | 1,730   | 1,648   |
|                            | GRAD | 78      | 121     | 195     | 291     | 301     |
|                            | TOT  | 17,231  | 18,154  | 18,495  | 18,762  | 19,084  |
| Nursing                    | LD   | 1,690   | 1,788   | 1,693   | 2,069   | 1,956   |
|                            | UD   | 3,980   | 3,921   | 4,963   | 5,221   | 5,567   |
|                            | GRAD | 130     | 90      | 51      | 69      | 48      |
|                            | TOT  | 5,800   | 5,799   | 6,707   | 7,359   | 7,571   |
| CMS - Totals               | LD   | 57,197  | 56,867  | 56,109  | 57,610  | 57,952  |
|                            | UD   | 17,553  | 17,423  | 18,287  | 17,840  | 18,420  |
|                            | GRAD | 958     | 1,192   | 1,094   | 1,069   | 1,076   |
|                            | TOT  | 75,708  | 75,482  | 75,490  | 76,519  | 77,448  |

# **College Totals**

|                                 |      | Sum-Spr | Sum-Spr | Sum-Spr | Sum-Spr | Sum-Spr |
|---------------------------------|------|---------|---------|---------|---------|---------|
|                                 |      | 2004-05 | 2005-06 | 2006-07 | 2007-08 | 2008-09 |
| College of                      | LD   | 11,141  | 11,802  | 11,799  | 12,173  | 11,816  |
| Arts, Media, and Design         | UD   | 8,433   | 7,707   | 7,909   | 7,663   | 7,747   |
|                                 | GRAD | 524     | 442     | 375     | 567     | 776     |
|                                 | TOT  | 20,098  | 19,951  | 20,083  | 20,403  | 20,339  |
| College of                      | LD   | 20,082  | 21,268  | 20,311  | 18,889  | 18,345  |
| <b>Business Administration</b>  | UD   | 46,432  | 47,791  | 46,350  | 47,913  | 46,322  |
|                                 | GRAD | 3,118   | 2,499   | 2,636   | 2,514   | 2,603   |
|                                 | TOT  | 69,632  | 71,558  | 69,297  | 69,316  | 67,270  |
| College of Education and        | LD   | 28,619  | 30,142  | 29,502  | 27,729  | 26,030  |
| Professional Studies            | UD   | 36,446  | 39,060  | 38,181  | 38,888  | 40,757  |
|                                 | GRAD | 12,832  | 12,247  | 12,418  | 13,640  | 14,798  |
|                                 | TOT  | 77,897  | 81,449  | 80,101  | 80,257  | 81,585  |
| College of                      | LD   | 88,604  | 88,954  | 84,555  | 79,698  | 77,519  |
| Liberal Arts                    | UD   | 31,442  | 32,968  | 33,008  | 31,720  | 32,247  |
|                                 | GRAD | 3,333   | 2,743   | 2,695   | 2,524   | 2,882   |
|                                 | TOT  | 123,379 | 124,665 | 120,258 | 113,942 | 112,648 |
| College of                      | LD   | 57,197  | 56,867  | 56,109  | 57,610  | 57,952  |
| Mathematics and Science         | UD   | 17,553  | 17,423  | 18,287  | 17,840  | 18,420  |
|                                 | GRAD | 958     | 1,192   | 1,094   | 1,069   | 1,076   |
|                                 | TOT  | 75,708  | 75,482  | 75,490  | 76,519  | 77,448  |
| <b>University Level Courses</b> | LD   | 774     | 1,357   | 1,808   | 3,555   | 3,370   |
|                                 | UD   | 147     | 38      | 3       | 414     | 358     |
|                                 | GRAD | 0       | 0       | 0       | 0       | 0       |
|                                 | TOT  | 921     | 1,395   | 1,811   | 3,969   | 3,728   |

| <b>University Totals</b> | LD   | 206,417 | 210,390 | 204,084 | 199,654 | 195,032 |
|--------------------------|------|---------|---------|---------|---------|---------|
|                          | UD   | 140,453 | 144,987 | 143,738 | 144,438 | 145,851 |
|                          | GRAD | 20,765  | 19,123  | 19,218  | 20,314  | 22,135  |
|                          | TOT  | 367,635 | 374,500 | 367,040 | 364,406 | 363,018 |

|                     | ]        | Fall 2005 |        | ]        | Fall 2006 |        | Fall     | 2007    |        | ]        | Fall 2008 |        |          | Fall 2009 |        |
|---------------------|----------|-----------|--------|----------|-----------|--------|----------|---------|--------|----------|-----------|--------|----------|-----------|--------|
|                     | No. of   | Credit    | Avg    | No. of   | Credit    | Avg    | No. of   | Credit  | Avg    | No. of   | Credit    | Avg    | No. of   | Credit    | Avg    |
|                     | Students | Hours     | Cr Hrs | Students | Hours     | Cr Hrs | Students | Hours   | Cr Hrs | Students | Hours     | Cr Hrs | Students | Hours     | Cr Hrs |
| Full Time           |          |           |        |          |           |        |          |         |        |          |           |        |          |           |        |
| Freshmen            | 3,261    | 44,603    | 13.7   | 3,198    | 43,691    | 13.7   | 3,050    | 41,636  | 13.7   | 2,774    | 38,075    | 13.7   | 2,885    | 39,473    | 13.7   |
| Sophomores          | 2,060    | 28,480    | 13.8   | 1,930    | 26,601    | 13.8   | 1,919    | 26,333  | 13.7   | 1,839    | 25,446    | 13.8   | 1,869    | 25,924    | 13.9   |
| Juniors             | 2,371    | 32,982    | 13.9   | 2,342    | 32,292    | 13.8   | 2,281    | 31,732  | 13.9   | 2,252    | 31,467    | 14.0   | 2,252    | 31,244    | 13.9   |
| Seniors             | 2,776    | 38,514    | 13.9   | 2,714    | 37,846    | 13.9   | 2,695    | 37,621  | 14.0   | 2,742    | 38,171    | 13.9   | 2,844    | 39,339    | 13.8   |
| Post-Baccalaureates | 44       | 575       | 13.1   | 30       | 404       | 13.5   | 28       | 360     | 12.9   | 20       | 255       | 12.8   | 25       | 312       | 12.5   |
| Graduates           | 448      | 4,590     | 10.2   | 496      | 5,134     | 10.4   | 538      | 5,483   | 10.2   | 540      | 5,469     | 10.1   | 639      | 6,630     | 10.4   |
| Total Full Time     | 10,960   | 149,744   | 13.7   | 10,710   | 145,968   | 13.6   | 10,511   | 143,165 | 13.6   | 10,167   | 138,883   | 13.7   | 10,514   | 142,922   | 13.6   |
|                     |          |           |        |          |           |        |          |         |        |          |           |        |          |           |        |
| Part Time           |          |           |        |          |           |        |          |         |        |          |           |        |          |           |        |
| Freshmen            | 1,002    | 6,897     | 6.9    | 1,035    | 7,029     | 6.8    | 1,171    | 7,772   | 6.6    | 1,390    | 9,642     | 6.9    | 1,417    | 10,198    | 7.2    |
| Sophomores          | 595      | 4,446     | 7.5    | 579      | 4,129     | 7.1    | 601      | 4,489   | 7.5    | 577      | 4,295     | 7.4    | 504      | 3,781     | 7.5    |
| Juniors             | 822      | 5,854     | 7.1    | 780      | 5,438     | 7.0    | 774      | 5,420   | 7.0    | 748      | 5,300     | 7.1    | 768      | 5,479     | 7.1    |
| Seniors             | 1,551    | 10,357    | 6.7    | 1,669    | 11,135    | 6.7    | 1,694    | 11,299  | 6.7    | 1,697    | 11,235    | 6.6    | 1,733    | 11,740    | 6.8    |
| Post-Baccalaureates | 147      | 684       | 4.7    | 152      | 740       | 4.9    | 126      | 583     | 4.6    | 117      | 571       | 4.9    | 116      | 568       | 4.9    |
| Graduates           | 876      | 4,157     | 4.7    | 798      | 3,693     | 4.6    | 876      | 4,133   | 4.7    | 1,028    | 4,845     | 4.7    | 1,040    | 5,034     | 4.8    |
| Total Part Time     | 4,993    | 32,395    | 6.5    | 5,013    | 32,164    | 6.4    | 5,242    | 33,696  | 6.4    | 5,557    | 35,888    | 6.5    | 5,578    | 36,800    | 6.6    |
|                     |          |           |        |          |           |        |          |         |        |          |           |        |          |           |        |
| Total               |          |           |        |          |           |        |          |         |        |          |           |        |          |           |        |
| Freshmen            | 4,263    | 51,500    | 12.1   | 4,233    | 50,720    | 12.0   | 4,221    | 49,408  | 11.7   | 4,164    | 47,717    | 11.5   | 4,302    | 49,671    | 11.5   |
| Sophomores          | 2,655    | 32,926    | 12.4   | 2,509    | 30,730    | 12.2   | 2,520    | 30,822  | 12.2   | 2,416    | 29,741    | 12.3   | 2,373    | 29,705    | 12.5   |
| Juniors             | 3,193    | 38,836    | 12.2   | 3,122    | 37,730    | 12.1   | 3,055    | 37,152  | 12.2   | 3,000    | 36,767    | 12.3   | 3,020    | 36,723    | 12.2   |
| Seniors             | 4,327    | 48,871    | 11.3   | 4,383    | 48,981    | 11.2   | 4,389    | 48,920  | 11.1   | 4,439    | 49,406    | 11.1   | 4,577    | 51,079    | 11.2   |
| Post-Baccalaureates | 191      | 1,259     | 6.6    | 182      | 1,144     | 6.3    | 154      | 943     | 6.1    | 137      | 826       | 6.0    | 141      | 880       | 6.2    |
| Graduates           | 1,324    | 8,747     | 6.6    | 1,294    | 8,827     | 6.8    | 1,414    | 9,616   | 6.8    | 1,568    | 10,314    | 6.6    | 1,679    | 11,664    | 6.9    |
| Grand Total         | 15,953   | 182,139   | 11.4   | 15,723   | 178,132   | 11.3   | 15,753   | 176,861 | 11.2   | 15,724   | 174,771   | 11.1   | 16,092   | 179,722   | 11.2   |

### ETHNIC PROFILE\*

|                    | 2004-05    |          | 2005       | 5-06     | 2006       | <b>5-07</b> | 2007       | -08      | 2008-09    |          |
|--------------------|------------|----------|------------|----------|------------|-------------|------------|----------|------------|----------|
|                    | Bachelor's | Master's | Bachelor's | Master's | Bachelor's | Master's    | Bachelor's | Master's | Bachelor's | Master's |
| Caucasian          | 1,441      | 322      | 1,457      | 335      | 1,546      | 304         | 1,505      | 284      | 1,530      | 301      |
| African-American   | 142        | 24       | 154        | 24       | 166        | 27          | 169        | 23       | 196        | 32       |
| American Indian    | 91         | 13       | 104        | 14       | 113        | 8           | 91         | 23       | 115        | 26       |
| Asian              | 86         | 8        | 59         | 10       | 68         | 12          | 84         | 9        | 76         | 11       |
| Hispanic           | 61         | 11       | 51         | 19       | 56         | 12          | 64         | 11       | 80         | 13       |
| International-SV** | 251        | 87       | 220        | 37       | 257        | 56          | 172        | 48       | 189        | 47       |
| Not Declared       | 42         | 3        | 67         | 10       | 85         | 8           | 110        | 8        | 133        | 5        |
| Total              | 2,114      | 468      | 2,112      | 449      | 2,291      | 427         | 2,195      | 406      | 2,319      | 435      |

<sup>\*\*</sup>Students who do not have resident status.

### **GENDER PROFILE\***

|        | 2004-05    |          | 2005-06 2006-07 2007-08 |          | 2007-08    |          | 2008       | 3-09     |            |          |
|--------|------------|----------|-------------------------|----------|------------|----------|------------|----------|------------|----------|
|        | Bachelor's | Master's | Bachelor's              | Master's | Bachelor's | Master's | Bachelor's | Master's | Bachelor's | Master's |
| Male   | 838        | 162      | 815                     | 129      | 924        | 120      | 847        | 104      | 888        | 111      |
| Female | 1,276      | 306      | 1,297                   | 320      | 1,367      | 307      | 1,348      | 302      | 1,431      | 324      |

# ORIGIN OF GRADUATING STUDENTS\*

|                               | 2004-05 | 2005-06 | 2006-07 | 2007-08 | 2008-09 |
|-------------------------------|---------|---------|---------|---------|---------|
| <b>Undergraduate Students</b> |         |         |         |         |         |
| Started at UCO                | 973     | 884     | 731     | 565     | 565     |
| Two-Year Transfer             | 502     | 481     | 646     | 751     | 758     |
| Four-Year Transfer            | 159     | 265     | 373     | 313     | 426     |
| Both 2 & 4 Year Transfer      | 504     | 482     | 541     | 566     | 570     |
| Total                         | 2,138   | 2,112   | 2,291   | 2,195   | 2,319   |

<sup>\*</sup> Students may earn more than one degree; therefore, this is not representative of headcount.

# Baccalaureate Degree Profile Summer 2008 - Fall 2008 - Spring 2009

These figures represent students awarded baccalaureate degrees, not total degrees awarded (some students earned multiple degrees in the given time frame).

| Gender | Number | Percentage |
|--------|--------|------------|
| Male   | 885    | 38.3%      |
| Female | 1,428  | 61.7%      |
| Total  | 2,313  | 100.0%     |

| Ethnicity        | Number | Percentage |
|------------------|--------|------------|
| Caucasian        | 1,528  | 66.1%      |
| African American | 196    | 8.5%       |
| American Indian  | 115    | 5.0%       |
| Asian            | 75     | 3.2%       |
| Hispanic         | 80     | 3.5%       |
| International    | 186    | 8.0%       |
| Not Declared     | 133    | 5.8%       |
| Total            | 2,313  | 100.0%     |

| Age at Graduation | Number | Percentage |  |  |
|-------------------|--------|------------|--|--|
| 20 & Under        | 2      | 0.1%       |  |  |
| 21-25             | 1,378  | 59.6%      |  |  |
| 26-30             | 450    | 19.5%      |  |  |
| 31 & Over         | 324    | 14.0%      |  |  |
| Unknown           | 159    | 6.9%       |  |  |
| Total             | 2,313  | 100.0%     |  |  |
| Average Age       |        | 27         |  |  |

| Origin              | Number | Percentage |
|---------------------|--------|------------|
| In-State - Total    | 1,601  | 69.2%      |
| In State - OKC MSA* | 1,217  | 52.6%      |
| In State - Non-MSA  | 384    | 16.6%      |
| Out-of-State        | 106    | 4.6%       |
| International       | 186    | 8.0%       |
| Unknown**           | 420    | 18.2%      |
| Total               | 2,313  | 100.0%     |

<sup>\*</sup> OKC MSA includes Canadian, Cleveland, Logan, McClain, Oklahoma, and Pottawatomie counties.

 $<sup>^{\</sup>star\star}$  Many of these students were in the system prior to the collection of SOASUPL, which collects student origin.

| Degrees                   | Number | Percentage |
|---------------------------|--------|------------|
| Single Major Only         | 1,685  | 72.8%      |
| Single Major with a Minor | 575    | 24.9%      |
| 2nd Bachelor Degree       | 32     | 1.4%       |
| Double Majors             | 21     | 0.9%       |
| Total                     | 2,313  | 100.0%     |

| Top 3 Mailing Zip Codes | Number | Percentage |
|-------------------------|--------|------------|
| 1. 73034 - Edmond       | 306    | 13.2%      |
| 2. 73013 - Edmond       | 134    | 5.8%       |
| 3. 73003 - Edmond       | 157    | 6.8%       |

| GPA/Hours at Graduation | Avg. GPA | Avg. Hours |
|-------------------------|----------|------------|
| UCO                     | 3.09     | 96         |
| Transfer                | 3.06     | 55         |
| Overall                 | 3.07     | 138        |

| ACT Scores        | Number | Percentage |
|-------------------|--------|------------|
| 0-16              | 61     | 2.6%       |
| 17-18             | 167    | 7.2%       |
| 19-20             | 259    | 11.2%      |
| 21-22             | 261    | 11.3%      |
| 23-24             | 220    | 9.5%       |
| 25-26             | 141    | 6.1%       |
| 27-28             | 67     | 2.9%       |
| 29-30             | 29     | 1.3%       |
| 31-36             | 18     | 0.8%       |
| Unknown           | 1,090  | 47.1%      |
| Total             | 2,313  | 100.0%     |
| Average ACT Score |        | 22         |

| Admit Type          | Number | Percentage |
|---------------------|--------|------------|
| First Time Freshmen | 745    | 32.2%      |
| Transfer Students   | 1,106  | 47.8%      |
| All Other Admits    | 462    | 20.0%      |
| Total               | 2,313  | 100.0%     |

| First Time Freshmen |        |            |  |  |  |  |  |  |  |
|---------------------|--------|------------|--|--|--|--|--|--|--|
| Graduated within*   | Number | Percentage |  |  |  |  |  |  |  |
| Less than 4 years   | 8      | 1.1%       |  |  |  |  |  |  |  |
| 4 years             | 206    | 27.7%      |  |  |  |  |  |  |  |
| 5 years             | 341    | 45.8%      |  |  |  |  |  |  |  |
| 6 years             | 127    | 17.0%      |  |  |  |  |  |  |  |
| More than 6 years   | 63     | 8.5%       |  |  |  |  |  |  |  |
| Total               | 745    | 100.0%     |  |  |  |  |  |  |  |

<sup>\*</sup> Amount of time lapsed between first admission to UCO and graduation.

| Transfers         |        |            |  |  |  |  |  |  |  |
|-------------------|--------|------------|--|--|--|--|--|--|--|
| Graduated within* | Number | Percentage |  |  |  |  |  |  |  |
| Less than 2 years | 24     | 2.2%       |  |  |  |  |  |  |  |
| 2 years           | 243    | 22.0%      |  |  |  |  |  |  |  |
| 3 years           | 372    | 33.6%      |  |  |  |  |  |  |  |
| 4 years           | 248    | 22.4%      |  |  |  |  |  |  |  |
| More than 4 years | 219    | 19.8%      |  |  |  |  |  |  |  |
| Total             | 1,106  | 100.0%     |  |  |  |  |  |  |  |

<sup>\*</sup> Amount of time lapsed between first admission to UCO and graduation.

| International Students      | - Origin by | Country    |
|-----------------------------|-------------|------------|
| Country                     | Number      | Percentage |
| Japan                       | 82          | 44.1%      |
| Nepal                       | 18          | 9.7%       |
| Taiwan                      | 12          | 6.5%       |
| Pakistan                    | 10          | 5.4%       |
| Bulgaria                    | 7           | 3.8%       |
| India                       | 7           | 3.8%       |
| Kenya                       | 6           | 3.2%       |
| Malaysia                    | 6           | 3.2%       |
| Korea, Republic of          | 5           | 2.7%       |
| China (Peoples Republic of) | 4           | 2.2%       |
| Indonesia                   | 3           | 1.6%       |
| Morocco                     | 2           | 1.1%       |
| Nigeria                     | 2           | 1.1%       |
| Albania                     | 1           | 0.5%       |
| Australia                   | 1           | 0.5%       |
| Bangladesh                  | 1           | 0.5%       |
| Bolivia                     | 1           | 0.5%       |
| Cameroon                    | 1           | 0.5%       |
| Ethiopia                    | 1           | 0.5%       |
| Macedonia                   | 1           | 0.5%       |
| Mauritius                   | 1           | 0.5%       |
| Nigeria                     | 1           | 0.5%       |
| Peru                        | 1           | 0.5%       |
| South Africa                | 1           | 0.5%       |
| Spain                       | 1           | 0.5%       |
| Togo                        | 1           | 0.5%       |
| Uganda                      | 1           | 0.5%       |
| Vietnam                     | 1           | 0.5%       |
| Zimbabwe                    | 1           | 0.5%       |
| Unknown *                   | 6           | 3.2%       |
| Total                       | 186         | 100.0%     |

<sup>\*</sup> Many of these students were in the system prior to the collection of SOASUPL, which collects student origin.

# College of Arts, Media, and Design

| College of A    | 1 65, 141641 | a, and Desi   | igii        |           |  |         | Under   | graduate D | Degrees |         |
|-----------------|--------------|---------------|-------------|-----------|--|---------|---------|------------|---------|---------|
| REGENTS         |              |               |             | ADDED/    |  | SM-SP   | SM-SP   | SM-SP      | SM-SP   | SM-SP   |
| CODE            | DEPT.        | DEGREE        | MAJOR       | (DELETED) | DESCRIPTION                                  | 2004-05 | 2005-06 | 2006-07    | 2007-08 | 2008-09 |
| 003             | ART          | B.A.          | 817         | (2001)    | Art-Photographic Arts                        | 0       | 0       | 1          | 0       | 0       |
| 003             | ART          | B.A.          | 821         | (2001)    | Art-Graphic Arts                             | 0       | 0       | 6          | 0       | 0       |
| 003             | ART          | B.A.          | 824         | (2001)    | Art-Formation Arts                           | 0       | 0       | 3          | 0       | 0       |
| 003             | ART          | B.F.A.        | 1000        | (2001)    | Art-Formation Arts                           | 1       | 6       | 0          | 2       | 0       |
| 003             | ART          | B.F.A.        | 1001        | (2001)    | Art-Graphic Arts                             | 12      | 6       | 0          | 0       | 0       |
| 003             | ART          | B.F.A.        | 1002        | (2005)    | Art-Photographic Arts                        | 7       | 4       | 7          | 1       | 1       |
| 003             | ART          | B.F.A.        | 1003        | (2005)    | Art-2Dimensional Studio                      | 4       | 8       | 6          | 9       | 2       |
| 003             | ART          | B.F.A.        | 1004        | (2005)    | Art-3Dimensional Studio                      | 1       | 3       | 4          | 2       | 0       |
| 003             | ART          | B.F.A.        | 1005        | 2001      | Art-Art History                              | 1       | 0       | 1          | 1       | 7       |
| 003             | ART          | B.F.A.        | 1006        | 2005      | Art-Art Studio                               | na      | 0       | 2          | 9       | 10      |
| 003 - Art Progr | ram Total    |               |             |           |  | 26      | 27      | 30         | 24      | 20      |
| 004             | ART          | B.A.Ed.       | 810         | (2001)    | Art Education                                | 0       | 0       | 3          | 0       | 0       |
| 004             | ART          | B.F.A.Ed.     | 1020        |           | Art Education                                | 4       | 11      | 9          | 8       | 9       |
| 004 - Art Educ  | ation Prog   | ram Total     |             |           |  | 4       | 11      | 12         | 8       | 9       |
| 126             | MUSIC        | B.M.          | 841         | (2001)    | Music-Music Theatre                          | 0       | 1       | 0          | 0       | 0       |
| 126             | MUSIC        | B.M.          | 1060        |           | Music-Music Theatre                          | 6       | 6       | 2          | 2       | 7       |
| 126             | MUSIC        | B.M.          | 1061        |           | Music-Piano                                  | 1       | 1       | 2          | 0       | 1       |
| 126             | MUSIC        | B.M.          | 1062        |           | Music-Vocal                                  | 1       | 0       | 1          | 1       | 5       |
| 126             | MUSIC        | B.M.          | 1063        |           | Music-Percussion                             | 0       | 0       | 0          | 2       | 2       |
| 126             | MUSIC        | B.M.          | 1064        |           | Music-Wind                                   | 1       | 5       | 4          | 1       | 2       |
| 126             | MUSIC        | B.M.          | 1065        |           | Music-String                                 | 3       | 5       | 2          | 5       | 1       |
| 126             | MUSIC        | B.M.          | 1066        | 2006      | Music-Piano Performance and Pedagogy         | na      | 0       | 0          | 0       | 0       |
| 126 - Music Pro | ogram Tota   | al            |             |           |  | 12      | 18      | 11         | 11      | 18      |
| 127             | MUSIC        | B.M.Ed.       | 1080        |           | Music Education-Instrumental                 | 8       | 2       | 10         | 4       | 6       |
| 127             | MUSIC        | B.M.Ed.       | 1081        |           | Music Education-Vocal                        | 2       | 4       | 0          | 2       | 2       |
| 127 - Music Ed  | ucation Pr   | ogram Total   |             |           |  | 10      | 6       | 10         | 6       | 8       |
| 131             | TDMA         | B.F.A.Ed.     | 1124        | 2006      | Theatre Arts-Theatre/Communication Education | na      | 0       | 0          | 2       | 2       |
| 131 - Theatre/C | Communica    | ation Educati | ion Progran | n Total   |  | 0       | 0       | 0          | 2       | 2       |
| 173             | TDMA         | B.A.          | 719         | (2001)    | Dance Education                              | 0       | 0       | 1          | 0       | 0       |
| 173             | TDMA         | B.F.A.Ed.     | 1100        | (2001)    | Dance Education                              | 0       | 2       | 0          | 0       | 0       |
| 173             | TDMA         | B.F.A.        | 1101        | 2001      | Dance  | 2       | 4       | 5          | 11      | 7       |
| 173 - Dance Pr  | ogram Tot    | al            |             |           |  | 2       | 6       | 6          | 11      | 7       |
| 178             | TDMA         | B.A.          | 853         | (2001)    | Theatre Arts                                 | 0       | 0       | 2          | 0       | 0       |
| 178             | TDMA         | B.F.A.        | 1120        | (2005)    | Theatre Arts                                 | 10      | 11      | 13         | 13      | 2       |
| 178             | TDMA         | B.F.A.        | 1121        | (2006)    | Theatre Arts-Theatre Education Studies       | 1       | 1       | 1          | 0       | 1       |
| 178             | TDMA         | B.F.A.        | 1122        | 2005      | Theatre Arts-Performance                     | na      | 0       | 0          | 3       | 5       |
| 178             | TDMA         | B.F.A.        | 1123        | 2005      | Theatre Arts-Design and Technology           | na      | 0       | 1          | 2       | 3       |
| 178 - Theatre A | Arts Progra  | nm Total      |             |           | · · · · · · · · · · · · · · · · · · ·        | 11      | 12      | 17         | 18      | 11      |
| 182             | DESN         | B.A.          | 814         | (2001)    | Art-Graphic Design                           | 0       | 1       | 2          | 0       | 0       |
| 182             | DESN         | B.F.A.        | 1040        |           | Design-Graphic Design                        | 22      | 22      | 23         | 21      | 22      |
| 182             | DESN         | B.F.A.        | 1041        |           | Design-Interior Design                       | 16      | 22      | 20         | 18      | 22      |
| 182 - Design Pr | ogram Tot    | tal           |             |           |  | 38      | 45      | 45         | 39      | 44      |
| TOTAL CAMI      | D UG         |               |             |           |  | 103     | 125     | 131        | 119     | 119     |

# College of Arts, Media, and Design

| conege of h     | 1 65, 111041 | u, una Desi | <b>5</b> |           |  |         | Gra     | duate Deg | rees    |         |
|-----------------|--------------|-------------|----------|-----------|--|---------|---------|-----------|---------|---------|
| REGENTS         |              |             |          | ADDED/    |  | SM-SP   | SM-SP   | SM-SP     | SM-SP   | SM-SP   |
| CODE            | DEPT.        | DEGREE      | MAJOR    | (DELETED) | DESCRIPTION                                | 2004-05 | 2005-06 | 2006-07   | 2007-08 | 2008-09 |
| 128             | MUSIC        | M.M.        | 1610     |           | Music                                      | 6       | 2       | 1         | 3       | 16      |
| 128 - Music Pr  | ogram Tota   | al          |          |           |  | 6       | 2       | 1         | 3       | 16      |
| 150             | DESN         | M.F.A       | 1600     |           | Design                                     | 1       | 0       | 6         | 2       | 3       |
| 150 - Design Pr | rogram Tot   | al          |          |           |  | 1       | 0       | 6         | 2       | 3       |
| 190             | MUS          | M.M.        | 1621     | 2007      | Jazz Studies - Commercial Music Production | na      | na      | na        | 2       | 0       |
| 190 - Jazz Stud | lies Progra  | m Total     |          |           |  | 0       | 0       | 0         | 2       | 0       |
| TOTAL CAM       | D GRAD       |             |          |           |  | 7       | 2       | 7         | 7       | 19      |
| CAMD TOTA       | ī.           |             |          |           |  | 110     | 127     | 138       | 126     | 138     |

# **College of Business Administration**

| College of B   | usiness A    | ummstrat      | 1011    |           |   |         | Under   | graduate E | egrees  |         |
|----------------|--------------|---------------|---------|-----------|---|---------|---------|------------|---------|---------|
| REGENTS        |              |               |         | ADDED/    |   | SM-SP   | SM-SP   | SM-SP      | SM-SP   | SM-SP   |
| CODE           | DEPT.        | DEGREE        | MAJOR   | (DELETED) | DESCRIPTION                                       | 2004-05 | 2005-06 | 2006-07    | 2007-08 | 2008-09 |
| 001            | ACCTG        | B.S.          | 2000    |           | Accounting  | 86      | 112     | 105        | 86      | 106     |
| 001 - Accounti | ing Progran  | n Total       |         |           | ·   | 86      | 112     | 105        | 86      | 106     |
| 007            | GBUSN        | B.B.A.        | 2080    |           | Business Admin-Business Communication             | 5       | 3       | 6          | 6       | 4       |
| 007            | <b>GBUSN</b> | B.B.A.        | 2081    |           | Business Admin-General Business                   | 68      | 73      | 93         | 96      | 107     |
| 007            | GBUSN        | B.B.A.        | 2082    | 1999      | Business Admin-International Trade                | 31      | 30      | 43         | 35      | 30      |
| 007            | GBUSN        | B.B.A.        | 2083    | 1999      | Business Admin-Legal Studies                      | 7       | 6       | 7          | 8       | 6       |
| 007 - Business | Administra   | tion Prograi  | n Total |           |   | 111     | 112     | 149        | 145     | 147     |
| 013            | ECON         | B.B.A.        | 2040    |           | Economics   | 1       | 4       | 5          | 9       | 4       |
| 013            | <b>ECON</b>  | B.B.A.        | 2041    | 2003      | Economics-Public Administration                   | 0       | 1       | 1          | 1       | 1       |
| 013 - Economi  | cs Program   | Total         |         |           |   | 1       | 5       | 6          | 10      | 5       |
| 016            | FIN          | B.B.A.        | 2060    |           | Finance   | 86      | 106     | 90         | 107     | 114     |
| 016            | FIN          | B.B.A.        | 2061    |           | Finance-Insurance                                 | 3       | 2       | 5          | 10      | 7       |
| 016 - Finance  | Program To   | otal          |         |           |   | 89      | 108     | 95         | 117     | 121     |
| 020            | MNGMT        | B.B.A.        | 2120    |           | Management  | 57      | 81      | 55         | 57      | 57      |
| 020            | MNGMT        | B.B.A.        | 2121    |           | Management-Hotel & Food Service Admin             | 3       | 4       | 8          | 3       | 4       |
| 020            | MNGMT        | B.B.A.        | 2122    |           | Management-Human Resource Management              | 24      | 33      | 26         | 28      | 41      |
| 020            | MNGMT        | B.B.A.        | 2123    | 2001      | Management-Professional Golf Management           | 1       | 1       | 5          | 1       | 2       |
| 020            | MNGMT        | B.B.A.        | 2124    | (2003)    | Management-Public Administration                  | 0       | 0       | 0          | 0       | 0       |
| 020            | MNGMT        | B.B.A.        | 2125    | 2005      | Management-Small Business Management              | na      | 0       | 0          | 9       | 2       |
| 020 - Manager  | nent Progra  | ım Total      |         |           |   | 85      | 119     | 94         | 98      | 106     |
| 021            | MRKTG        | B.B.A.        | 158     |           | Business Administration-Fashion Merchandising     | 1       | 0       | 0          | 0       | 0       |
| 021            | MRKTG        | B.B.A.        | 2140    |           | Marketing   | 63      | 48      | 70         | 70      | 80      |
| 021            | MRKTG        | B.B.A.        | 2141    |           | Marketing-Integrated Marketing Communications     | 21      | 29      | 8          | 1       | 0       |
| 021            | MRKTG        | B.B.A.        | 2142    |           | Marketing-Purchasing & Material Mgt               | 1       | 3       | 2          | 2       | 0       |
| 021            | MRKTG        | B.B.A.        | 2143    | (2003)    | Marketing-Retail Management                       | 0       | 0       | 0          | 0       | 0       |
| 021 - Marketin | 0 0          |               |         |           |   | 86      | 80      | 80         | 73      | 80      |
| 029            | ECON         | B.A.          | 2020    |           | Economics   | 6       | 1       | 4          | 3       | 5       |
| 029            | ECON         | B.A.          | 2021    | 1999      | Economics-Applied Economics                       | 0       | 1       | 1          | 1       | 1       |
| 029 - Economi  |              |               |         |           |   | 6       | 2       | 5          | 4       | 6       |
| 176            | ISOM         | B.B.A.        | 2100    |           | Info & Oper Mngt-Mngt Information Systems         | 89      | 48      | 57         | 49      | 30      |
| 176            | ISOM         | B.B.A.        | 2101    |           | Info & Oper Mngt-Operations Management & Analysis | 27      | 10      | 21         | 21      | 18      |
| 176 - Informat | _            |               |         |           |   | 116     | 58      | 78         | 70      | 48      |
| 187            | GBUSN        | CERT          | 2180    | (2006)    | Certificate in Emerging Technologies              | 3       | 0       | 0          | 0       | 0       |
| 187 - Emergin  |              | gies Program  | n Total |           |   | 3       | 0       | 0          | 0       | 0       |
| TOTAL CBA      | UG           |               |         |           |   | 583     | 596     | 612        | 603     | 619     |
|                |              |               |         |           |   |         |         |            |         |         |
|                |              |               |         |           |   |         |         | duate Deg  |         |         |
| 008            | GBUSN        | M.B.A.        | 2600    |           | Business Administration                           | 89      | 61      | 60         | 70      | 51      |
| 008 - Business |              | ition Prograi | n Total |           |   | 89      | 61      | 60         | 70      | 51      |
| TOTAL CBA      | GRAD         |               |         |           |   | 89      | 61      | 60         | 70      | 51      |
| CBA TOTAL      |              |               |         |           |   | 672     | 657     | 672        | 673     | 670     |

| Conlege of E    | aucanon             | and Frotes       | sionai Stu   | uies          |   |          | Under           | graduate D      | egrees          |         |
|-----------------|---------------------|------------------|--------------|---------------|---|----------|-----------------|-----------------|-----------------|---------|
| REGENTS         |                     |                  |              | ADDED/        |   | SM-SP    | SM-SP           | SM-SP           | SM-SP           | SM-SP   |
| CODE            | DEPT.               | DEGREE           | MAJOR        | (DELETED)     | DESCRIPTION   | 2004-05  | 2005-06         | 2006-07         | 2007-08         | 2008-09 |
| 014             | OCTED               | B.S.Ed.          | 3180         | (2005)        | Business Education  | 4        | 0               | 2               | 0               | 0       |
| 014 - Business  |                     |                  |              | (2002)        | Duomeso Buttunon  | 4        | 0               | 2               | 0               | 0       |
| 083             | SPS                 | B.S.             | 240          |               | Special Education-Learning Disability   | 0        | 1               | 0               | 0               | 0       |
| 083             | SPS                 | B.S.             | 3340         |               | Speech/Language Pathology   | 19       | 21              | 10              | 23              | 23      |
| 083 - Speech/L  | anguage Pa          | athology Pro     | gram Total   |               |   | 19       | 22              | 10              | 23              | 23      |
| 092             | OCTED               | B.S.Ed.          | 248          |               | General Studies-Allied Health Ed-Med Institute  | 0        | 0               | 0               | 0               | 0       |
| 092             | OCTED               | B.S.Ed.          | 3160         | (2005)        | Allied Health Education   | 2        | 4               | 4               | 1               | 0       |
| 092 - Allied Ho | ealth Educa         | tion Program     | n Total      |               |   | 2        | 4               | 4               | 1               | 0       |
| 093             | CIED                | B.S.Ed.          | 3020         |               | Elementary Education  | 84       | 76              | 87              | 79              | 61      |
| 093 - Elementa  | ary Educati         | on Program       | Total        |               |   | 84       | 76              | 87              | 79              | 61      |
| 094             | CIED                | B.S.Ed.          | 3000         |               | Early Childhood Education   | 32       | 31              | 37              | 43              | 42      |
| 094 - Early Ch  | nildhood Ed         | ucation Prog     | gram Total   |               |   | 32       | 31              | 37              | 43              | 42      |
| 105             | OCTED               | B.S.             | 3220         |               | General Studies   | 208      | 221             | 278             | 278             | 329     |
| 105 - General   | Studies Pro         | gram Total       |              |               |   | 208      | 221             | 278             | 278             | 329     |
| 108             | KINES               | B.S.             | 3100         |               | Community Health  | 5        | 8               | 10              | 15              | 15      |
| 108 - Commun    | nity Health         | Program Tot      | al           |               |   | 5        | 8               | 10              | 15              | 15      |
| 112             | KINES               | B.S.Ed.          | 3140         |               | Physical Education/Health   | 19       | 25              | 9               | 16              | 15      |
| 112 - Physical  |                     | Health Progr     |              |               |   | 19       | 25              | 9               | 16              | 15      |
| 113             | HESCI               | B.S.             | 3080         |               | Nutrition, Dietetics & Food Management  | 7        | 11              | 8               | 9               | 14      |
| 113 - Nutrition | , ,                 |                  | 9            | Program Total |   | 7        | 11              | 8               | 9               | 14      |
| 114             | OCTED               | B.S.Ed.          | 3201         | (2004)        | Family and Consumer Science- Vocational   | 2        | 1               | 5               | 2               | 0       |
| 114             | OCTED               | B.S.Ed.          | 3200         | (2004)        | Family and Consumer Science- Occupational   | 0        | 0               | 0               | 1               | 0       |
| 114 - Family a  |                     |                  |              |               |   | 2        | 1               | 5               | 3               | 0       |
| 116             | OCTED               | B.S.Ed.          | 3240         | (2005)        | Industrial Education-Trade & Industrial Education   | 3        | 1               | 4               | 2               | 2       |
| 116             | OCTED               | B.S.Ed.          | 3241         | 2005          | Career & Tech Educ-Trade and Industrial Education   | na       | 0               | 0               | 1               | 3       |
| 116             | OCTED               | B.S.Ed.          | 3242         | 2005          | Career & Tech Educ-Business & Info Tech Ed/Marketing Ed   | na       | 1               | 2               | 0               | 5       |
| 116             | OCTED               | B.S.Ed.          | 3243         | 2005          | Career & Tech Educ-Allied Health Education  | na       | 0               | 0               | 0               | 0       |
| 116             | OCTED               | B.S.Ed.          | 3244         | 2005          | Career & Tech Educ-Family and Consumer Sciences   | na       | 0               | 0               | 3               | 6       |
| 116 - Career a  |                     | 0                |              | Total         |   | 3        | 2               | 6               | 6               | 16      |
| 133             | KINES               | B.S.             | 3120         | (2005)        | Kinesiology-Exercise/Fitness Management   | 11       | 26              | 34              | 38              | 40      |
| 133             | KINES               | B.S.             | 3121         | (2005)        | Kinesiology-Recreation Management   | 7        | 7               | 5               | 3               | 1       |
| 133             | KINES               | B.S.             | 3122         | 2005          | Kinesiology-Outdoor and Coummunity Recreation   | na       | 0               | 0               | 0               | 1       |
| 133 - Kinesiolo | 0                   |                  | 2200         |               | D 1 1   | 18       | 33              | 39              | 41              | 42      |
| 141             | PSYCH               | B.A.             | 3300         |               | Psychology  | 98       | 89              | 73<br><b>73</b> | 70              | 86      |
| 141 - Psycholo  | 0                   |                  | 2260         |               | L. J., L. C. C. L.  | 98       | 89              | -               | 70              | 86      |
| 148             | OCTED               | B.S.             | 3260         |               | Industrial Safety   | 23<br>23 | 37<br><b>37</b> | 47<br><b>47</b> | 41<br><b>41</b> | 38      |
| 148 - Industria | al Safety Pr<br>SPS | _                |              |               | Charles Education   | 0        | 0               | 0               | 0               | 38      |
| 174<br>174      | SPS<br>SPS          | B.S.Ed<br>B.S.Ed | 3320<br>3321 | 1999          | Special Education Special Education-Mild-Moderate Disabilities  | 17       | 18              | 10              | 13              | 0<br>14 |
| 174             | SPS                 | B.S.Ed           | 3321         | 1999          | Special Education-Mild-Moderate Disabilities  Special Education-Severe-Profound/Multiple Disabilities | 4        | 18              | 4               | 3               | 2       |
|                 |                     |                  |              | 1777          | Special Education-Severe-Frotound/Multiple Disabilities   | 21       | 27              | 14              | 16              | 16      |
| 174 - Special E | education P         | rogram rota      | П            |               |   | 21       | 21              | 14              | 10              | 10      |

| <b>-</b> -      |             |              |            |             |   |         | Underg  | graduate D | egrees  |         |
|-----------------|-------------|--------------|------------|-------------|---|---------|---------|------------|---------|---------|
| REGENTS         |             |              |            | ADDED/      |   | SM-SP   | SM-SP   | SM-SP      | SM-SP   | SM-SP   |
| CODE            | DEPT.       | DEGREE       | MAJOR      | (DELETED)   | DESCRIPTION                               | 2004-05 | 2005-06 | 2006-07    | 2007-08 | 2008-09 |
| 176             | OCTED       | B.S.Ed       | 3202       | (2005)      | Family and Consumer Science- Education    | 1       | 1       | 1          | 0       | 0       |
| 176 - Informat  | ion and Op  | eration Man  | agement Pr | ogram Total |   | 1       | 1       | 1          | 0       | 0       |
| 177             | OCTED       | B.S.         | 3280       |             | Training & Development                    | 8       | 8       | 4          | 3       | 2       |
| 177 - Training  | and Develo  | pment Progr  | am Total   |             |   | 8       | 8       | 4          | 3       | 2       |
| 180             | HESCI       | B.S.         | 3040       |             | Family Life Education- Child Development  | 31      | 16      | 40         | 26      | 25      |
| 180             | HESCI       | B.S.         | 3041       |             | Family Life Education- Gerontology        | 1       | 2       | 2          | 1       | 4       |
| 180             | HESCI       | B.S.         | 3042       | 2001        | Family Life Education-Marriage and Family | 7       | 12      | 13         | 10      | 10      |
| 180 - Family L  | ife Educati | on Program ' | Total      |             |   | 39      | 30      | 55         | 37      | 39      |
| 183             | HESCI       | B.S.         | 3060       |             | Fashion Marketing                         | 12      | 28      | 15         | 27      | 40      |
| 183 - Fashion I | Marketing 1 | Program Tot  | al         |             |   | 12      | 28      | 15         | 27      | 40      |
| 775             | OCTED       | B.S.         | 3230       | 2007        | Organizational Leadership                 | na      | na      | na         | 0       | 3       |
| 775-Organizati  | ional Lead  | ership       |            |             |   | 0       | 0       | 0          | 0       | 3       |
| TOTAL CEPS      | UG          |              |            |             |   | 605     | 654     | 704        | 708     | 781     |

| DECENTE           |            |               |            | ADDED!              |   | CIL E CIT         |                  | duate Deg        |                  | OF F C         |
|-------------------|------------|---------------|------------|---------------------|---|-------------------|------------------|------------------|------------------|----------------|
| REGENTS<br>CODE   | DEPT.      | DECDEE        | MAJOR      | ADDED/<br>(DELETED) | DESCRIPTION   | SM-SP<br>2004-005 | SM-SP<br>2005-06 | SM-SP<br>2006-07 | SM-SP<br>2007-08 | SM-S<br>2008-0 |
| 031               | APS        | M.Ed.         | 262        | (DELETED)           | Educational Administration-Secondary                    | 2004-005          | 2005-00          | 0                | 0                | 2006-          |
| 031               | APS        | M.Ed.         | 3600       |                     | Educational Administration  Educational Administration  | 43                | 38               | 35               | 36               |                |
| 31 - Educatio     |            |               |            |                     | Educational Administration                              | 43                | 38               | 35               | 36               |                |
| 058               | PSYCH      | M.S.          | 268        |                     | Counseling Psychology                                   | 0                 | 1                | 0                | 0                |                |
| 58 - Counseli     |            |               |            |                     | Counseling 1 sychology                                  | 0                 | 1                | 0                | 0                |                |
| 059               | CIED       | M.Ed.         | 3640       |                     | Elementary Education                                    | 0                 | 0                | 0                | 0                |                |
| 59 - Elementa     |            |               |            |                     | Elementary Education                                    | 0                 | 0                | 0                | 0                |                |
| 060               | APS        | M.Ed.         | 3610       |                     | Education Guidance & Counseling                         | 23                | 19               | 26               | 21               |                |
| 60 - Educatio     |            |               |            | n Total             | Education Guidance & Counseling                         | 23                | 19               | 26               | 21               |                |
| 063               | SPS        | M.Ed.         | 3740       | ii 10tai            | Reading   | 13                | 13               | 14               | 8                |                |
| 63 - Reading      |            |               | 3740       |                     | Reading   | 13                | 13               | 14               | 8                |                |
| 117               | APS        | M.Ed.         | 3620       | (2002)              | Instructional Media                                     | 3                 | 2                | 2                | 0                |                |
| 117               | APS        | M.Ed.         | 3621       | 2002)               | Instructional Media-Applied Technology                  | 6                 | 1                | 0                | 1                |                |
| 117               | APS        | M.Ed.         | 3622       | 2002                | 11 67   | 9                 | 7                | 23               | 16               |                |
|                   |            |               |            | 2002                | Instructional Media-Library Information                 | 18                |                  | 25               | 17               |                |
| 117 - Instruction |            |               |            |                     | P. C. : 111 14 O:                                       | -                 | 10               |                  |                  |                |
| 140               | OCTED      | M.Ed.         | 3690       | 1. 4 · 1            | Professional Health Occupations                         | 5<br>5            | 7<br><b>7</b>    | 4                | 5                |                |
| 40 - Professio    |            |               |            | otai                | H E ' C'E 'I O C C'EI «                                 | -                 | •                | -                | 5                |                |
| 150               | HESCI      | M.S.          | 771        |                     | Hum Environ Sci-Family & Consumer Sci Education         | 0                 | 0                | 0                | 0                |                |
| 150               | HESCI      | M.S.          | 772        |                     | Hum Environ Sci-Interior Design                         | 0                 | 0                | 0                | 0                |                |
| 150 - Human I     |            |               | -          |                     |   | 0                 | 0                | 0                | 0                |                |
| 156               | OCTED      | M.Ed.         | 3680       | (2005)              | Adult Education-Community Service                       | 29                | 18               | 7                | 1                |                |
| 156               | OCTED      | M.Ed.         | 3681       |                     | Adult Education-Gerontology                             | 8                 | 9                | 8                | 11               |                |
| 156               | OCTED      | M.Ed.         | 3682       | 2005                | Adult Education-Training                                | na                | 2                | 23               | 24               |                |
| 156 - Adult Ed    |            | 0             |            |                     |   | 37                | 29               | 38               | 36               |                |
| 157               | CIED       | M.Ed.         | 3630       |                     | Early Childhood Education                               | 4                 | 8                | 6                | 3                |                |
| l57 - Early Ch    |            |               |            |                     |   | 4                 | 8                | 6                | 3                |                |
| 165               | OCTED      | M.Ed.         | 3700       |                     | Education-General Education                             | 39                | 45               | 30               | 25               |                |
| 165               | TCHED      | M.Ed.         | 3701       |                     | Education-Secondary Education                           | 5                 | 3                | 2                | 0                |                |
| 165               | CIED       | M.Ed.         | 3702       | 2002                | Education-Bilingual Education/TESL                      | 29                | 48               | 21               | 13               |                |
| .65 - Educatio    |            | Total         |            |                     |   | 73                | 96               | 53               | 38               |                |
| 168               | SPS        | M.S.          | 3730       |                     | Speech/Language Pathology                               | 14                | 19               | 21               | 22               |                |
| 68 - Speech/L     | anguage Pa | athology Prog | gram Total |                     |   | 14                | 19               | 21               | 22               |                |
| 171               | PSYCH      | M.A.          | 3710       | 2002                | Psychology-Counseling                                   | 7                 | 11               | 14               | 11               |                |
| 171               | PSYCH      | M.A.          | 3711       |                     | Psychology-General (Exp)                                | 3                 | 3                | 4                | 4                |                |
| 171               | PSYCH      | M.A.          | 3712       |                     | Psychology-School Psychology                            | 7                 | 3                | 4                | 11               |                |
| 171               | PSYCH      | M.A.          | 3713       | 2005                | Psychology-General Psychology                           | n/a               | 5                | 6                | 12               |                |
| 71 - Psycholo     | gy Progran | ı Total       |            |                     |   | 17                | 22               | 28               | 38               |                |
| 175               | SPS        | M.Ed.         | 361        |                     | Special Education-Learning Disabilities                 | 0                 | 0                | 0                | 0                |                |
| 175               | SPS        | M.Ed.         | 367        |                     | Special Education-Multihandicapped                      | 0                 | 0                | 0                | 0                |                |
| 175               | SPS        | M.Ed.         | 3720       |                     | Special Education                                       | 0                 | 0                | 0                | 0                |                |
| 175               | SPS        | M.Ed.         | 3721       |                     | Special Education-Mild-Moderate Disabilities            | 7                 | 5                | 3                | 7                |                |
| 175               | SPS        | M.Ed.         | 3722       |                     | Special Education-Severe-Profound/Multiple Disabilities | 2                 | 0                | 1                | 1                |                |
|                   |            | rogram Tota   |            |                     | Transpersion bevere transpersion between                | 9                 | 5                | 4                | 8                |                |

| conege of 20     |            |              |           |           |  | Graduate Degrees |         |         |         |         |  |
|------------------|------------|--------------|-----------|-----------|--|------------------|---------|---------|---------|---------|--|
| REGENTS          |            |              |           | ADDED/    |  | SM-SP            | SM-SP   | SM-SP   | SM-SP   | SM-SP   |  |
| CODE             | DEPT.      | DEGREE       | MAJOR     | (DELETED) | DESCRIPTION                                      | 2004-005         | 2005-06 | 2006-07 | 2007-08 | 2008-09 |  |
| 181              | HESCI      | M.S.         | 3650      | (2006)    | Family & Child Studies                           | 9                | 13      | 10      | 4       | 4       |  |
| 181              | HESCI      | M.S.         | 3651      | 2006      | Family & Child Studies-Family Support Specialist | na               | 0       | 0       | 0       | 5       |  |
| 181              | HESCI      | M.S.         | 3652      | 2006      | Family & Child Studies-LMFT                      | na               | 0       | 0       | 0       | 1       |  |
| 181              | HESCI      | M.S.         | 3653      | 2006      | Family & Child Studies-Family Life Education     | na               | 0       | 1       | 8       | 7       |  |
| 181 - Family an  | d Child St | udies Progra | m Total   |           |  | 9                | 13      | 11      | 12      | 17      |  |
| 184              | HESCI      | M.S.         | 3660      |           | Nutrition & Food Management                      | 14               | 17      | 12      | 15      | 15      |  |
| 184 - Nutrition  | and Food   | Management   | Program T | Cotal     |  | 14               | 17      | 12      | 15      | 15      |  |
| 185              | KINES      | M.S.         | 3670      | 2001      | Wellness Management-Exercise Science             | 6                | 5       | 4       | 5       | 4       |  |
| 185              | KINES      | M.S.         | 3671      | 2001      | Wellness Management-Health Studies               | 1                | 3       | 5       | 2       | 4       |  |
| 185 - Wellness   | Manageme   | nt Program   | Total     |           |  | 7                | 8       | 9       | 7       | 8       |  |
| 189              | KINES      | M.S.         | 3750      | 2006      | Athletic Training-Athletic Training              | na               | 0       | 0       | 0       | 0       |  |
| 189 - Athletic T | raining Pr | ogram Total  |           |           |  | 0                | 0       | 0       | 0       | 0       |  |
| TOTAL CEPS       | GRAD       |              |           |           |  | 286              | 305     | 286     | 266     | 314     |  |
|                  |            |              |           |           |  |                  |         |         |         |         |  |
| CEPS TOTAL       |            |              |           |           |  | 891              | 959     | 990     | 974     | 1,095   |  |

| C                | Undergraduate Degrees |               |            |           |   |         |         |         |         |         |
|------------------|-----------------------|---------------|------------|-----------|---|---------|---------|---------|---------|---------|
| REGENTS          |                       |               |            | ADDED/    |   | SM-SP   | SM-SP   | SM-SP   | SM-SP   | SM-SP   |
| CODE             | DEPT.                 | DEGREE        | MAJOR      | (DELETED) | DESCRIPTION                                     | 2004-05 | 2005-06 | 2006-07 | 2007-08 | 2008-09 |
| 028              | SOCIO                 | B.A.          | 5280       |           | Criminal Justice-General Criminal Justice       | 44      | 60      | 46      | 64      | 49      |
| 028              | SOCIO                 | B.A.          | 5281       |           | Criminal Justice-Police                         | 11      | 8       | 20      | 14      | 16      |
| 028              | SOCIO                 | B.A.          | 5282       | 2002      | Criminal Justice-Corrections                    | 0       | 0       | 0       | 0       | 0       |
| 028              | SOCIO                 | B.A.          | 5283       | 2002      | Criminal Justice-Juvenile Justice               | 0       | 0       | 0       | 0       | 0       |
| 028              | SOCIO                 | B.A.          | 5299       |           | Criminal Justice                                | 36      | 20      | 0       | 0       | 0       |
| 028 - Criminal   | Justice Pro           | ogram Total   |            |           |   | 91      | 88      | 66      | 78      | 65      |
| 097              | ENG                   | B.A.          | 5040       |           | English   | 32      | 32      | 30      | 26      | 23      |
| 097              | ENG                   | B.A.          | 5041       | 1999      | English-Creative Studies                        | 5       | 8       | 9       | 11      | 11      |
| 097 - English Pr | rogram To             | tal           |            |           |   | 37      | 40      | 39      | 37      | 34      |
| 098              | ENG                   | B.A.Ed.       | 5060       |           | English Education                               | 10      | 20      | 14      | 8       | 14      |
| 098 - English E  | ducation P            | rogram Tota   | ıl         |           |   | 10      | 20      | 14      | 8       | 14      |
| 106              | HIST                  | B.A.          | 5100       |           | Geography                                       | 3       | 1       | 4       | 9       | 15      |
| 106 - Geograph   | y Progran             | n Total       |            |           |   | 3       | 1       | 4       | 9       | 15      |
| 109              | HIST                  | B.A.          | 5120       |           | History-General                                 | 21      | 17      | 19      | 17      | 19      |
| 109              | HIST                  | B.A.          | 5121       |           | History-Museum Studies                          | 4       | 5       | 4       | 2       | 4       |
| 109 - History Pr | rogram To             | tal           |            |           |   | 25      | 22      | 23      | 19      | 23      |
| 110              | HIST                  | B.A.Ed.       | 5140       |           | History Education                               | 11      | 6       | 13      | 10      | 8       |
| 110 - History E  | ducation P            | rogram Tota   | ıl         |           |   | 11      | 6       | 13      | 10      | 8       |
| 118              | MCOM                  | B.A.          | 5006       | 2006      | Mass Communication-Journalism                   | na      | 0       | 1       | 2       | 7       |
| 118              | MCOM                  | B.A.          | 5007       | 2006      | Mass Communication-Advertising                  | na      | 0       | 0       | 3       | 18      |
| 118              | MCOM                  | B.A.          | 5008       | 2006      | Mass Communication-Photographic Arts            | na      | 0       | 0       | 1       | 5       |
| 118              | MCOM                  | B.A.          | 5009       | 2006      | Mass Communication-Public Relations             | na      | 0       | 2       | 4       | 18      |
| 118              | <b>JOURN</b>          | B.A.          | 5200       | (2006)    | Journalism-General                              | 23      | 22      | 24      | 12      | 20      |
| 118              | <b>JOURN</b>          | B.A.          | 5201       | (2006)    | Journalism-Advertising                          | 20      | 22      | 31      | 30      | 15      |
| 118              | <b>JOURN</b>          | B.A.          | 5202       | (2006)    | Journalism-Photographic Arts                    | 12      | 16      | 19      | 10      | 6       |
| 118              | <b>JOURN</b>          | B.A.          | 5203       | (2006)    | Journalism-Public Relations                     | 43      | 34      | 48      | 43      | 29      |
| 118 - Mass Com   | ımunicatio            | ns Program    | Total      |           |   | 98      | 94      | 125     | 105     | 118     |
| 124              | MLANG                 | B.A.          | 5220       |           | Modern Language-French                          | 1       | 1       | 1       | 0       | 2       |
| 124              | MLANG                 | B.A.          | 5221       |           | Modern Language-German                          | 0       | 0       | 2       | 1       | 0       |
| 124              | MLANG                 | B.A.          | 5222       |           | Modern Language-Spanish                         | 11      | 5       | 5       | 6       | 7       |
| 124 - Modern L   | anguages              | Program Tot   | tal        |           |   | 12      | 6       | 8       | 7       | 9       |
| 125              | MLANG                 | B.A.Ed.       | 5240       |           | Modern Language Education-French                | 0       | 0       | 0       | 0       | 0       |
| 125              | MLANG                 | B.A.Ed.       | 5241       |           | Modern Language Education-German                | 0       | 0       | 0       | 0       | 0       |
| 125              | MLANG                 | B.A.Ed.       | 5242       |           | Modern Language Education-Spanish               | 7       | 0       | 4       | 2       | 1       |
| 125 - Modern L   | anguage E             | Education Pro | ogram Tota | l         |   | 7       | 0       | 4       | 2       | 1       |
| 130              | COMM                  | B.A.          | 5000       | (2006)    | Communication-Broadcasting                      | 29      | 28      | 25      | 29      | 23      |
| 130              | COMM                  | B.A.          | 5001       | (2006)    | Communication-Corporate Communication           | 27      | 21      | 22      | 15      | 14      |
| 130              | COMM                  | B.A.          | 5002       | (2006)    | Communication-Interpersonal Communications      | 23      | 28      | 31      | 17      | 16      |
| 130              | MCOM                  | B.A.          | 5003       | 2006      | Mass Communication-Broadcasting                 | na      | 0       | 0       | 1       | 14      |
| 130              | MCOM                  | B.A.          | 5004       | 2006      | Mass Communication-Organizational Communication | na      | 0       | 2       | 7       | 8       |
| 130              | MCOM                  | B.A.          | 5005       | 2006      | Mass Communication-Interpersonal Communication  | na      | 0       | 0       | 1       | 5       |
| 130 - Mass Com   |                       |               | Total      |           |   | 79      | 77      | 80      | 70      | 80      |
| 131              | COMM                  | B.A. Ed.      | 5020       | (2006)    | Communication Education                         | 6       | 2       | 1       | 2       | 0       |
| 131 - Theatre/C  | Communica             | tion Educati  | on Progran | 1 Total   |   | 6       | 2       | 1       | 2       | 0       |

| DECENTES ADDED    |           |              |               |               |  |         | <b>Undergraduate Degrees</b> |           |         |         |
|-------------------|-----------|--------------|---------------|---------------|--|---------|------------------------------|-----------|---------|---------|
| REGENTS           |           |              |               | ADDED/        |  | SM-SP   | SM-SP                        | SM-SP     | SM-SP   | SM-SP   |
| CODE              | DEPT.     | DEGREE       | MAJOR         | (DELETED)     | DESCRIPTION                                    | 2004-05 | 2005-06                      | 2006-07   | 2007-08 | 2008-09 |
| 132               | HUM       | B.A.         | 5180          |               | Philosophy                                     | 2       | 7                            | 6         | 11      | 6       |
| 132 - Philosoph   |           |              | 44.5          |               |  | 2       | 7                            | 6         | 11      | 6       |
| 137               | PLTSC     | B.A.         | 446           |               | Political Science-Public Administration        | 0       | 0                            | 0         | 0       | 0       |
| 137               | PLTSC     | B.A.         | 5260          |               | Political Science                              | 26      | 28                           | 39        | 41      | 28      |
| 137 - Political S |           |              | <b>5</b> 4.60 |               |  | 26      | 28                           | 39        | 41      | 28      |
| 144               | HIST      | B.A. Ed.     | 5160          |               | Social Studies Education                       | 5       | 6                            | 8         | 4       | 7       |
| 144 - Social Stu  |           |              |               |               |  | 5       | 6                            | 8         | 4       | 7       |
| 145               | SOCIO     | B.A.         | 5300          |               | Sociology                                      | 52      | 33                           | 30        | 26      | 27      |
| 145               | SOCIO     | B.A.         | 5301          |               | Sociology-Substance Abuse Studies              | 4       | 5                            | 9         | 7       | 7       |
| 145               | SOCIO     | B.A.         | 5302          | 2003          | Sociology-Human Services                       | 4       | 17                           | 25        | 20      | 17      |
| 145 - Sociology   |           |              |               |               |  | 60      | 55                           | 64        | 53      | 51      |
| 154               | HIST      | B.A.         | 5080          |               | Applied Liberal Arts                           | 3       | 3                            | 15        | 10      | 5       |
| 154 - Applied I   |           |              |               |               |  | 3       | 3                            | 15        | 10      | 5       |
| 188               | COMM      | B.A.T.       | 5030          | 2004          | Technology Application                         | 0       | 0                            | 2         | 0       | 5       |
| 188 - Technolo    |           | tion Studies | Program To    | otal          |  | 0       | 0                            | 2         | 0       | 5       |
| TOTAL CLA         | UG        |              |               |               |  | 475     | 455                          | 511       | 466     | 469     |
|                   |           |              |               |               |  |         | Gra                          | duate Deg | rees    |         |
| 099               | ENG       | M.A.         | 5600          | (2006)        | English-Composition Skills                     | 5       | 1                            | 0         | 0       | 0       |
| 099               | ENG       | M.A.         | 5601          | (2006)        | English-Contemporary Literature                | 0       | 4                            | 0         | 0       | 0       |
| 099               | ENG       | M.A.         | 5602          | , ,           | English-Creative Writing                       | 3       | 10                           | 9         | 9       | 3       |
| 099               | ENG       | M.A.         | 5603          |               | English-Teaching English as a Second Language  | 5       | 5                            | 2         | 3       | 0       |
| 099               | ENG       | M.A.         | 5604          |               | English-Traditional Studies                    | 5       | 11                           | 6         | 1       | 2       |
| 099               | ENG       | M.A.         | 5605          | 2006          | Engllish-20th & 21st Century Studies           | na      | 0                            | 0         | 1       | 3       |
| 099               | ENG       | M.A.         | 5606          | 2006          | English-Composition & Rhetoric                 | na      | n/a                          | 3         | 3       | 3       |
| 099 - English P   |           |              |               |               | 8 - 1 - 1 - 1 - 1 - 1 - 1 - 1 - 1 - 1 -        | 18      | 31                           | 20        | 17      | 11      |
| 111               | HIST      | M.A.         | 471           |               | History-Southwestern Studies                   | 0       | 0                            | 0         | 0       | 0       |
| 111               | HIST      | M.A.         | 5610          |               | History  | 3       | 3                            | 7         | 3       | 0       |
| 111               | HIST      | M.A.         | 5611          |               | History-Museum Studies                         | 3       | 0                            | 6         | 4       | 3       |
| 111               | HIST      | M.A.         | 5612          |               | History-Social Studies Teaching                | 0       | 0                            | 0         | 0       | 0       |
| 111 - History P   | rogram To | otal         |               |               | , e  | 6       | 3                            | 13        | 7       | 3       |
| 136               | PLTSC     | M.A.         | 5620          |               | Political Science                              | 3       | 0                            | 2         | 0       | 0       |
| 136               | PLTSC     | M.A.         | 5621          |               | Political Science-International Affairs        | 5       | 4                            | 0         | 3       | 1       |
| 136               | PLTSC     | M.A.         | 5622          | (2002)        | Political Science-Urban Affairs                | 1       | 0                            | 0         | 0       | 0       |
| 136               | PLTSC     | M.A.         | 5623          | (2002)        | Political Science-Public Affairs               | 0       | 0                            | 0         | 1       | 0       |
| 136               | PLTSC     | M.A.         | 5624          | 2006          | Political Science-Public Administration        | na      | 0                            | 0         | 3       | 1       |
| 136 - Political   |           |              |               |               |  | 9       | 4                            | 2         | 7       | 2       |
| 149               | SOCIO     | M.A.         | 5630          |               | Criminal Justice Management and Administration | 19      | 16                           | 5         | 7       | 7       |
| 149 - Criminal    |           |              |               | on Program To |  | 19      | 16                           | 5         | 7       | 7       |
| TOTAL CLA         |           |              |               |               |  | 52      | 54                           | 40        | 38      | 23      |
|                   |           |              |               |               |  | · -     | ٠.                           |           | 50      |         |
| CLA TOTAL         |           |              |               |               |  | 527     | 509                          | 551       | 504     | 492     |

# **College of Mathematics and Science**

| Conege of Mathematics and Science |             |              |              |                |   | Undergraduate Degrees |         |         |         |         |
|-----------------------------------|-------------|--------------|--------------|----------------|---|-----------------------|---------|---------|---------|---------|
| REGENTS                           |             |              |              | ADDED/         |   | SM-SP                 | SM-SP   | SM-SP   | SM-SP   | SM-SP   |
| CODE                              | DEPT.       | DEGREE       | MAJOR        | (DELETED)      | DESCRIPTION   | 2004-05               | 2005-06 | 2006-07 | 2007-08 | 2008-09 |
| 005                               | BIO         | B.S.         | 6000         | (=====)        | Biology   | 88                    | 85      | 90      | 90      | 106     |
| 005 - Biology I                   | Program To  |              |              |                | 8,  | 88                    | 85      | 90      | 90      | 106     |
| 025                               | CHEM        | B.S.         | 6060         |                | Chemistry   | 3                     | 1       | 2       | 1       | 0       |
| 025                               | CHEM        | B.S.         | 6061         |                | Chemistry-A.C.S. Certificate                                    | 1                     | 3       | 3       | 4       | 3       |
| 025                               | CHEM        | B.S.         | 6062         |                | Chemistry-Health Sciences                                       | 7                     | 3       | 11      | 8       | 6       |
| 025 - Chemistr                    |             |              |              |                |   | 11                    | 7       | 16      | 13      | 9       |
| 026                               | BIO         | B.S. Ed.     | 6040         |                | Science Education-Biology                                       | 3                     | 6       | 3       | 1       | 3       |
| 026                               | CHEM        | B.S. Ed.     | 6041         |                | Science Education-Chemistry                                     | 2                     | 0       | 1       | 1       | 0       |
| 026                               | BIO         | B.S. Ed.     | 6042         |                | Science Education-General Science                               | 0                     | 0       | 0       | 0       | 0       |
| 026                               | PHY         | B.S. Ed.     | 6043         |                | Science Education-Physical Science                              | 0                     | 0       | 0       | 1       | 0       |
| 026                               | PHY         | B.S. Ed.     | 6044         |                | Science Education-Physics                                       | 0                     | 0       | 0       | 0       | 0       |
| 026 - Science E                   |             |              |              |                | Solence Education 1 Hysics                                      | 5                     | 6       | 4       | 3       | 3       |
| 027                               | COMSC       | B.S.         | 620          |                | Computing Science-Economics                                     | 0                     | 0       | 0       | 0       | 0       |
| 027                               | COMSC       | B.S.         | 621          |                | Computing Science-Accounting                                    | 1                     | 1       | 0       | 0       | 0       |
| 027                               | COMSC       | B.S.         | 622          |                | Computing Science-Management                                    | 3                     | 0       | 0       | 0       | 0       |
| 027                               | COMSC       | B.S.         | 623          |                | Computing Science-Management Computing Science-General Business | 5                     | 1       | 0       | 1       | 0       |
| 027                               | COMSC       | B.S.         | 624          |                | Computing Science-General Business  Computing Science-Marketing | 0                     | 0       | 1       | 0       | 0       |
| 027                               |             |              |              |                |   |                       | 3       | 2       | 1       |         |
|                                   | COMSC       | B.S.         | 625          |                | Computing Science-Other Areas of Application                    | 16                    | 0       | _       |         | 1       |
| 027                               | COMSC       | B.S.         | 626          |                | Computing Science-Mathematics                                   | 3                     | Ü       | 0       | 0       | 0       |
| 027                               | COMSC       | B.S.         | 627          |                | Computing Science-Biology                                       | 0                     | 0       | 0       | 0       | 0       |
| 027                               | COMSC       | B.S.         | 6100         |                | Computer Science  | 8                     | 4       | 9       | 6       | 5       |
| 027                               | COMSC       | B.S.         | 6101         |                | Computer Science-Applied  | 32                    | 28      | 25      | 13      | 13      |
| 027                               | COMSC       | B.S.         | 6102         |                | Computer Science-Information Science                            | 6                     | 10      | 11      | 6       | 5       |
| 027 - Compute                     |             | 9            |              |                |   | 74                    | 47      | 48      | 27      | 24      |
| 101                               | CHEM        | B.S.         | 6080         |                | Forensic Science  | 17                    | 9       | 13      | 18      | 14      |
| 101 - Forensic                    |             | 8            |              |                |   | 17                    | 9       | 13      | 18      | 14      |
| 102                               | FUNRL       | CERT         | 6121         |                | Funeral Service Certificate                                     | 0                     | 1       | 1       | 1       | 1       |
| 102 - Funeral S                   |             |              |              |                |   | 0                     | 1       | 1       | 1       | 1       |
| 103                               | FUNRL       | B.S.         | 6120         |                | Funeral Service   | 29                    | 33      | 23      | 26      | 20      |
| 103 - Funeral S                   |             | gram Total   |              |                |   | 29                    | 33      | 23      | 26      | 20      |
| 121                               | MATH        | B.S. Ed.     | 6180         |                | Mathematics Education   | 7                     | 6       | 7       | 4       | 6       |
| 121 - Mathema                     | tics Educa  | tion Progran | n Total      |                |   | 7                     | 6       | 7       | 4       | 6       |
| 122                               | MATH        | B.S.         | 633          |                | Mathematics-Computing Science                                   | 0                     | 0       | 1       | 0       | 0       |
| 122                               | MATH        | B.S.         | 636          |                | Mathematics-Marketing   | 0                     | 0       | 0       | 0       | 0       |
| 122                               | MATH        | B.S.         | 6160         |                | Mathematics   | 3                     | 1       | 7       | 8       | 4       |
| 122                               | MATH        | B.S.         | 6161         |                | Mathematics-Applied Mathematics                                 | 5                     | 2       | 4       | 1       | 1       |
| 122                               | MATH        | B.S.         | 6162         |                | Mathematics-Statistics  | 4                     | 1       | 5       | 1       | 4       |
| 122 - Mathema                     | tics Progra | m Total      |              |                |   | 12                    | 4       | 17      | 10      | 9       |
| 123                               | BIO         | B.S.         | 6020         | (2003)         | Biology-Medical Technology                                      | 0                     | 3       | 0       | 0       | 0       |
| 123                               | BIO         | B.S.         | 6030         | 2003           | Clinical Lab Science/Med Tech                                   | 1                     | 0       | 1       | 3       | 0       |
| 123 - Clinical I                  | Laoratory S |              | ical Technol | logy Program T |   | 1                     | 3       | 1       | 3       | 0       |
| 129                               | NURSG       | B.S.         | 6200         |                | Nursing   | 76                    | 68      | 87      | 83      | 111     |
| 129 - Nursing l                   |             |              |              |                |   | 76                    | 68      | 87      | 83      | 111     |
|                                   |             |              |              |                |   |                       |         |         |         | _       |

# **College of Mathematics and Science**

|                 |             |              |         |           |  |         | Underg  | graduate D | egrees  |         |
|-----------------|-------------|--------------|---------|-----------|--|---------|---------|------------|---------|---------|
| REGENTS         |             |              |         | ADDED/    |  | SM-SP   | SM-SP   | SM-SP      | SM-SP   | SM-SP   |
| CODE            | DEPT.       | DEGREE       | MAJOR   | (DELETED) | DESCRIPTION                            | 2004-05 | 2005-06 | 2006-07    | 2007-08 | 2008-09 |
| 134             | PHY         | B.S.         | 6240    | (2005)    | Engineering Physics                    | 7       | 3       | 6          | 5       | 0       |
| 134             | PHY         | B.S.         | 6241    | (2005)    | Engineering Physics-Science            | 2       | 0       | 0          | 0       | 0       |
| 134             | PHY         | B.S.         | 6242    | (2005)    | Engineering Physics-Technology         | 5       | 0       | 0          | 0       | 0       |
| 134             | PHY         | B.S.         | 6243    | 2005      | Engineering Physics-Physics            | na      | 0       | 0          | 3       | 0       |
| 134             | PHY         | B.S.         | 6244    | 2005      | Engineering Physics-Mechanical Systems | na      | 0       | 0          | 1       | 6       |
| 134             | PHY         | B.S.         | 6245    | 2005      | Engineering Physics-Electrical Systems | na      | 0       | 1          | 1       | 5       |
| 134 - Engineeri | ing Physics | Program To   | tal     |           |  | 14      | 3       | 7          | 10      | 11      |
| 172             | MATH        | B.S.         | 6140    |           | Actuarial Science                      | 5       | 4       | 7          | 5       | 10      |
| 172 - Actuarial | Science Pr  | rogram Total |         |           |  | 5       | 4       | 7          | 5       | 10      |
| 186             | PHY         | B.S.         | 6220    | 2001      | Biomedical Engineering                 | 9       | 6       | 12         | 6       | 7       |
| 186 - Biomedic  | al Enginee  | ring Progran | 1 Total |           |  | 9       | 6       | 12         | 6       | 7       |
| TOTAL CMS       | UG          |              |         |           |  | 272     | 214     | 246        | 299     | 331     |

|               |                    |            |       |  |     | Gradu | iate Degree | es  |     |
|---------------|--------------------|------------|-------|--|-----|-------|-------------|-----|-----|
| 147           | PHY                | M.S.       | 6630  | Engineering Physics                            | 0   | 3     | 4           | 0   | 2   |
| 147 - Enginee | ering Physics      | Program T  | otal  |  | 0   | 3     | 4           | 0   | 2   |
| 169           | MATH               | M.S.       | 6620  | Applied Mathematical Sciences-Computer Science | 5   | 2     | 1           | 3   | 5   |
| 169           | MATH               | M.S.       | 6621  | Applied Mathematical Sciences-Mathematics      | 1   | 0     | 0           | 1   | 0   |
| 169           | MATH               | M.S.       | 6622  | Applied Mathematical Sciences-Statistics       | 0   | 1     | 1           | 1   | 3   |
| 169           | MATH               | M.S.       | 6623  | Applied Mathematical Sciences-Teaching         | 0   | 1     | 0           | 1   | 0   |
| 169 - Applied | Math Scienc        | e Program  | Total |  | 6   | 4     | 2           | 6   | 8   |
| 170           | BIO                | M.S.       | 6600  | Biology  | 1   | 2     | 1           | 2   | 2   |
| 170 - Biology | <b>Program Tot</b> | tal        |       |  | 1   | 2     | 1           | 2   | 2   |
| 179           | CHEM               | M.S.       | 6610  | Forensic Sci-Criminalistics                    | 13  | 5     | 7           | 10  | 7   |
| 179           | CHEM               | M.S.       | 6611  | Forensic Sci-Nursing                           | 1   | 0     | 0           | 0   | 0   |
| 179           | CHEM               | M.S.       | 6612  | Forensic Sci-Technical Investigations          | 13  | 13    | 20          | 7   | 9   |
| 179 - Forensi | c Science Pro      | gram Total |       |  | 27  | 18    | 27          | 17  | 16  |
| TOTAL CMS     | S GRAD             |            |       |  | 34  | 27    | 34          | 25  | 28  |
| CMS TOTAI     |                    |            |       |  | 306 | 241   | 280         | 324 | 359 |

|   | SM-SP<br>2004-05 | SM-SP<br>2005-06 | SM-SP<br>2006-07 | SM-SP<br>2007-08 | SM-SP<br>2008-09 |
|---|------------------|------------------|------------------|------------------|------------------|
| College of Arts, Media, and Design            | 2004-03          | 2003-00          | 2000-07          | 2007-00          | 2000-09          |
| Undergraduate                                 | 103              | 125              | 131              | 119              | 119              |
| Graduate                                      | 7                | 2                | 7                | 7                | 19               |
| Total   | 110              | 127              | 138              | 126              | 138              |
| College of Business Administration            |                  |                  |                  |                  |                  |
| Undergraduate                                 | 583              | 596              | 612              | 603              | 619              |
| Graduate                                      | 89               | 61               | 60               | 70               | 51               |
| Total   | 672              | 657              | 672              | 673              | 670              |
| College of Education and Professional Studies |                  |                  |                  |                  |                  |
| Undergraduate                                 | 605              | 654              | 704              | 708              | 781              |
| Graduate                                      | 286              | 305              | 286              | 266              | 314              |
| Total   | 891              | 959              | 990              | 974              | 1,095            |
| College of Liberal Arts                       |                  |                  |                  |                  |                  |
| Undergraduate                                 | 475              | 455              | 511              | 466              | 469              |
| Graduate                                      | 52               | 54               | 40               | 38               | 23               |
| Total   | 527              | 509              | 551              | 504              | 492              |
| College of Mathematics and Science            |                  |                  |                  |                  |                  |
| Undergraduate                                 | 272              | 214              | 246              | 299              | 331              |
| Graduate                                      | 34               | 27               | 34               | 25               | 28               |
| Total   | 306              | 241              | 280              | 324              | 359              |
| University Totals                             |                  |                  |                  |                  |                  |
| Undergraduate                                 | 2,038            | 2,044            | 2,204            | 2,195            | 2,319            |
| Graduate                                      | 468              | 449              | 427              | 406              | 435              |
| Total   | 2,506            | 2,493            | 2,631            | 2,601            | 2,754            |

| College of Arts, N    | Iedia, and  | Design |           |                       |            | Minors Granted |         |         |         |         |  |
|-----------------------|-------------|--------|-----------|-----------------------|------------|----------------|---------|---------|---------|---------|--|
| REGENTS               |             | _      | ADDED/    |                       | SM-        | -SP            | SM-SP   | SM-SP   | SM-SP   | SM-SP   |  |
| CODE                  | DEPT.       | MINOR  | (DELETED) | DESCRII               | PTION 2004 | 4-05           | 2005-06 | 2006-07 | 2007-08 | 2008-09 |  |
| 003                   | ART         | 1017   | 2002      | Art-Art Therapy       |            |                | 0       | 0       | 0       | 0       |  |
| 003                   | ART         | 1018   | 2002      | Art-Art History       |            |                | 1       | 10      | 12      | 13      |  |
| 003                   | ART         | 1019   |           | Art                   |            |                | 6       | 3       | 5       | 6       |  |
| 003 - Art Program To  | otal        |        |           |                       |            |                | 7       | 13      | 17      | 19      |  |
| 126                   | MUS         | 1078   | 2006      | Music-Jazz Studies    |            |                | na      | 1       | 1       | 1       |  |
| 126                   | MUS         | 1079   |           | Music                 |            |                | 7       | 6       | 10      | 2       |  |
| 126 - Music Program   | Total       |        |           |                       |            |                | 7       | 7       | 11      | 3       |  |
| 178                   | TDMA        | 1139   |           | Theatre Arts          |            |                | 3       | 3       | 7       | 1       |  |
| 178 - Theatre Arts Pr | rogram Tota | તી     |           |                       |            |                | 3       | 3       | 7       | 1       |  |
| 182                   | DESN        | 1059   |           | Design-Graphic Design |            |                | 4       | 8       | 6       | 11      |  |
| 182 - Design Program  | n Total     |        |           |                       |            |                | 4       | 8       | 6       | 11      |  |
| CAMD TOTAL            |             |        |           |                       |            | 0              | 21      | 31      | 41      | 34      |  |

| College of Busine     | ess Admini    | stration |           |                                     |         | Minors Granted |         |         |         |  |
|-----------------------|---------------|----------|-----------|-------------------------------------|---------|----------------|---------|---------|---------|--|
| REGENTS               |               |          | ADDED/    |                                     | SM-SP   | SM-SP          | SM-SP   | SM-SP   | SM-SP   |  |
| CODE                  | DEPT.         | MINOR    | (DELETED) | DESCRIPTION                         | 2004-05 | 2005-06        | 2006-07 | 2007-08 | 2008-09 |  |
| 001                   | ACCTG         | 2019     |           | Accounting                          |         | 11             | 5       | 8       | 5       |  |
| 001 - Accounting Pr   | ogram Total   |          |           |                                     |         | 11             | 5       | 8       | 5       |  |
| 007                   | GBSN          | 2099     |           | Business Administration             |         | 113            | 160     | 182     | 221     |  |
| 007 - Business Admi   | in. Program T | Total    |           |                                     |         | 113            | 160     | 182     | 221     |  |
| 016                   | FIN           | 2067     | 2008      | Finance-Real Estate                 |         | na             | na      | na      | 9       |  |
| 016                   | FIN           | 2068     | 2008      | Fianance-Business Law               |         | na             | na      | na      | 0       |  |
| 016                   | FIN           | 2069     | 2007      | Finance-Insurance                   |         | na             | na      | 0       | 3       |  |
| 016                   | FIN           | 2079     |           | Finance                             |         | 3              | 7       | 5       | 8       |  |
| 016 - Finance Progr   | am Total      |          |           |                                     |         | 0              | 0       | 0       | 20      |  |
| 021                   | MRKT          | 2158     | 2008      | Marketing-Professional Selling      |         | na             | na      | na      | 0       |  |
| 021                   | MRKT          | 2159     |           | Marketing                           |         | 22             | 29      | 36      | 41      |  |
| 021 - Marketing Pro   | gram Total    |          |           |                                     |         | 22             | 29      | 36      | 41      |  |
| 029                   | ECON          | 2039     |           | Economics                           |         | 0              | 4       | 7       | 6       |  |
| 029 - Economics Pro   | gram Total    |          |           |                                     |         | 0              | 4       | 7       | 6       |  |
| 176                   | ISOM          | 2119     | 2007      | ISOM-Management Information Systems |         | na             | na      | 0       | 1       |  |
| 777 - Miltary Science | e Program To  | otal     |           |                                     |         | 0              | 0       | 0       | 1       |  |
| 777                   | MLSC          | 2179     |           | Military Science                    |         | 6              | 11      | 13      | 8       |  |
| 777 - Miltary Science | e Program T   | otal     |           |                                     |         | 6              | 11      | 13      | 8       |  |
| CBA TOTAL             |               |          | •         |                                     | 0       | 152            | 209     | 246     | 302     |  |

# ANNUALIZED MINORS GRANTED

# UNIVERSITY OF CENTRAL OKLAHOMA

### **College of Education and Professional Studies Minors Granted** REGENTS ADDED/ SM-SP SM-SP SM-SP SM-SP SM-SP CODE DEPT. MINOR (DELETED) DESCRIPTION 2004-05 2005-06 2006-07 2007-08 2008-09 108 KHS 3119 Community Health ---5 6 108 - Community Health Program Total 113 HES 3098 Nutrition 4 3 4 4 113 HES 3099 Human Environmental Science 10 14 11 113 - Nutrition Program Total 13 18 15 10 Psychology 141 PSY 3319 17 24 29 31 141 - Psychology Program Total 17 24 29 31 Fashion Marketing 183 HES 3079 1 3 2 0 183 - Fashion Marketing Program Total 2 CEPS TOTAL 53 52 33

| College of Liberal Arts |               |            |           |                              | Minors Granted |         |         |         |         |
|-------------------------|---------------|------------|-----------|------------------------------|----------------|---------|---------|---------|---------|
| REGENTS                 |               |            | ADDED/    |                              | SM-SP          | SM-SP   | SM-SP   | SM-SP   | SM-SP   |
| CODE                    | DEPT.         | MINOR      | (DELETED) | DESCRIPTION                  | 2004-05        | 2005-06 | 2006-07 | 2007-08 | 2008-09 |
| 028                     | SOC           | 5299       |           | Criminal Justice             |                | 16      | 19      | 19      | 27      |
| 028 - Criminal Justi    | ce Program T  | Γotal      |           |                              |                | 16      | 19      | 19      | 27      |
| 097                     | ENG           | 5058       |           | English-Creative Studies     |                | 3       | 3       | 6       | 7       |
| 097                     | ENG           | 5059       |           | English                      |                | 7       | 8       | 11      | 15      |
| 097                     | ENG           | 5570       |           | Film Studies                 |                | 1       | 4       | 2       | 2       |
| 097                     | ENG           | 5572       |           | Women's Studies              |                | 2       | 0       | 3       | 1       |
| 097 - Interdisciplina   | ry Studies Pr | ogram Tota | 1         |                              |                | 13      | 15      | 22      | 25      |
| 106                     | HIST          | 5119       |           | Geography                    |                | 0       | 2       | 2       | 3       |
| 106 - Geography Pro     | ogram Total   |            |           |                              |                | 0       | 2       | 2       | 3       |
| 109                     | HIST          | 5139       |           | History                      |                | 12      | 10      | 13      | 11      |
| 109 - History Progra    | ım Total      |            |           |                              |                | 12      | 10      | 13      | 11      |
| 118                     | MCOM          | 5216       | (2006)    | Journalism-Public Relations  |                | 9       | 8       | 4       | 2       |
| 118                     | MCOM          | 5217       | (2006)    | Journalism-Photographic Arts |                | 0       | 0       | 5       | 3       |
| 118                     | MCOM          | 5218       | (2006)    | Journalism-Advertising       |                | 7       | 9       | 3       | 4       |
| 118                     | MCOM          | 5219       | (2006)    | Journalism-General           |                | 1       | 3       | 2       | 0       |
| 118 - Journalism Pro    | ogram Total   |            |           |                              |                | 17      | 20      | 14      | 9       |
| 124                     | MLNG          | 5237       |           | Modern Language-Spanish      |                | 19      | 13      | 17      | 13      |
| 124                     | MLNG          | 5238       |           | Modern Language-German       |                | 3       | 5       | 1       | 2       |
| 124                     | MLNG          | 5239       |           | Modern Language-French       |                | 2       | 5       | 2       | 3       |
| 124                     | HIST          | 5567       | 2008      | Russian Studeis              |                | na      | na      | na      | 0       |
| 124                     | MLNG          | 5568       |           | Asian Studies                |                | 3       | 0       | 0       | 0       |
| 124                     | MLNG          | 5569       |           | Ethnic Studies               |                | 0       | 0       | 0       | 1       |
| 124 - Modern Langu      | iage Progran  | 1 Total    |           |                              |                | 27      | 23      | 20      | 19      |
| 130                     | MCOM          | 5019       | (2006)    | Communication                |                | 13      | 20      | 11      | 12      |
| 130 - Communicatio      | n Program T   | otal       |           |                              |                | 13      | 20      | 11      | 12      |

# ANNUALIZED MINORS GRANTED

# UNIVERSITY OF CENTRAL OKLAHOMA

| College of Liber      | al Arts        |           |           |   | <b>Minors Granted</b> |         |         |         |         |  |
|-----------------------|----------------|-----------|-----------|---|-----------------------|---------|---------|---------|---------|--|
| REGENTS               |                |           | ADDED/    |   | SM-SP                 | SM-SP   | SM-SP   | SM-SP   | SM-SP   |  |
| CODE                  | DEPT.          | MINOR     | (DELETED) | DESCRIPTION                                     | 2004-05               | 2005-06 | 2006-07 | 2007-08 | 2008-09 |  |
| 130                   | MCOM           | 5209      | 2007      | Mass Communication-Organizational Communication |                       | na      | na      | 0       | 0       |  |
| 130                   | MCOM           | 5210      | 2006      | Mass Communication-Communication                |                       | na      | 0       | 3       | 3       |  |
| 130                   | MCOM           | 5211      | 2006      | Mass Communication-Journalism                   |                       | na      | 0       | 0       | 0       |  |
| 130                   | MCOM           | 5212      | 2006      | Mass Communication-Advertising                  |                       | na      | 0       | 0       | 0       |  |
| 130                   | MCOM           | 5213      | 2006      | Mass Comm-Photographic Arts                     |                       | na      | 0       | 0       | 1       |  |
| 130                   | MCOM           | 5214      | 2006      | Mass Comm-Public Relations                      |                       | na      | 0       | 1       | 0       |  |
| 130                   | MCOM           | 5215      | 2006      | Mass Communication-Public Discourse             |                       | na      | 0       | 0       | 0       |  |
| 130 - Mass Commun     | nication Progr | ram Total |           |   |                       | na      | 0       | 3       | 4       |  |
| 132                   | HUM            | 5196      | 2008      | Philosophy-Classical Studies in Greek           |                       | na      | na      | na      | 0       |  |
| 132                   | HUM            | 5197      | 2008      | Philosophy-Classical Studies in Latin           |                       | na      | na      | na      | 0       |  |
| 132                   | HUM            | 5198      |           | Philosophy                                      |                       | 2       | 6       | 2       | 1       |  |
| 132                   | HUM            | 5199      |           | Humanities                                      |                       | 5       | 5       | 8       | 5       |  |
| 132                   | HUM            | 5571      |           | Religious Studies                               |                       | 1       | 1       | 0       | 0       |  |
| 132 - Philosphy Pro   | gram Total     |           |           |   |                       | 8       | 12      | 10      | 6       |  |
| 137                   | POL            | 5275      |           | Political Science-Public Administration         |                       | 2       | 2       | 2       | 6       |  |
| 137                   | POL            | 5276      |           | Political Science-Pre-Law                       |                       | 3       | 3       | 2       | 3       |  |
| 137                   | POL            | 5277      |           | Political Science-International Realtions       |                       | 0       | 1       | 0       | 2       |  |
| 137                   | POL            | 5278      |           | Political Science-Global Studies                |                       | 0       | 0       | 2       | 1       |  |
| 137                   | POL            | 5279      |           | Political Science-General                       |                       | 1       | 3       | 4       | 5       |  |
| 137 - Political Scien | ce Program T   | otal      |           |   |                       | 6       | 9       | 10      | 17      |  |
| 145                   | SOC            | 5318      |           | Sociology-Substance Absuse Studies              |                       | 10      | 8       | 6       | 4       |  |
| 145                   | SOC            | 5319      |           | Sociology                                       |                       | 41      | 54      | 60      | 65      |  |
| 145 - Sociology Prog  | gram Total     |           |           |   |                       | 51      | 62      | 66      | 69      |  |
| CLA TOTAL             | •              | •         | •         |   | 0                     | 163     | 192     | 190     | 202     |  |

| College of Mathematics and Science  Minors Granted |              |         |           |                     |         |         |         |         |         |
|--|--------------|---------|-----------|---------------------|---------|---------|---------|---------|---------|
| REGENTS  |              |         | ADDED/    |                     | SM-SP   | SM-SP   | SM-SP   | SM-SP   | SM-SP   |
| CODE   | DEPT.        | MINOR   | (DELETED) | DESCRIPTION         | 2004-05 | 2005-06 | 2006-07 | 2007-08 | 2008-09 |
| 005  | BIO          | 6019    |           | Biology             |         | 14      | 17      | 26      | 17      |
| 005 - Biology Program                              | m Total      |         |           |                     |         | 14      | 17      | 26      | 17      |
| 025  | CHEM         | 6079    |           | Chemistry           |         | 22      | 26      | 29      | 27      |
| 025 - Chemistry Prog                               | gram Total   |         |           |                     |         | 22      | 26      | 29      | 27      |
| 027  | CMSC         | 6119    |           | Computer Science    |         | 1       | 2       | 0       | 2       |
| 027 - Computer Scien                               | nce Program  | Total   |           |                     |         | 1       | 2       | 0       | 2       |
| 122  | MATH         | 6178    |           | Statistics          |         | 0       | 0       | 0       | 0       |
| 122  | MATH         | 6179    |           | Mathematics         |         | 5       | 12      | 9       | 15      |
| 122 - Mathematics Pr                               | rogram Tota  | 1       |           |                     |         | 5       | 12      | 9       | 15      |
| 134  | PHY          | 6259    |           | Engineering Physics |         | 0       | 2       | 2       | 5       |
| 134 - Engineering Ph                               | ysics Progra | m Total |           |                     |         | 0       | 2       | 2       | 5       |
| CMS TOTAL  | _            |         | <u> </u>  |                     | 0       | 37      | 59      | 66      | 66      |

# ANNUALIZED MINORS GRANTED UNIVERSITY OF CENTRAL OKLAHOMA

0

406

538

596

658

| Other Minors         |                    |          |                |            |             |                  | Mi               | nors Gran        | ted              |                  |
|----------------------|--------------------|----------|----------------|------------|-------------|------------------|------------------|------------------|------------------|------------------|
| REGENTS              |                    |          | ADDED/         |            |             | SM-SP            | SM-SP            | SM-SP            | SM-SP            | SM-SP            |
| CODE                 |                    | NOR      | (DELETED       |            | DESCRIPTION | 2004-05          | 2005-06          | 2006-07          | 2007-08          | 2008-09          |
| 777 - Leadership Pro |                    | )19      | 2006           | Leadership |             |                  | na<br><b>na</b>  | 0                | 4                | 2<br>2           |
| OTHER TOTAL          | ogram Total        |          |                |            |             | 0                | na               | 0                | 4                | 2                |
|                      |                    |          |                |            |             | SM-SP<br>2003-04 | SM-SP<br>2004-05 | SM-SP<br>2005-06 | SM-SP<br>2006-07 | SM-SP<br>2007-08 |
|                      | College of Arts, I | Media,   | and Design     |            |             | 0                | 21               | 31               | 41               | 34               |
|                      | College of Busine  | ess Adı  | ninistration   |            |             | 0                | 152              | 209              | 246              | 302              |
|                      | College of Educa   | ition ar | nd Professiona | l Studies  |             | 0                | 33               | 47               | 53               | 52               |
|                      | College of Libera  | al Arts  |                |            |             | 0                | 163              | 192              | 190              | 202              |
|                      | College of Mathe   | ematics  | and Science    |            |             | 0                | 37               | 59               | 66               | 66               |
|                      | Other Minors       |          |                |            |             | 0                | na               | 0                | 4                | 2                |

**University Totals** 

# College of Arts, Media, and Design

| 8               | , ,          |            | •              |  |               | Undergraduate Majors |      |      |       |           |
|-----------------|--------------|------------|----------------|--|---------------|----------------------|------|------|-------|-----------|
| REGENTS         | DEPT         | MAJOR      | ADDED/         | DESCRIPTION  | DEGREE        | Fall                 | Fall | Fall | Fall  | Fall      |
| CODE            |              | CODE       | (DELETED)      | DESCRIPTION  |               | 2005                 | 2006 | 2007 | 2008  | 2009      |
| 003             | ART          | 1000       | (2001)         | Art-Formation Arts   | B.F.A.        | 9                    | 3    | 2    | 0     | 0         |
| 003             | ART          | 1001       | (2001)         | Art-Graphic Arts   | B.F.A.        | 7                    | 4    | 0    | 0     | 0         |
| 003             | ART          | 1002       | (2005)         | Art-Photographic Arts  | B.F.A.        | 19                   | 11   | 2    | 0     | 0         |
| 003             | ART          | 1003       | (2005)         | Art-2-Dimensional Studio   | B.F.A.        | 43                   | 23   | 8    | 0     | 1         |
| 003             | ART          | 1004       | (2005)         | Art-3-Dimensional Studio   | B.F.A.        | 7                    | 6    | 4    | 1     | 1         |
| 003             | ART          | 1005       | 2001           | Art History  | B.F.A.        | 8                    | 10   | 23   | 27    | 23        |
| 003             | ART          | 1006       | 2005           | Art-Studio Art   | B.F.A.        | 27                   | 47   | 87   | 91    | 107       |
| 003 - Art Progr | am Total     |            |                |  |               | 120                  | 104  | 126  | 119   | 132       |
| 004             | ART          | 1020       |                | Art Education  | B.F.A.Ed.     | 52                   | 54   | 56   | 59    | 52        |
| 004 - Art Educa | ition Progra | m Total    |                |  |               | 52                   | 54   | 56   | 59    | 52        |
| 126             | MUSIC        | 1060       |                | Music-Music Theatre  | B.M.          | 39                   | 40   | 43   | 38    | 25        |
| 126             | MUSIC        | 1061       |                | Music-Piano  | B.M.          | 7                    | 8    | 3    | 4     | 6         |
| 126             | MUSIC        | 1062       |                | Music-Vocal  | B.M.          | 14                   | 15   | 14   | 16    | 14        |
| 126             | MUSIC        | 1063       |                | Music-Percussion   | B.M.          | 6                    | 7    | 5    | 4     | 1         |
| 126             | MUSIC        | 1064       |                | Music-Wind   | B.M.          | 24                   | 15   | 10   | 10    | 9         |
| 126             | MUSIC        | 1065       |                | Music-String   | B.M.          | 23                   | 20   | 21   | 28    | 27        |
| 126             | MUSIC        | 1066       | 2006           | Music-Piano Performance and Pedagogy   | B.M.          | n/a                  | 2    | 8    | 10    | 4         |
| 126 - Music Pro |              |            | 2000           | Truste Trusto Terrormance and Tedagogy   | <b>D.IVI.</b> | 113                  | 107  | 104  | 110   | 86        |
| 127             | MUSIC        | 1080       |                | Music Education-Instrumental   | B.M.Ed.       | 65                   | 71   | 90   | 84    | 84        |
| 127             | MUSIC        | 1081       |                | Music Education-Vocal  | B.M.Ed.       | 23                   | 19   | 41   | 40    | 44        |
| 127 - Music Edu |              |            |                | Widsic Education-Vocal   | D.M.Ed.       | 88                   | 90   | 131  | 124   | 128       |
| 131             | TDMA         | 1124       | 2006           | Theatre Arts-Theatre/Communication Education   | B.F.A.Ed.     | na                   | 8    | 23   | 44    | 56        |
| 131 - Theatre/C |              |            |                |  | D.F.A.EU.     |                      | 8    | 23   | 44    | <b>56</b> |
| 173             | TDMA         | 1100       |                | Dance Education  | B.F.A.        | na<br>5              | 0    | 0    | 0     | 0         |
|                 |              |            | (2001)         |  |               |                      |      |      |       |           |
| 173             | TDMA         | 1101       | 2001           | Dance  | B.F.A.        | 32                   | 41   | 47   | 47    | 30        |
| 173 - Dance Pro | 0            |            | (2005)         |  | P. F. 4       | 32                   | 41   | 47   | 47    | 30        |
| 178             | TDMA         | 1120       | (2005)         | Theatre Arts   | B.F.A.        | 68                   | 45   | 20   | 3     | 0         |
| 178             | TDMA         | 1121       | (2006)         | Theatre Arts-Theatre Education Studies   | B.F.A.        | 11                   | 3    | 1    | 2     | 1         |
| 178             | TDMA         | 1122       | 2005           | Theatre Arts-Performance   | B.F.A.        | 16                   | 30   | 43   | 56    | 52        |
| 178             | TDMA         | 1123       | 2005           | Theatre Arts-Design & Technology   | B.F.A.        | 4                    | 10   | 16   | 16    | 17        |
| 178 - Theatre A |              |            |                |  |               | 99                   | 88   | 80   | 77    | 70        |
| 182             | DESN         | 1040       |                | Design-Graphic Design  | B.F.A.        | 222                  | 234  | 237  | 257   | 219       |
| 182             | DESN         | 1041       |                | Design-Interior Design   | B.F.A.        | 176                  | 150  | 142  | 155   | 134       |
| 182 - Design Pr | ogram Total  | l          |                |  |               | 398                  | 384  | 379  | 412   | 353       |
| 191             | TDMA         | 1102       | 2008           | Dance Education  | B.A.Ed.       | na                   | na   | na   | 10    | 13        |
| 191 - Dance Edu | ucation Prog | gram Total |                |  |               | na                   | na   | na   | 10    | 13        |
| 194             | ACM          | 1400       | 2009           | Contemporary Music Performance   | A.A.S.        | na                   | na   | na   | na    | 85        |
| 194 - Contempo  | rary Music   | Performanc | e Program Tota | al   |               | na                   | na   | na   | na    | 85        |
| 195             | ACM          | 1420       | 2009           | Contemporary Music Production  | A.A.S.        | na                   | na   | na   | na    | 71        |
| 195 - Contempo  |              | Production | Program Total  |  |               | na                   | na   | na   | na    | 71        |
| 777             | Z            | 1599       |                | Non-Degree Arts, Media, & Design Undergraduate   |               | 3                    | 1    | 4    | 3     | 8         |
| 777 - CAMD No   |              |            | ram Total      |  |               | 3                    | 1    | 4    | 3     | 8         |
| 888             | Z            | 1598       |                | Arts, Media, & Design Undecided UG   |               | 14                   | 8    | 22   | 14    | 36        |
| 888 - CAMD U1   |              |            | ıl             | The state of the s |               | 14                   | 8    | 22   | 14    | 36        |
| TOTAL CAME      |              |            |                |  |               | 919                  | 885  | 972  | 1,019 | 1,120     |
| I O I AL CAMIL  |              |            |                |  |               | /1/                  | 003  | 712  | 1,019 | 1,120     |

# College of Arts, Media, and Design

| conege of the   | ts, media   | , una Desig   | , <del></del>       |   |        |           | Grad      | uate Maj  | ors          |              |
|-----------------|-------------|---------------|---------------------|---|--------|-----------|-----------|-----------|--------------|--------------|
| REGENTS<br>CODE | DEPT        | MAJOR<br>CODE | ADDED/<br>(DELETED) | DESCRIPTION                               | DEGREE | Fall 2005 | Fall 2006 | Fall 2007 | Fall<br>2008 | Fall<br>2009 |
| 128             | MUSIC       | 1610          |                     | Music                                     | M.M.   | 16        | 13        | 10        | 21           | 18           |
| 128 - Music Pro | ogram Total |               |                     |   |        | 16        | 13        | 10        | 21           | 18           |
| 150             | DESN        | 1600          |                     | Design                                    | M.F.A. | 11        | 8         | 8         | 9            | 13           |
| 150 - Design Pr | ogram Tota  | 1             |                     |   |        | 11        | 8         | 8         | 9            | 13           |
| 190             | MUSIC       | 1620          | 2007                | Jazz Studies-Performance                  | M.M.   | na        | na        | 3         | 6            | 6            |
| 190             | MUSIC       | 1621          | 2007                | Jazz Studies-Commercial Music Production  | M.M.   | na        | na        | 5         | 5            | 8            |
| 190 - Jazz Stud | ies Program | Total         |                     |   |        | na        | na        | 8         | 11           | 14           |
| 777             | Z           | 1999          |                     | Non-Degree Arts, Media, & Design Graduate |        | 0         | 0         | 1         | 2            | 1            |
| 777             | Z           | 199P          | 2003                | Arts, Media & Design GR Prerequisites     |        | 1         | 0         | 0         | 0            | 0            |
| 777 - CAMD N    | on-Degree S | eeking Progr  | am Total            |   |        | 1         | 0         | 1         | 2            | 1            |
| TOTAL CAMI      | O GRAD      |               |                     |   |        | 28        | 21        | 27        | 43           | 46           |
|                 |             |               |                     |   |        |           |           |           |              |              |
| CAMD TOTAL      |             |               |                     |   |        | 947       | 906       | 999       | 1,062        | 1,166        |

# **College of Business Administration**

|                 |              |               |                     |   |        |              | _            | raduate l | -            |              |
|-----------------|--------------|---------------|---------------------|---|--------|--------------|--------------|-----------|--------------|--------------|
| REGENTS<br>CODE | DEPT         | MAJOR<br>CODE | ADDED/<br>(DELETED) | DESCRIPTION   | DEGREE | Fall<br>2005 | Fall<br>2006 | Fall 2007 | Fall<br>2008 | Fall<br>2009 |
| 001             | ACCTG        | 2000          | (DELETED)           | Accounting  | B.S.   | 481          | 463          | 514       | 587          | 59           |
| 001 - Accounti  |              |               |                     |   |        | 481          | 463          | 514       | 587          | 59           |
| 007             | MRKTG        | 2080*         | (2008)              | Business Admin-Business Communication                   | B.B.A. | 29           | 38           | 54        | 44           | 1            |
| 007             | GBUSN        | 2081          |                     | Business Admin-General Business                         | B.B.A. | 586          | 584          | 699       | 756          | 69           |
| 007             | ECON         | 2082*         | 1999                | Business Admin-International Trade                      | B.B.A. | 118          | 134          | 136       | 138          | 7            |
| 007             | FIN          | 2083*         | 1999                | Business Admin-Legal Studies                            | B.B.A. | 33           | 38           | 54        | 41           | 4            |
| 007             | ECON         | 2084          | 2008                | Business Admin-International Business                   | B.B.A. | na           | na           | na        | 9            | 6            |
| 007 - Business  | Administrati | ion Program   | Total               |   |        | 766          | 794          | 943       | 988          | 89           |
| 013             | ECON         | 2040          |                     | Economics   | B.B.A. | 20           | 19           | 30        | 20           | 3            |
| 013             | ECON         | 2041          | 2003                | Economics-Public Administration                         | B.B.A. | 2            | 2            | 5         | 5            |              |
| 013 - Economi   | cs Program T | Γotal         |                     |   |        | 22           | 21           | 35        | 25           | 3            |
| 016             | FIN          | 2060          |                     | Finance   | B.B.A. | 301          | 280          | 314       | 327          | 29           |
| 016             | FIN          | 2061          |                     | Finance-Insurance                                       | B.B.A. | 15           | 23           | 27        | 22           | 1            |
| 016 - Finance l | Program Tot  | al            |                     |   |        | 316          | 303          | 341       | 349          | 30           |
| 020             | MNGMT        | 2120          |                     | Management  | B.B.A. | 210          | 191          | 191       | 204          | 19           |
| 020             | MNGMT        | 2121          | (2008)              | Management-Hotel & Food Service Admin                   | B.B.A. | 43           | 44           | 39        | 25           | 1            |
| 020             | MNGMT        | 2122          |                     | Management-Human Resource Management                    | B.B.A. | 76           | 80           | 90        | 108          | 10           |
| 020             | MNGMT        | 2123          | 2001                | Mangement-Golf Management                               | B.B.A. | 19           | 19           | 14        | 40           | 4            |
| 020             | ECON         | 2124          | (2003)              | Management-Public Administration                        | B.B.A. | 0            | 0            | 0         | 0            |              |
| 020             | MNGMT        | 2125          | 2005                | Management-Small Business Administration                | B.B.A. | 11           | 16           | 31        | 26           | 1            |
| 020             | MNGMT        | 2126          | 2009                | Mangement-PGA Golf Management                           | B.B.A. | na           | na           | na        | na           | 1            |
| 020 - Managen   | nent Progran | n Total       |                     |   |        | 359          | 350          | 365       | 403          | 39           |
| 021             | MRKTG        | 2140          |                     | Marketing   | B.B.A. | 208          | 261          | 268       | 261          | 23           |
| 021             | MRKTG        | 2141          |                     | Marketing-Integrated Marketing Communication            | B.B.A. | 37           | 10           | 2         | 1            |              |
| 021             | MRKTG        | 2142          |                     | Marketing-Purchasing & Materials Management             | B.B.A. | 12           | 16           | 9         | 8            | 1            |
| 021 - Marketin  | 0 0          |               |                     |   |        | 257          | 287          | 279       | 270          | 25           |
| 029             | ECON         | 2020          |                     | Economics   | B.A.   | 9            | 10           | 16        | 17           | 1            |
| 029             | ECON         | 2021          | 1999                | Economics-Applied Economics                             | B.A.   | 6            | 4            | 3         | 2            |              |
| 029 - Economic  | cs Program T | Fotal         |                     |   |        | 15           | 14           | 19        | 19           | 1            |
| 176             | ISOM         | 2100          |                     | Info & Operations Mngt-Management Information Systems   | B.B.A. | 181          | 169          | 138       | 137          | 15           |
| 176             | ISOM         | 2101          |                     | Info & Operations Mngt-Operations Management & Analysis | B.B.A. | 64           | 95           | 100       | 88           | 7            |
|                 | _            |               | gement Program      |   |        | 245          | 264          | 238       | 225          | 22           |
| 187             | GBUSN        | 2180          | (2006)              | Emerging Technologies Certificate                       | CERT   | 1            | 0            | 0         | 0            |              |
| 187 - Emerging  |              | -             | Total               |   |        | 1            | 0            | 0         | 0            |              |
| 777             | Z            | 2599          |                     | Non-Degree Business Undergraduate                       |        | 1            | 0            | 0         | 0            |              |
| 777 - COBA N    | -            |               | am Total            |   |        | 1            | 0            | 0         | 0            |              |
| 888             | Z            | 2598          |                     | Business Undecided UG                                   |        | 59           | 36           | 47        | 56           | 6            |
| 888 - COBA U    |              | ogram Tota    | l                   |   |        | 59           | 36           | 47        | 56           | 2,76         |
| TOTAL CBA       | UG           |               |                     |   |        | 2,522        | 2,532        | 2,781     | 2,922        | 2            |

<sup>\*</sup>These were changed from GBUSN in 2007 due to restructuring.

# **College of Business Administration**

|                  |              |              |           |  |        |       | (     | Graduate | e Majors |       |
|------------------|--------------|--------------|-----------|--|--------|-------|-------|----------|----------|-------|
| REGENTS          | DEPT         | MAJOR        | ADDED/    | DESCRIPTION                            | DEGREE | Fall  | Fall  | Fall     | Fall     | Fall  |
| CODE             | DELL         | CODE         | (DELETED) | DESCRIPTION                            | DEGREE | 2005  | 2006  | 2007     | 2008     | 2009  |
| 008              | GBUSN        | 2600         |           | Business Administration                | M.B.A. | 158   | 148   | 160      | 168      | 229   |
| 008              | <b>GBUSN</b> | 2601         | 2009      | Business Administration-Accounting     | M.B.A. | na    | na    | na       | na       | 9     |
| 008 - Business A | Administrati | ion Program  | Total     |  |        | 158   | 148   | 160      | 168      | 238   |
| 104              | Z            | 165          |           | Business Undergraduate Degree Graduate |        | 1     | 1     | 0        | 0        | 0     |
| 104 - General S  | tudies Prog  | ram Total    |           |  |        | 1     | 1     | 0        | 0        | 0     |
| 777              | Z            | 2999         |           | Non-Degree Business Graduate           |        | 13    | 5     | 4        | 1        | 3     |
| 777              | Z            | 299P         | 2003      | Business Prequisites                   |        | 0     | 0     | 0        | 0        | 0     |
| 777 - COBA No    | n-Degree Se  | eeking Progr | am Total  |  |        | 13    | 5     | 4        | 1        | 3     |
| TOTAL CBA G      | RAD          |              |           |  |        | 172   | 154   | 164      | 169      | 241   |
|                  |              |              |           |  |        |       |       |          |          |       |
| CBA TOTAL        |              |              |           |  |        | 2,694 | 2,686 | 2,945    | 3,091    | 3,006 |

| Conege of Ex     | iucanon a    | iiu i i uicssi | ionai Studies  |   |         |      | Underg | raduate I | Maiors |      |
|------------------|--------------|----------------|----------------|---|---------|------|--------|-----------|--------|------|
| REGENTS          | DEDE         | MAJOR          | ADDED/         | PECCEPTON   | DECREE  | Fall | Fall   | Fall      | Fall   | Fall |
| CODE             | DEPT         | CODE           | (DELETED)      | DESCRIPTION   | DEGREE  | 2005 | 2006   | 2007      | 2008   | 2009 |
| 014              | OCTED        | 3180           | (2005)         | Business Education                                    | B.S.Ed. | 12   | 3      | 1         | 0      | 0    |
| 014              | OCTED        | 3181           | (2005)         | Business Educ-Marketing Education                     | B.S.Ed. | 1    | 0      | 0         | 0      | 0    |
| 014 - Business I | Eduation Pr  | ogram Total    |                |   |         | 13   | 3      | 1         | 0      | 0    |
| 083              | SPS          | 240            |                | Special Education-Learning Disabilities               | B.S.Ed. | 1    | 0      | 0         | 0      | 0    |
| 083              | SPS          | 3340           |                | Speech/Language Pathology                             | B.S.Ed. | 95   | 93     | 96        | 102    | 111  |
| 083 - Speech/La  | anguage Pat  | hology Progr   | ram Total      |   |         | 96   | 93     | 96        | 102    | 111  |
| 092              | OCTED        | 3160           | (2005)         | Allied Health Education                               | B.S.Ed. | 15   | 7      | 3         | 1      | 1    |
| 092 - Allied He  | alth Educati | on Program     | Total          |   |         | 15   | 7      | 3         | 1      | 1    |
| 093              | CIED         | 3020           |                | Elementary Education                                  | B.S.Ed. | 462  | 484    | 491       | 500    | 539  |
| 093 - Elementa   | ry Education | n Program T    | otal           |   |         | 462  | 484    | 491       | 500    | 539  |
| 094              | CIED         | 3000           |                | Early Childhood Education                             | B.S.Ed. | 194  | 255    | 274       | 291    | 273  |
| 094 - Early Chi  |              | cation Progr   | am Total       |   |         | 194  | 255    | 274       | 291    | 273  |
| 105              | OCTED        | 3220           |                | General Studies                                       | B.S.    | 384  | 340    | 460       | 499    | 460  |
| 105 - General S  | tudies Prog  | ram Total      |                |   |         | 384  | 340    | 460       | 499    | 460  |
| 108              | KINES        | 3100           |                | Community Health                                      | B.S.    | 39   | 60     | 59        | 61     | 57   |
| 108 - Communi    | ty Health P  | rogram Tota    | l              |   |         | 39   | 60     | 59        | 61     | 57   |
| 112              | KINES        | 3140           |                | Physical Educ/Health                                  | B.S.Ed. | 134  | 118    | 114       | 121    | 129  |
| 112 - Physical I | Education/H  | ealth Progra   | m Total        |   |         | 134  | 118    | 114       | 121    | 129  |
| 113              | HESCI        | 729            | (2001)         | Hum Environ Sci-Interior Design                       | B.S.    | 2    | 2      | 1         | 0      | 0    |
| 113              | HESCI        | 3080           |                | Nutrition, Dietetics, & Food Management               | B.S.    | 90   | 85     | 94        | 90     | 83   |
| 113 - Nutrition, | Dietetics, a | nd Food Mai    | nagement Progi |   |         | 92   | 87     | 95        | 90     | 83   |
| 114              | OCTED        | 3200           | (2003)         | Family & Consumer Science-Occupational                | B.S.Ed. | 1    | 0      | 0         | 0      | 0    |
| 114              | OCTED        | 3201           | (2004)         | Family & Consumer Science-Vocational                  | B.S.Ed. | 8    | 7      | 1         | 0      | 0    |
| 114              | OCTED        | 3202           | (2005)         | Family & Consumer Sciences Education                  | B.S.Ed. | 6    | 2      | 2         | 0      | 0    |
| 114 - Family an  | d Consume    | r Science Pro  | gram Total     |   |         | 15   | 9      | 3         | 0      | 0    |
| 116              | OCTED        | 3240           | (2005)         | Industrial Education-Trade & Industrial               | B.S.Ed. | 16   | 12     | 3         | 4      | 5    |
| 116              | OCTED        | 3241           | 2005           | Career & Tech Ed-Industrial Education                 | B.S.Ed. | 3    | 10     | 29        | 43     | 38   |
| 116              | OCTED        | 3242           | 2005           | Career & Tech Ed-Business & Info Tech Ed/Marketing Ed | B.S.Ed. | 6    | 11     | 10        | 15     | 13   |
| 116              | OCTED        | 3243           | 2005           | Career & Tech Ed-Allied Health Education              | B.S.Ed. | 0    | 2      | 9         | 8      | 10   |
| 116              | OCTED        | 3244           | 2005           | Career & Tech Ed-Family & Consumer Sciences           | B.S.Ed. | 5    | 18     | 21        | 27     | 20   |
| 116 - Career an  | d Technolog  | gy Education   | Program Tota   | 1   |         | 30   | 53     | 72        | 97     | 86   |
| 133              | KINES        | 3120           |                | Kinesiology-Exercise/Fitness Management               | B.S.    | 195  | 197    | 205       | 225    | 254  |
| 133              | KINES        | 3121           | (2005)         | Kinesiology-Recreation Management                     | B.S.    | 16   | 8      | 2         | 3      | 0    |
| 133              | KINES        | 3122           | 2005           | Kinesiology-Outdoor & Community Recreation            | B.S.    | 4    | 11     | 14        | 37     | 42   |
| 133 - Kinesiolog | gy Program   | Total          |                |   |         | 215  | 216    | 221       | 265    | 296  |
| 141              | PSYCH        | 3300           |                | Psychology  | B.A.    | 377  | 388    | 481       | 520    | 554  |
| 141 - Psycholog  | y Program    | Total          |                |   |         | 377  | 388    | 481       | 520    | 554  |
| 148              | OCTED        | 3260           |                | Industrial Safety                                     | B.S.    | 108  | 108    | 102       | 114    | 127  |
| 148 - Industrial | Safety Prog  | gram Total     |                |   |         | 108  | 108    | 102       | 114    | 127  |

| Conege of Ed     | iucation a   | nu i i oicss  | ional Studies |   |         |       |        |           |        |       |
|------------------|--------------|---------------|---------------|---|---------|-------|--------|-----------|--------|-------|
|                  |              |               |               |   |         |       | Underg | raduate I | Majors |       |
| REGENTS          | DEPT         | MAJOR         | ADDED/        | DESCRIPTION   | DEGREE  | Fall  | Fall   | Fall      | Fall   | Fall  |
| CODE             |              | CODE          | (DELETED)     | 2250111 11011   |         | 2005  | 2006   | 2007      | 2008   | 2009  |
| 174              | SPS          | 3320          |               | Special Education                                       | B.S.Ed. | 2     | 0      | 0         | 0      | 0     |
| 174              | SPS          | 3321          | 1999          | Special Education-Mild-Moderate Disabilities            | B.S.Ed. | 91    | 98     | 90        | 82     | 86    |
| 174              | SPS          | 3322          | 1999          | Special Education-Severe-Profound/Multiple Disabilities | B.S.Ed. | 21    | 12     | 14        | 13     | 20    |
| 174 - Special Ed | lucation Pro | ogram Total   |               |   |         | 114   | 110    | 104       | 95     | 106   |
| 177              | OCTED        | 3280          |               | Training & Development                                  | B.S.    | 14    | 10     | 9         | 6      | 2     |
| 177 - Training a | and Develop  | ment Progra   | m Total       |   |         | 14    | 10     | 9         | 6      | 2     |
| 180              | HESCI        | 3040          |               | Family Life Education-Child Development                 | B.S.    | 109   | 106    | 103       | 96     | 102   |
| 180              | HESCI        | 3041          |               | Family Life Education-Gerontology                       | B.S.    | 11    | 10     | 8         | 9      | 10    |
| 180              | HESCI        | 3042          | 2001          | Family Life Education-Marriage & Family                 | B.S.    | 39    | 46     | 44        | 42     | 54    |
| 180 - Family Li  | fe Education | n Program T   | otal          |   |         | 159   | 162    | 155       | 147    | 166   |
| 183              | HESCI        | 3060          |               | Fashion Marketing                                       | B.S.    | 118   | 124    | 145       | 133    | 107   |
| 183 - Fashion M  | Iarketing Pi | rogram Tota   | l             |   |         | 118   | 124    | 145       | 133    | 107   |
| 775              | OCTED        | 3230          | 2007          | Org Leadership-Org Leadership                           | B.S.    | na    | na     | 14        | 43     | 48    |
| 775 - Organizat  | ional Leade  | ership Progra | am Total      |   |         | na    | na     | 14        | 43     | 48    |
| 777              | Z            | 3599          |               | Non-Degree Education Undergraduate                      |         | 0     | 0      | 0         | 0      | 4     |
| 777 - CEPS Nor   | -Degree Se   | eking Progra  | m Total       |   |         | 0     | 0      | 0         | 0      | 4     |
| 888              | Z            | 3598          |               | Education Undecided                                     |         | 29    | 19     | 35        | 24     | 30    |
| 888 - CEPS Uno   | leclared Pro | ogram Total   |               |   |         | 29    | 19     | 35        | 24     | 30    |
| TOTAL CEPS       | UG           |               |               |   |         | 2,608 | 2,646  | 2,934     | 3,109  | 3,179 |

| conege of Ed      | ucution u   | ilu i i oress | ionai stadies  |  |        |      |      |      |      |      |
|-------------------|-------------|---------------|----------------|--|--------|------|------|------|------|------|
| REGENTS           | DEPT        | MAJOR         | ADDED/         | DESCRIPTION                            | DEGREE | Fall | Fall | Fall | Fall | Fall |
| CODE              |             | CODE          | (DELETED)      |  |        | 2005 | 2006 | 2007 | 2008 | 2009 |
| 031               | APS         | 3600          |                | Educ Admin                             | M.Ed.  | 83   | 82   | 96   | 125  | 103  |
| 031 - Education   |             |               | am Total       |  |        | 83   | 82   | 96   | 125  | 103  |
| 058               | PSYCH       | 268           |                | Counseling Psychology                  | M.S.   | 0    | 0    | 0    | 0    | 0    |
| 058 - Counselin   |             | ,             | Total Total    |  |        | 0    | 0    | 0    | 0    | 0    |
| 059               | CIED        | 3640          |                | Elementary Education                   | M.Ed.  | 9    | 14   | 19   | 19   | 19   |
| 059 - Elementar   |             |               | otal           |  |        | 9    | 14   | 19   | 19   | 19   |
| 060               | APS         | 3610          |                | Educ Guidance & Counseling             | M.Ed.  | 60   | 67   | 68   | 60   | 69   |
| 060 - Education   |             |               | g Program Tota |  |        | 60   | 67   | 68   | 60   | 69   |
| 063               | SPS         | 3740          |                | Reading                                | M.Ed.  | 43   | 36   | 33   | 35   | 37   |
| 063 - Reading P   | rogram To   | tal           |                |  |        | 43   | 36   | 33   | 35   | 37   |
| 117               | APS         | 3620          | (2002)         | Instructional Media                    | M.Ed.  | 2    | 1    | 1    | 0    | 0    |
| 117               | APS         | 3621          | 2002           | Instructional Media-Applied Technology | M.Ed.  | 3    | 1    | 0    | 2    | 0    |
| 117               | APS         | 3622          | 2002           | Instruction Media-Library Info         | M.Ed.  | 45   | 46   | 59   | 57   | 59   |
| 117 - Instruction | nal Media I | Program Tota  | al             |  |        | 50   | 48   | 60   | 59   | 59   |
| 140               | OCTED       | 3690          |                | Professional Health Occupations        | M.Ed.  | 21   | 16   | 18   | 15   | 15   |
| 140 - Profession  | al Health ( | Occupations I | Program Total  |  |        | 21   | 16   | 18   | 15   | 15   |
| 156               | OCTED       | 3680          | (2005)         | Adult Education-Community Service      | M.Ed.  | 42   | 16   | 5    | 2    | 0    |
| 156               | OCTED       | 3681          |                | Adult Education-Gerontology            | M.Ed.  | 25   | 19   | 21   | 14   | 17   |
| 156               | OCTED       | 3682          | 2005           | Adult Education-Training               | M.Ed.  | 13   | 54   | 90   | 83   | 75   |
| 156 - Adult Edu   | cation Prog | gram Total    |                |  |        | 80   | 89   | 116  | 99   | 92   |
| 157               | CIED        | 3630          |                | Early Childhood Education              | M.Ed.  | 20   | 22   | 24   | 26   | 28   |
| 157 - Early Chi   | ldhood Edu  | cation Progr  | am Total       |  |        | 20   | 22   | 24   | 26   | 28   |
| 165               | TCHED       | 3700          |                | Education-General Education            | M.Ed.  | 104  | 76   | 64   | 69   | 57   |
| 165               | TCHED       | 3701          |                | Education-Secondary Education          | M.Ed.  | 11   | 9    | 15   | 32   | 54   |
| 165               | TCHED       | 272           |                | Secondary Education-Biology            | M.Ed.  | 0    | 0    | 1    | 0    | 0    |
| 165               | CIED        | 3702          | 2002           | Education-Bilingual Ed/TESL            | M.Ed.  | 79   | 75   | 78   | 129  | 121  |
| 165 - Education   | Program T   | Γotal         |                |  |        | 194  | 160  | 158  | 230  | 232  |
| 168               | SPS         | 3730          |                | Speech/Language Pathology              | M.Ed.  | 38   | 42   | 46   | 50   | 48   |
| 168 - Speech/La   | nguage Pat  | thology Progr | ram Total      |  |        | 38   | 42   | 46   | 50   | 48   |
| 171               | PSYCH       | 3710          | 2002           | Psychology-Counseling                  | M.A.   | 64   | 69   | 70   | 52   | 50   |
| 171               | PSYCH       | 3711          |                | Psychology-General (Exp)               | M.A.   | 17   | 18   | 12   | 12   | 18   |
| 171               | PSYCH       | 3712          |                | Psychology-School Psychology           | M.A.   | 12   | 16   | 32   | 28   | 29   |
| 171               | PSYCH       | 3713          | 2005           | Psychology-General Psychology          | M.A.   | 2    | 11   | 14   | 15   | 12   |
| 171 - Psycholog   | y Program   | Total         |                |  |        | 95   | 114  | 128  | 107  | 109  |

| Conege of Ec     | iucation a   | iiu i i oicssi | onai Studies  |   |        |       |       |                   |       |       |
|------------------|--------------|----------------|---------------|---|--------|-------|-------|-------------------|-------|-------|
| REGENTS          | D.E.D.E.     | MAJOR          | ADDED/        | Programmen  | DECREE | Fall  | Fall  | luate Maj<br>Fall | Fall  | Fall  |
| CODE             | DEPT         | CODE           | (DELETED)     | DESCRIPTION   | DEGREE | 2005  | 2006  | 2007              | 2008  | 2009  |
| 175              | SPS          | 3720           |               | Special Education                                       | M.Ed.  | 0     | 0     | 0                 | 0     | 0     |
| 175              | SPS          | 3721           |               | Special Education-Mild-Moderate Disabilities            | M.Ed.  | 15    | 13    | 17                | 17    | 17    |
| 175              | SPS          | 3722           |               | Special Education-Severe-Profound/Multiple Disabilities | M.Ed.  | 4     | 5     | 5                 | 5     | 8     |
| 175 - Special Ed | lucation Pro | ogram Total    |               |   |        | 19    | 18    | 22                | 22    | 25    |
| 181              | HESCI        | 3650           | (2006)        | Family & Child Studies-Family & Consumer Science Ed     | M.S.   | 54    | 44    | 10                | 4     | 1     |
| 181              | HESCI        | 3651           | 2006          | Family & Child Studies-Family Support Specialist        | M.S.   | na    | 5     | 9                 | 19    | 14    |
| 181              | HESCI        | 3652           | 2006          | Family & Child Studies-LMFT                             | M.S.   | na    | 7     | 30                | 36    | 22    |
| 181              | HESCI        | 3653           | 2006          | Family & Child Studies-Family Life Education            | M.S.   | na    | 0     | 20                | 24    | 28    |
| 181              | HESCI        | 3654           | 2008          | Family & Child Studies-Infant/Child Specialist          | M.S.   | na    | na    | na                | 0     | 4     |
| 181 - Family an  | d Child Stu  | dies Program   | n Total       |   |        | 54    | 56    | 69                | 83    | 69    |
| 184              | HESCI        | 3660           |               | Nutrition & Food Management                             | M.S.   | 20    | 17    | 26                | 21    | 25    |
| 184 - Nutrition  | and Food M   | Ianagement I   | Program Total |   |        | 20    | 17    | 26                | 21    | 25    |
| 185              | KHS          | 3670           | 2001          | Wellness Management-Exercise Science                    | M.S.   | 18    | 11    | 19                | 23    | 26    |
| 185              | KHS          | 3671           | 2001          | Wellness Management-Health Studies                      | M.S.   | 14    | 16    | 14                | 10    | 11    |
| 185 - Wellness I | Managemen    | t Program T    | otal          |   |        | 32    | 27    | 33                | 33    | 37    |
| 189              | KHS          | 3750           | 2006          | Athletic Training-Athletic Training                     | M.S.   | na    | 0     | 0                 | 3     | 8     |
| 189 - Athletic T | raining Pro  | gram Total     |               |   |        | na    | 0     | 0                 | 3     | 8     |
| 777              | Z            | 3998           | 2009          | Education Post Masters Study                            |        | na    | na    | na                | na    | 17    |
| 777              | Z            | 3999           |               | Non-Degree Education Graduate                           |        | 37    | 40    | 19                | 19    | 30    |
| 777              | Z            | 399P           | 2003          | Education GR Prerequisites                              |        | 3     | 5     | 15                | 11    | 12    |
| 777 - CEPS No.   | n-Degree Se  | eking Progra   | m Total       |   |        | 40    | 45    | 34                | 30    | 59    |
| TOTAL CEPS       | GRAD         |                |               |   |        | 858   | 853   | 950               | 1,017 | 1,034 |
|                  |              |                |               |   |        |       |       |                   |       |       |
| CEPS TOTAL       |              |                |               |   |        | 3,466 | 3,499 | 3,884             | 4,126 | 4,213 |

| College of Li   | ioci ai i i i | ,            |            |   |         |      | Undergraduate Majors<br>Fall Fall Fall Fall Fa |      |      |      |  |
|-----------------|---------------|--------------|------------|---|---------|------|--|------|------|------|--|
| REGENTS         | DEPT          | MAJOR        | ADDED/     | DESCRIPTION                               | DEGREE  |      |  |      |      | Fall |  |
| CODE            |               | CODE         | (DELETED)  |   |         | 2005 | 2006   | 2007 | 2008 | 2009 |  |
| 028             | SOCIO         | 5280         |            | Criminal Justice-General Criminal Justice | B.A.    | 239  | 206  | 233  | 238  | 236  |  |
| 028             | SOCIO         | 5281         | 2002       | Criminal Justice-Police                   | B.A.    | 76   | 71   | 75   | 96   | 101  |  |
| 028             | SOCIO         | 5282         | 2002       | Criminal Justice-Corrections              | B.A.    | 0    | 0  | 0    | 0    | 0    |  |
| 028             | SOCIO         | 5283         | 2002       | Criminal Justice-Juvenile Justice         | B.A.    | 0    | 0  | 0    | 0    | 0    |  |
| 028             | SOCIO         | 5299         |            | Criminal Justice                          | B.A.    | 15   | 5  | 2    | 0    | 0    |  |
| 028 - Criminal  | ,             | ,            |            |   |         | 330  | 282  | 310  | 334  | 337  |  |
| 097             | ENG           | 5040         |            | English                                   | B.A.    | 94   | 85   | 86   | 85   | 124  |  |
| 097             | ENG           | 5041         | 1999       | English-Creative Studies                  | B.A.    | 40   | 46   | 65   | 71   | 65   |  |
| 097 - English P |               |              |            |   |         | 134  | 131  | 151  | 156  | 189  |  |
| 098             | ENG           | 5060         |            | English Education                         | B.A.Ed. | 111  | 98   | 122  | 133  | 121  |  |
| 098 - English E |               | 9            |            |   |         | 111  | 98   | 122  | 133  | 121  |  |
| 106             | HIST          | 5100         |            | Geography                                 | B.A.    | 13   | 32   | 38   | 45   | 47   |  |
| 106 - Geograph  | •             |              |            |   |         | 13   | 32   | 38   | 45   | 47   |  |
| 109             | HIST          | 5120         |            | History-General                           | B.A.    | 78   | 87   | 93   | 104  | 114  |  |
| 109             | HIST          | 5121         |            | History-Museum Study                      | B.A.    | 32   | 20   | 33   | 37   | 39   |  |
| 109 - History P | rogram Tot    |              |            |   |         | 110  | 107  | 126  | 141  | 153  |  |
| 110             | HIST          | 5140         |            | History Education                         | B.A.Ed. | 118  | 102  | 130  | 133  | 163  |  |
| 110 - History E | ducation Pr   | ogram Total  |            |   |         | 118  | 102  | 130  | 133  | 163  |  |
| 118             | MCOM          | 5006         | 2006       | Mass Communication-Journalism             | B.A.    | na   | 18   | 64   | 86   | 98   |  |
| 118             | MCOM          | 5007         | 2006       | Mass Communication-Advertising            | B.A.    | na   | 10   | 46   | 99   | 94   |  |
| 118             | MCOM          | 5008         | 2006       | Mass Communication-Photographic Arts      | B.A.    | na   | 30   | 59   | 88   | 105  |  |
| 118             | MCOM          | 5009         | 2006       | Mass Communication-Public Relations       | B.A.    | na   | 22   | 97   | 137  | 152  |  |
| 118             | MCOM          | 5200         | (2006)     | Journalism-General                        | B.A.    | 94   | 77   | 48   | 32   | 10   |  |
| 118             | MCOM          | 5201         | (2006)     | Journalism-Advertising                    | B.A.    | 91   | 74   | 55   | 29   | 7    |  |
| 118             | MCOM          | 5202         | (2006)     | Journalism-Photographic Arts              | B.A.    | 67   | 54   | 28   | 19   | 6    |  |
| 118             | MCOM          | 5203         | (2006)     | Journalism-Public Relations               | B.A.    | 146  | 125  | 96   | 46   | 23   |  |
| 118 - Mass Con  | nmunication   | s Program T  | otal       |   |         | 398  | 410  | 493  | 536  | 495  |  |
| 124             | MLANG         | 5220         |            | Modern Language-French                    | B.A.    | 7    | 4  | 6    | 14   | 16   |  |
| 124             | MLANG         | 5221         |            | Modern Language-German                    | B.A.    | 4    | 4  | 6    | 6    | 3    |  |
| 124             | MLANG         | 5222         |            | Modern Language-Spanish                   | B.A.    | 26   | 23   | 32   | 41   | 41   |  |
| 124 - Modern I  | anguages P    | rogram Tota  | ıl         |   |         | 37   | 31   | 44   | 61   | 60   |  |
| 125             | MLANG         | 5240         |            | Modern Language Educ-French               | B.A.Ed. | 3    | 3  | 3    | 10   | 8    |  |
| 125             | MLANG         | 5241         |            | Modern Language Educ-German               | B.A.Ed. | 2    | 1  | 1    | 2    | 3    |  |
| 125             | MLANG         | 5242         |            | Modern Language Educ-Spanish              | B.A.Ed. | 12   | 12   | 25   | 28   | 26   |  |
| 125 - Modern I  | Language Ed   | lucation Pro | gram Total |   |         | 17   | 16   | 29   | 40   | 37   |  |

| Conege of Li      | berai Arts   | •             |                     |   | Undergraduate Majors |              |           |           |           |           |
|-------------------|--------------|---------------|---------------------|---|----------------------|--------------|-----------|-----------|-----------|-----------|
| REGENTS<br>CODE   | DEPT         | MAJOR<br>CODE | ADDED/<br>(DELETED) | DESCRIPTION                                     | DEGREE               | Fall<br>2005 | Fall 2006 | Fall 2007 | Fall 2008 | Fall 2009 |
| 130               | MCOM         | 5000          | (2006)              | Communication-Broadcasting                      | B.A.                 | 194          | 151       | 90        | 49        | 18        |
| 130               | MCOM         | 5001          | (2006)              | Communication-Corporate Communication           | B.A.                 | 75           | 65        | 28        | 14        | 5         |
| 130               | MCOM         | 5002          | (2006)              | Communication-Interpersonal Communication       | B.A.                 | 112          | 81        | 50        | 26        | 7         |
| 130               | MCOM         | 5003          | 2006                | Mass Communication-Broadcasting                 | B.A.                 | na           | 39        | 107       | 160       | 130       |
| 130               | MCOM         | 5004          | 2006                | Mass Communication-Organizational Communication | B.A.                 | na           | 7         | 24        | 40        | 45        |
| 130               | MCOM         | 5005          | 2006                | Mass Communication-Interpersonal Communication  | B.A.                 | na           | 11        | 35        | 42        | 46        |
| 130 - Mass Con    | ımunication  | s Program T   | Cotal Cotal         |   |                      | 381          | 354       | 334       | 331       | 251       |
| 131               | MCOM         | 5020          | (2006)              | Communication Education                         | B.A.Ed.              | 16           | 10        | 5         | 1         | 1         |
| 131 - Theatre/C   | Communicat   | ion Educatio  | n Program Tot       | tal   |                      | 16           | 10        | 5         | 1         | 1         |
| 132               | HUM          | 5180          |                     | Philosophy                                      | B.A.                 | 38           | 36        | 32        | 33        | 34        |
| 132               | HUM          | 5170          | 2008                | Humanities                                      | B.A.                 | na           | na        | na        | 4         | 24        |
| 132 - Philosoph   | y Program '  | Total         |                     |   |                      | 38           | 36        | 32        | 37        | 58        |
| 137               | PLTSC        | 5260          |                     | Political Science                               | B.A.                 | 180          | 170       | 157       | 133       | 145       |
| 137               | PLTSC        | 5261          | 2008                | Political Science-Public Administration         | B.A.                 | na           | na        | na        | 4         | 13        |
| 137 - Political S | cience Prog  | ram Total     |                     |   |                      | 180          | 170       | 157       | 137       | 158       |
| 144               | HIST         | 5160          |                     | Social Studies Education                        | B.A.Ed.              | 46           | 38        | 22        | 10        | 2         |
| 144 - Social Stu  | dies Educat  | ion Program   | Total               |   |                      | 46           | 38        | 22        | 10        | 2         |
| 145               | SOCIO        | 5300          |                     | Sociology                                       | B.A.                 | 147          | 132       | 145       | 162       | 152       |
| 145               | SOCIO        | 5301          |                     | Sociology-Substance Abuse Studies               | B.A.                 | 42           | 34        | 35        | 41        | 44        |
| 145               | SOCIO        | 5302          | 2003                | Sociology Human Services                        | B.A.                 | 58           | 74        | 58        | 53        | 63        |
| 145 - Sociology   |              |               |                     |   |                      | 247          | 240       | 238       | 256       | 259       |
| 154               | HUM          | 5080          |                     | Applied Liberal Arts                            | B.A.                 | 33           | 41        | 32        | 36        | 30        |
| 154 - Applied L   | iberal Arts  | Program To    | tal                 |   |                      | 33           | 41        | 32        | 36        | 30        |
| 188               | COMM         | 5030          | 2004                | Technology Application Studies                  | B.A.T.               | 11           | 13        | 11        | 10        | 5         |
| 188 - Technolog   | gy Applicati | on Studies P  | rogram Total        |   |                      | 11           | 13        | 11        | 10        | 5         |
| 777               | Z            | 5599          |                     | Non-Degree Liberal Arts Undergraduate           |                      | 0            | 0         | 0         | 0         | 9         |
| 777 - CLA Non-    | -Degree See  | king Prograi  | m Total             |   |                      | 11           | 13        | 11        | 10        | 14        |
| 888               | Z            | 5598          |                     | Liberal Arts Undecided UG                       |                      | 43           | 19        | 13        | 26        | 31        |
| 888 - CLA Und     |              | gram Total    |                     |   |                      | 43           | 19        | 13        | 26        | 31        |
| TOTAL CLA U       | JG           |               |                     |   |                      | 2,263        | 2,130     | 2,287     | 2,423     | 2,406     |

| Conlege of Life   | Derai Aru | •             |                     |  |        | Graduate Majors   |                   |              |              |              |  |  |
|-------------------|-----------|---------------|---------------------|--|--------|-------------------|-------------------|--------------|--------------|--------------|--|--|
| REGENTS<br>CODE   | DEPT      | MAJOR<br>CODE | ADDED/<br>(DELETED) | DESCRIPTION                                    | DEGREE | Fall<br>2005      | Fall<br>2006      | Fall<br>2007 | Fall<br>2008 | Fall<br>2009 |  |  |
| 099               | ENG       | 5600          | (DELETED)           | English-Composition Skills                     | M.A.   | <del>2005</del> 5 | <del>2000</del> 9 | 2007         | 0            | 0            |  |  |
| 099               | ENG       | 5601          | (2006)              | English-Contemporary Lit                       | M.A.   | 5                 | 7                 | 2            | 1            | 0            |  |  |
| 099               | ENG       | 5602          | (2000)              | English-Creative Writing                       | M.A.   | 37                | 33                | 28           | 23           | 22           |  |  |
| 099               | ENG       | 5603          |                     | English-Teaching English as a Second Language  | M.A.   | 11                | 14                | 10           | 15           | 18           |  |  |
| 099               | ENG       | 5604          |                     | English-Traditional Studies                    | M.A.   | 24                | 24                | 22           | 23           | 21           |  |  |
| 099               | ENG       | 5605          | 2006                | English-20th & 21st Century Studies            | M.A.   | na                | 0                 | 14           | 17           | 18           |  |  |
| 099               | ENG       | 5606          | 2007                | English-Composition and Rhetoric               | M.A.   | na                | na                | 10           | 16           | 12           |  |  |
| 099 - English Pı  | ogram Tot | al            |                     |  |        | 82                | 87                | 88           | 95           | 91           |  |  |
| 111               | HIST      | 5610          |                     | History  | M.A.   | 20                | 13                | 12           | 16           | 27           |  |  |
| 111               | HIST      | 5611          |                     | History-Museum Studies                         | M.A.   | 10                | 11                | 14           | 7            | 8            |  |  |
| 111               | HIST      | 5612          |                     | History-Social Studies Teaching                | M.A.   | 3                 | 2                 | 1            | 2            | 0            |  |  |
| 111 - History Pı  | ogram Tot | al            |                     |  |        | 33                | 26                | 27           | 25           | 35           |  |  |
| 136               | PLTSC     | 5620          |                     | Political Science                              | M.A.   | 6                 | 4                 | 1            | 3            | 7            |  |  |
| 136               | PLTSC     | 5621          |                     | Political Science-International Affairs        | M.A.   | 8                 | 2                 | 3            | 4            | 9            |  |  |
| 136               | PLTSC     | 5622          | (2002)              | Political Science-Urban Affairs                | M.A.   | 2                 | 1                 | 1            | 0            | 0            |  |  |
| 136               | PLTSC     | 5623          | (2006)              | Political Science-Public Affairs               | M.A.   | 0                 | 1                 | 1            | 0            | 0            |  |  |
| 136               | PLTSC     | 5624          | 2006                | Political Science-Public Administration        | M.A.   | na                | 1                 | 4            | 3            | 8            |  |  |
| 136 - Political S |           | ,             |                     |  |        | 16                | 9                 | 10           | 10           | 24           |  |  |
| 149               | SOCIO     | 5630          |                     | Criminal Justice Management and Administration | M.A.   | 27                | 25                | 27           | 36           | 45           |  |  |
| 149 - Criminal 3  |           | 8             |                     | 8  |        | 27                | 25                | 27           | 36           | 45           |  |  |
| 192               | ENG       | 5607          | 2008                | Creative Writing                               | M.F.A. | na                | na                | na           | 8            | 12           |  |  |
| 192 - Creative V  |           | -             |                     |  |        | na                | na                | na           | 8            | 12           |  |  |
| 777               | Z         | 5999          |                     | Non-Degree Liberal Arts Graduate               |        | 6                 | 11                | 5            | 4            | 4            |  |  |
| 777               | Z         | 599P          | 2003                | Liberal Arts GR Prequisites                    |        | 0                 | 0                 | 1            | 0            | 0            |  |  |
| 777 - CLA Non-    |           | king Progran  | n Total             |  |        | 6                 | 11                | 6            | 4            | 4            |  |  |
| TOTAL CLA G       | RAD       |               |                     |  |        | 164               | 158               | 158          | 178          | 211          |  |  |
| or . mom: -       |           |               |                     |  |        |                   |                   |              |              |              |  |  |
| CLA TOTAL         |           |               |                     |  |        | 2,427             | 2,288             | 2,445        | 2,601        | 2,617        |  |  |

# **College of Mathematics and Science**

|                  |             |               |                |   |              | Undergraduate Maj |              |              |              | jors            |
|------------------|-------------|---------------|----------------|---|--------------|-------------------|--------------|--------------|--------------|-----------------|
| REGENTS          | DEPT        | MAJOR<br>CODE | ADDED/         | DESCRIPTION                               | DEGREE       | Fall              | Fall<br>2006 | Fall<br>2007 | Fall<br>2008 | Fall            |
| 005              | BIO         | 6000          | (DELETED) Biol | Ogy                                       | B.S.         | <b>2005</b> 449   | 501          | 549          | 575          | <b>2009</b> 506 |
| 005              | BIO         | 6588          |                | ogy/Pre-Dental                            | <b>D</b> .5. | 30                | 21           | 38           | 57           | 58              |
| 005              | BIO         | 6589          |                | ogy/Pre-Medical                           |              | 85                | 54           | 127          | 160          | 203             |
| 005              | BIO         | 6590          |                | ogy/Pre-Optometry                         |              | 6                 | 8            | 7            | 8            | 13              |
| 005              | BIO         | 6591          |                | ogy/Pre-Veterinary Medicine               |              | 16                | 13           | 16           | 12           | 22              |
| 005 - Biology Pi |             |               | 2.0.           | ogy, 110 votesmany interaction            |              | 586               | 597          | 737          | 812          | 802             |
| 025              | CHEM        | 6060          | Che            | mistry                                    | B.S.         | 26                | 32           | 30           | 37           | 41              |
| 025              | CHEM        | 6061          |                | mistry-A.C.S. Certificate                 | B.S.         | 14                | 15           | 19           | 22           | 22              |
| 025              | CHEM        | 6062          |                | mistry-Health Sciences                    | B.S.         | 55                | 51           | 50           | 50           | 48              |
| 025              | CHEM        | 6593          |                | mistry/Pre-Pharmacy                       |              | 25                | 14           | 24           | 39           | 46              |
| 025 - Chemistry  | Program T   | <b>Fotal</b>  |                | , , , , , , , , , , , , , , , , , , ,     |              | 120               | 112          | 123          | 148          | 157             |
| 026              | BIO         | 6040          | Scie           | nce Education-Biology                     | B.S.Ed.      | 29                | 19           | 35           | 41           | 31              |
| 026              | CHEM        | 6041          | Scie           | nce Education-Chemistry                   | B.S.Ed.      | 6                 | 6            | 9            | 2            | 3               |
| 026              | BIO         | 6042          |                | nce Education-General Science             | B.S.Ed.      | 10                | 7            | 8            | 9            | 9               |
| 026              | PHY         | 6043          | Scie           | nce Education-Physical Science            | B.S.Ed.      | 5                 | 3            | 2            | 2            | 4               |
| 026              | PHY         | 6044          | Scie           | nce Education-Physics                     | B.S.Ed.      | 3                 | 5            | 2            | 3            | 1               |
| 026 - Science E  | ducation Pr | ogram Total   |                |   |              | 53                | 40           | 56           | 57           | 48              |
| 027              | COMSC       | 622           | Con            | puting Science-Management                 | B.S.         | 0                 | 0            | 0            | 0            | 0               |
| 027              | COMSC       | 623           | Con            | puting Science-General Business           | B.S.         | 3                 | 0            | 0            | 0            | 0               |
| 027              | COMSC       | 624           |                | puting Science-Marketing                  | B.S.         | 1                 | 0            | 0            | 0            | 0               |
| 027              | COMSC       | 625           | Con            | puting Science-Other Areas of Application | B.S.         | 6                 | 2            | 2            | 1            | 1               |
| 027              | COMSC       | 626           | Con            | puting Science-Mathematics                | B.S.         | 2                 | 1            | 1            | 0            | 0               |
| 027              | COMSC       | 6100          | Con            | puter Science                             | B.S.         | 163               | 122          | 152          | 129          | 139             |
| 027              | COMSC       | 6101          | Con            | puter Science-Applied                     | B.S.         | 81                | 65           | 49           | 58           | 51              |
| 027              | COMSC       | 6102          | Con            | puter Science-Information Science         | B.S.         | 49                | 46           | 44           | 47           | 36              |
| 027 - Computer   |             |               |                |   |              | 305               | 236          | 248          | 235          | 227             |
| 101              | CHEM        | 6080*         | Fore           | nsic Science                              | B.S.         | 152               | 119          | 149          | 155          | 0               |
| 101 - Forensic S |             | gram Total    |                |   |              | 152               | 119          | 149          | 155          | 0               |
| 102              | FUNRL       | 6121          | Fun            | eral Service Certificate                  | CERT         | 2                 | 2            | 1            | 3            | 3               |
| 102 - Funeral S  |             | ram Total     |                |   |              | 2                 | 2            | 1            | 3            | 3               |
| 103              | FUNRL       | 6120          | Fun            | eral Service                              | B.S.         | 109               | 92           | 99           | 82           | 72              |
| 103 - Funeral S  | ervice Prog | ram Total     |                |   |              | 109               | 92           | 99           | 82           | 72              |
| 121              | MATH        | 6180          |                | nematics Education                        | B.S.Ed.      | 53                | 48           | 45           | 40           | 48              |
| 121 - Mathemat   |             |               |                |   |              | 53                | 48           | 45           | 40           | 48              |
| 122              | MATH        | 633           |                | nematics-Computing Science                | B.S.         | 2                 | 0            | 0            | 0            | 0               |
| 122              | MATH        | 6160          |                | nematics                                  | B.S.         | 23                | 26           | 33           | 28           | 40              |
| 122              | MATH        | 6161          | Mat            | nematics-Applied Mathematics              | B.S.         | 5                 | 8            | 7            | 5            | 5               |
| 122              | MATH        | 6162          | Mat            | nematics-Statistics                       | B.S.         | 13                | 10           | 8            | 10           | 8               |
| 122 - Mathemat   | D           | n Total       |                |   |              | 43                | 44           | 48           | 43           | 53              |

<sup>\*</sup> Restructured to Interdisciplinary Studies.

# **College of Mathematics and Science**

|                  |               |               |                     |  |        | <b>Undergraduate Majors</b> |              |              |              |              |
|------------------|---------------|---------------|---------------------|--|--------|-----------------------------|--------------|--------------|--------------|--------------|
| REGENTS<br>CODE  | DEPT          | MAJOR<br>CODE | ADDED/<br>(DELETED) | DESCRIPTION                                    | DEGREE | Fall<br>2005                | Fall<br>2006 | Fall<br>2007 | Fall<br>2008 | Fall<br>2009 |
| 123              | BIO           | 6020          | (2003)              | Medical Technology                             | B.S.   | 4                           | 2            | 0            | 0            | 0            |
| 123              | BIO           | 6030          | 2003                | Clinical Lab Science/Med Tech                  | B.S.   | 28                          | 27           | 20           | 22           | 17           |
| 123 - Clinical L | aboratory S   | Science/Medi  | cal Technology      | Program Total                                  |        | 32                          | 29           | 20           | 22           | 17           |
| 129              | NURSG         | 6200          |                     | Nursing  | B.S.   | 605                         | 633          | 797          | 821          | 882          |
| 129 - Nursing P  | Program Tot   | tal           |                     |  |        | 605                         | 633          | 797          | 821          | 882          |
| 134              | PHY           | 6240          | (2005)              | Engineering Physics                            | B.S.   | 40                          | 20           | 4            | 0            | 0            |
| 134              | PHY           | 6241          | (2005)              | Engineering Physics-Science                    | B.S.   | 3                           | 1            | 0            | 0            | 0            |
| 134              | PHY           | 6242          | (2005)              | Engineering Physics-Technology                 | B.S.   | 2                           | 1            | 0            | 0            | 0            |
| 134              | PHY           | 6243          | 2005                | Engineering Physics-Physics                    | B.S.   | 18                          | 37           | 60           | 58           | 55           |
| 134              | PHY           | 6244          | 2005                | Engineering Physics-Mechanical Systems         | B.S.   | 20                          | 25           | 43           | 68           | 97           |
| 134              | PHY           | 6245          | 2005                | Engineering Physics-Electrical Systems         | B.S.   | 21                          | 21           | 29           | 38           | 50           |
| 134              | PHY           | 6592          |                     | Engineering Physics/Pre-Engineering            |        | 10                          | 7            | 12           | 16           | 22           |
| 134 - Engineeri  | ing Physics I | Program Tota  | al                  |  |        | 114                         | 112          | 148          | 180          | 224          |
| 172              | MATH          | 6140          |                     | Actuarial Science                              | B.S.   | 25                          | 22           | 31           | 38           | 31           |
| 172 - Actuarial  | Science Pro   | gram Total    |                     |  |        | 25                          | 22           | 31           | 38           | 31           |
| 186              | PHY           | 6220          | 2001                | Biomedical Engineering                         | B.S.   | 71                          | 71           | 67           | 55           | 64           |
| 186 - Biomedica  | al Engineeri  | ng Program    | Total               |  |        | 71                          | 71           | 67           | 55           | 64           |
| 777              | Z             | 6599          |                     | Non-Degree Math & Science Undergraduate        |        | 0                           | 0            | 0            | 1            | 6            |
| 777 - CMS Non    | -Degree See   | king Program  | m Total             |  |        | 71                          | 71           | 67           | 56           | 70           |
| 888              | Z             | 6598          |                     | Math & Science Undecided UG                    |        | 35                          | 18           | 30           | 48           | 47           |
| 888 - CMS Und    | leclared Pro  | gram Total    |                     |  |        | 106                         | 89           | 97           | 104          | 117          |
| TOTAL CMS U      | U <b>G</b>    |               |                     |  |        | 2,305                       | 2,175        | 2,600        | 2,740        | 2,681        |
|                  |               |               |                     |  |        |                             | Grad         | luate Ma     | iors         |              |
| 147              | PHY           | 6630          |                     | Engineering Physics                            | M.S.   | 11                          | 8            | 4            | 7            | 8            |
| 147 - Engineeri  |               |               | al                  |  |        | 11                          | 8            | 4            | 7            | 8            |
| 169              | MATH          | 6620          |                     | Applied Mathematical Sciences-Computer Science | M.S.   | 9                           | 19           | 13           | 10           | 9            |
| 169              | MATH          | 6621          |                     | Applied Mathematical Sciences-Mathematics      | M.S.   | 1                           | 3            | 3            | 8            | 10           |
| 169              | MATH          | 6622          |                     | Applied Mathematical Sciences-Statistics       | M.S.   | 2                           | 2            | 3            | 6            | 4            |
| 169              | MATH          | 6623          |                     | Applied Mathematical Sciences-Teaching         | M.S.   | 2                           | 2            | 2            | 2            | 4            |
| 169 - Applied M  | Aath Science  | Program To    | otal                | - 11   |        | 14                          | 26           | 21           | 26           | 27           |
| 170              | BIO           | 6600          |                     | Biology  | M.S.   | 8                           | 8            | 7            | 8            | 9            |
| 170 - Biology P  | rogram Tot    | al            |                     |  |        | 8                           | 8            | 7            | 8            | 9            |
| 179              | CHEM          | 6610*         |                     | Forensic Sci-Criminalistics                    | M.S.   | 14                          | 20           | 18           | 20           | 0            |
| 179              | CHEM          | 6611*         |                     | Forensic Sci-Nursing                           | M.S.   | 0                           | 1            | 0            | 0            | 0            |
| 179              | CHEM          | 6612*         |                     | Forensic Sci-Technical Investigations          | M.S.   | 33                          | 27           | 22           | 15           | 0            |
| 179 - Forensic S |               |               |                     | 9  |        | 47                          | 48           | 40           | 35           | 0            |
| 777              | Z             | 6999          |                     | Non-Degree Math & Science Graduate             |        | 7                           | 9            | 5            | 7            | 13           |
| 777              | Z             | 699P          | 2003                | Math & Science GR Prerequisites                |        | 5                           | 0            | 0            | 0            | 0            |
| 777 - CMS Non    |               |               |                     |  |        | 12                          | 9            | 5            | 7            | 13           |
| TOTAL CMS (      |               |               |                     |  |        | 92                          | 99           | 77           | 83           | 57           |
|                  |               |               |                     |  |        |                             |              |              |              | ٠.           |
| CMS TOTAL        |               |               |                     |  |        | 2,397                       | 2,274        | 2,677        | 2,823        | 2,738        |

<sup>\*</sup> Restructured to Interdisciplinary Studies.

# **Interdisciplinary Studies**

|                  |                                      |       |           |                  |             |        | Undergraduate Majors |      |      |      |      |  |
|------------------|--------------------------------------|-------|-----------|------------------|-------------|--------|----------------------|------|------|------|------|--|
| REGENTS          | DEPT                                 | MAJOR | ADDED/    |                  | DESCRIPTION | DEGREE | Fall                 | Fall | Fall | Fall | Fall |  |
| CODE             | DEFI                                 | CODE  | (DELETED) |                  | DESCRIPTION | DEGREE | 2005                 | 2006 | 2007 | 2008 | 2009 |  |
| 101              | FRSC                                 | 7020* | 2009      | Forensic Science |             | B.S.   | na                   | na   | na   | na   | 186  |  |
| 101 - Forensic S | 101 - Forensic Science Program Total |       |           |                  |             |        | 0                    | 0    | 0    | 0    | 186  |  |
| TOTAL IS UG      |                                      |       |           |                  |             |        | 0                    | 0    | 0    | 0    | 186  |  |

|               |                |            |      |                  | Graduate Majors |    |    |    |    |     |
|---------------|----------------|------------|------|------------------|-----------------|----|----|----|----|-----|
| 179           | FRSC           | 7030*      | 2009 | Forensic Science | M.S.            | na | na | na | na | 38  |
| 179 - Forensi | c Science Prog | gram Total |      |                  |                 | 0  | 0  | 0  | 0  | 38  |
| TOTAL IS G    | RAD            |            |      |                  |                 | 0  | 0  | 0  | 0  | 38  |
|               |                |            |      |                  |                 |    |    |    |    |     |
| IS TOTAL      |                |            |      |                  |                 | 0  | 0  | 0  | 0  | 224 |

<sup>\*</sup> Restructured from the College of Mathmatics and Science.

### **Undeclared Majors**

|                                |            |               |                     |                          |        | <b>Undgergraduate Majors</b> |              |              |              |           |
|--------------------------------|------------|---------------|---------------------|--------------------------|--------|------------------------------|--------------|--------------|--------------|-----------|
| REGENTS<br>CODE                | DEPT       | MAJOR<br>CODE | ADDED/<br>(DELETED) | DESCRIPTION              | DEGREE | Fall<br>2005                 | Fall<br>2006 | Fall<br>2007 | Fall<br>2008 | Fall 2009 |
| 777                            | Z          | CRTF          |                     | Teacher Certification UG |        | 0                            | 18           | 8            | 4            | 3         |
| 777                            | Z          | PBLV          |                     | PB General Level UG      |        | 186                          | 164          | 146          | 133          | 139       |
| 777 - Non-Degre                | ee Seeking | Program Tota  | al                  |                          |        | 186                          | 182          | 154          | 137          | 142       |
| 888                            | Z          | 0000          |                     | Undeclared               |        | 3,818                        | 3,879        | 2,611        | 1,806        | 1,935     |
| 888 - Undeclared Program Total |            |               |                     |                          | 3,818  | 3,879                        | 2,611        | 1,806        | 1,935        |           |
| TOTAL UNDECLARD MAJORS UG      |            |               |                     |                          |        | 4,004                        | 4,061        | 2,765        | 1,943        | 2,077     |

|                |             |               |                            |       | Graduate Majors |       |       |       |  |  |
|----------------|-------------|---------------|----------------------------|-------|-----------------|-------|-------|-------|--|--|
| 777            | Z           | GRLV          | Post Masters General Level | 11    | 9               | 39    | 78    | 51    |  |  |
| 777 - Non-Deg  | ree Seeking | Program Total |                            | 11    | 9               | 39    | 78    | 51    |  |  |
| 888            | Z           | 0000          | Undeclared                 | 0     | 0               | 0     | 0     | 0     |  |  |
| 888 - Undeclar | red Program | Total         |                            | 0     | 0               | 0     | 0     | 0     |  |  |
| TOTAL UNDI     | ECLARD M    | AJORS GRAD    |                            | 11    | 9               | 39    | 78    | 51    |  |  |
|                |             |               |                            |       |                 |       |       |       |  |  |
| TOTAL UNDI     | ECLARED I   | MAJORS        |                            | 4,015 | 4,070           | 2,804 | 2,021 | 2,128 |  |  |

| College of Arts, Media, and Design            |        |        |        |        |           |
|---|--------|--------|--------|--------|-----------|
| Undergraduate                                 | 919    | 885    | 972    | 1,019  | 1,120     |
| Graduate                                      | 28     | 21     | 27     | 43     | 46        |
| Total   | 947    | 906    | 999    | 1,062  | 1,166     |
|   |        |        |        |        |           |
| College of Business Administration            | 2 522  | 2.522  | 2.504  | 2.022  | 25.5      |
| Undergraduate                                 | 2,522  | 2,532  | 2,781  | 2,922  | 2,765     |
| Graduate                                      | 172    | 154    | 164    | 169    | 241       |
| Total   | 2,694  | 2,686  | 2,945  | 3,091  | 3,006     |
| College of Education and Professional Studies |        |        |        |        |           |
| Undergraduate  Undergraduate                  | 2,608  | 2,646  | 2,934  | 3,109  | 3,179     |
| Graduate                                      | 858    | 853    | 950    | 1,017  | 1,034     |
| Total   | 3,466  | 3,499  | 3,884  | 4,126  | 4,213     |
| Total   | 3,400  | 3,477  | 3,004  | 7,120  | 7,213     |
| College of Liberal Arts                       |        |        |        |        |           |
| Undergraduate                                 | 2,263  | 2,130  | 2,287  | 2,423  | 2,406     |
| Graduate                                      | 164    | 158    | 158    | 178    | 211       |
| Total   | 2,427  | 2,288  | 2,445  | 2,601  | 2,617     |
|   |        |        |        |        |           |
| College of Mathematics and Science            |        |        |        |        |           |
| Undergraduate                                 | 2,305  | 2,175  | 2,600  | 2,740  | 2,681     |
| Graduate                                      | 92     | 99     | 77     | 83     | 57        |
| Total   | 2,397  | 2,274  | 2,677  | 2,823  | 2,738     |
|   |        |        |        |        |           |
| Interdisciplinary Studies                     | 0      | 0      | 0      | 0      | 106       |
| Undergraduate                                 | 0      | 0      | 0      | 0      | 186       |
| Graduate                                      | 0      | 0      | 0      | 0      | 38<br>224 |
| Total   | U      | U      | U      | U      | 224       |
| Undeclared Majors                             |        |        |        |        |           |
| Undergraduate                                 | 4,004  | 4,061  | 2,765  | 1,943  | 2,077     |
| Graduate                                      | 11     | 9      | 39     | 78     | 51        |
| Total   | 4,015  | 4,070  | 2,804  | 2,021  | 2,128     |
| A V W A                                       | .,015  | .,0.0  | 2,001  | 2,021  | 2,120     |
| University Totals                             |        |        |        |        |           |
| Undergraduate                                 | 14,621 | 14,429 | 14,339 | 14,156 | 14,414    |
| Graduate                                      | 1,325  | 1,294  | 1,415  | 1,568  | 1,678     |
| Total   | 15,946 | 15,723 | 15,754 | 15,724 | 16,092    |
|   |        |        |        |        |           |

### College of Arts, Media, and Design

|                 |              | , <b>g</b>    |                     |                    |             |              | Underg    | raduate l | Minors    |           |
|-----------------|--------------|---------------|---------------------|--------------------|-------------|--------------|-----------|-----------|-----------|-----------|
| REGENTS<br>CODE | DEPT         | MINOR<br>CODE | ADDED/<br>(DELETED) |                    | DESCRIPTION | Fall<br>2005 | Fall 2006 | Fall 2007 | Fall 2008 | Fall 2009 |
| 003             | ART          | 1017          | 2002                | Art-Art Therapy    |             | 2            | 0         | 0         | 0         | 0         |
| 003             | ART          | 1018          | 2002                | Art-Art History    |             | 8            | 29        | 38        | 24        | 25        |
| 003             | ART          | 1019          |                     | Art                |             | 16           | 12        | 8         | 10        | 15        |
| 003 - Art Pro   | ogram Total  |               |                     |                    |             | 26           | 41        | 46        | 34        | 40        |
| 126             | MUSIC        | 1078          | 2006                | Music-Jazz Studies |             | na           | 4         | 7         | 7         | 12        |
| 126             | MUSIC        | 1079          |                     | Music              |             | 35           | 30        | 21        | 21        | 16        |
| 126 - Music     | Program Tot  | al            |                     |                    |             | 35           | 34        | 28        | 28        | 28        |
| 178             | TDMA         | 1139          |                     | Theatre Arts       |             | 21           | 15        | 10        | 15        | 16        |
| 178 - Theatr    | e Arts Progr | am Total      |                     |                    |             | 21           | 15        | 10        | 15        | 16        |
| 182             | DESN         | 1059          |                     | Design             |             | 14           | 20        | 13        | 19        | 23        |
| 182 - Design    | Program To   | tal           |                     |                    |             | 14           | 20        | 13        | 19        | 23        |
| TOTAL CA        | MD UG        |               |                     |                    |             | 96           | 110       | 97        | 96        | 107       |

### **College of Business Administration**

|                 |              |                  |                     |   |              | Undergi   | raduate l | Minors    |              |
|-----------------|--------------|------------------|---------------------|---|--------------|-----------|-----------|-----------|--------------|
| REGENTS<br>CODE | DEPT         | MINOR<br>CODE    | ADDED/<br>(DELETED) | DESCRIPTION   | Fall<br>2005 | Fall 2006 | Fall 2007 | Fall 2008 | Fall<br>2009 |
| 001             | ACCTG        | 2019             |                     | Accounting  | 17           | 15        | 16        | 11        | 16           |
| 001 - Accour    | nting Progra | m Total          |                     |   | 17           | 15        | 16        | 11        | 16           |
| 007             | GBUSN        | 2099             |                     | Business Administration   | 228          | 271       | 295       | 313       | 262          |
| 007 - Busine    | ss Administ  | ration Program T | Total               |   | 228          | 271       | 295       | 313       | 262          |
| 016             | FIN          | 2067             | 2008                | Finance-Real Estate   | na           | na        | na        | 5         | 15           |
| 016             | FIN          | 2068             | 2008                | Finance-Business Law  | na           | na        | na        | 0         | 7            |
| 016             | FIN          | 2069             | 2007                | Finance-Insurance   | na           | na        | 2         | 3         | 3            |
| 016             | FIN          | 2079             |                     | Finance   | 9            | 12        | 11        | 17        | 21           |
| 016 - Financ    | e Program T  | Γotal            |                     |   | 9            | 12        | 13        | 25        | 46           |
| 021             | MRKTG        | 2158             | 2008                | Marketing-Professional Selling  | na           | na        | na        | 1         | 2            |
| 021             | MRKTG        | 2159             |                     | Marketing   | 31           | 59        | 51        | 51        | 51           |
| 021 - Marke     | ting Prograi | m Total          |                     |   | 31           | 59        | 51        | 52        | 53           |
| 029             | ECON         | 2039             |                     | Economics   | 9            | 10        | 15        | 15        | 12           |
| 029 - Econor    | nics Prograi | m Total          |                     |   | 9            | 10        | 15        | 15        | 12           |
| 176             | ISOM         | 2119             | 2007                | Info & Oper Mngt-Mangement Information Systems  | na           | na        | 0         | 1         | 3            |
| 176 - Inform    | ation and O  | peration Manage  | ement Program       | Total Control of the | na           | na        | 0         | 1         | 3            |
| 777             | MIL SCI      | 2179             |                     | Military Science  | 14           | 16        | 22        | 15        | 15           |
| 777 - Militar   | y Science Pr | rogram Total     |                     |   | 14           | 16        | 22        | 15        | 15           |
| TOTAL CB        | A UG         |                  |                     |   | 308          | 383       | 412       | 432       | 407          |

### **College of Education and Professional Studies**

| 8               |               |                   |                     |   |              | Underg           | raduate l | Minors    |              |
|-----------------|---------------|-------------------|---------------------|---|--------------|------------------|-----------|-----------|--------------|
| REGENTS<br>CODE | DEPT          | MINOR<br>CODE     | ADDED/<br>(DELETED) | DESCRIPTION                             | Fall<br>2005 | Fall <b>2006</b> | Fall 2007 | Fall 2008 | Fall<br>2009 |
| 108             | KINES         | 3119              |                     | Community Health                        | 15           | 8                | 6         | 11        | 8            |
| 108 - Comm      | unity Healtl  | n Program Total   |                     |   | 15           | 8                | 6         | 11        | 8            |
| 113             | HESCI         | 3098              |                     | Nutrition                               | 14           | 13               | 16        | 14        | 20           |
| 113             | HESCI         | 3099              |                     | Human Environmental Science             | 11           | 12               | 14        | 16        | 23           |
| 113 - Nutriti   | on, Dietetics | s, and Food Manag | gement Progran      | n Total                                 | 25           | 25               | 30        | 30        | 43           |
| 133             | KINES         | 3120              |                     | Kinesiology-Exercise/Fitness Management | 0            | 0                | 0         | 0         | 1            |
| 133 - Kinesio   | ology Progra  | am Total          |                     |   | 0            | 0                | 0         | 0         | 1            |
| 141             | PSYCH         | 3319              |                     | Psychology                              | 56           | 59               | 56        | 73        | 67           |
| 141 - Psycho    | logy Progra   | m Total           |                     |   | 56           | 59               | 56        | 73        | 67           |
| 183             | HESCI         | 3079              |                     | Fashion Marketing                       | 6            | 13               | 9         | 6         | 10           |
| 183 - Fashion   | n Marketing   | Program Total     |                     |   | 6            | 13               | 9         | 6         | 10           |
| TOTAL CEI       | PS UG         | •                 | •                   | _                                       | 102          | 105              | 101       | 120       | 129          |

### **College of Liberal Arts**

| 8               | 210014111     |                      | Underg              | raduate l                            | Minors       |           |           |              |              |
|-----------------|---------------|----------------------|---------------------|--------------------------------------|--------------|-----------|-----------|--------------|--------------|
| REGENTS<br>CODE | DEPT          | MINOR<br>CODE        | ADDED/<br>(DELETED) | DESCRIPTION                          | Fall<br>2005 | Fall 2006 | Fall 2007 | Fall<br>2008 | Fall<br>2009 |
| 028             | SOCIO         | 5299                 |                     | Criminal Justice                     | 29           | 40        | 26        | 30           | 35           |
| 028 - Crimin    | al Justice Pr | ogram Total          |                     |                                      | 29           | 40        | 26        | 30           | 35           |
| 097             | ENG           | 5058                 |                     | English-Creatative Studies           | 13           | 18        | 16        | 22           | 21           |
| 097             | ENG           | 5059                 |                     | English                              | 12           | 14        | 14        | 19           | 22           |
| 097             | ENG           | 5569                 |                     | Ethnic Studies                       | 1            | 2         | 2         | 3            | 0            |
| 097             | ENG           | 5570                 |                     | Film Studies                         | 7            | 8         | 7         | 9            | 7            |
| 097             | ENG           | 5572                 |                     | Women's Studies                      | 7            | 3         | 1         | 4            | 6            |
| 097 - English   | Program T     | otal                 |                     |                                      | 40           | 45        | 40        | 57           | 56           |
| 106             | HIST          | 5119                 |                     | Geography                            | 3            | 4         | 7         | 7            | 7            |
| 106 - Geogra    | phy Prograi   | m Total              |                     |                                      | 3            | 4         | 7         | 7            | 7            |
| 109             | HIST          | 5139                 |                     | History                              | 19           | 16        | 23        | 33           | 44           |
| 109 - History   | Program T     | otal                 |                     |                                      | 19           | 16        | 23        | 33           | 44           |
| 118             | MCOM          | 5211                 | 2006                | Mass Communication-Journalism        | na           | 1         | 4         | 2            | 9            |
| 118             | MCOM          | 5212                 | 2006                | Mass Communication-Advertising       | na           | 3         | 1         | 13           | 18           |
| 118             | MCOM          | 5213                 | 2006                | Mass Communication-Photographic Arts | na           | 4         | 7         | 11           | 21           |
| 118             | MCOM          | 5214                 | 2006                | Mass Communication-Public Relations  | na           | 2         | 3         | 4            | 7            |
| 118             | MCOM          | 5216                 | (2006)              | Journalism-Public Relations          | 18           | 12        | 6         | 2            | 1            |
| 118             | MCOM          | 5217                 | (2006)              | Journalism-Photographic Arts         | 4            | 7         | 6         | 6            | 2            |
| 118             | MCOM          | 5218                 | (2006)              | Journalism-Advertising               | 18           | 17        | 6         | 6            | 4            |
| 118             | MCOM          | 5219                 | (2006)              | Journalism-General                   | 6            | 3         | 2         | 0            | 0            |
| 118 - Mass C    | Communicati   | ons Program To       | tal                 |                                      | 46           | 49        | 35        | 44           | 62           |
| 124             | MLANG         | 5237                 |                     | Modern Language-Spanish              | 75           | 79        | 71        | 84           | 91           |
| 124             | MLANG         | 5238                 |                     | Modern Language-German               | 6            | 9         | 3         | 6            | 9            |
| 124             | MLANG         | 5239                 |                     | Modern Language-French               | 9            | 12        | 13        | 15           | 10           |
| 124             | HIST          | 5566                 | 2009                | American Indian Studies              | na           | na        | na        | na           | 1            |
| 124             | HIST          | 5567                 | 2008                | Russian Studies                      | na           | na        | na        | 0            | 1            |
| 124 - Modern    | n Languages   | <b>Program Total</b> |                     |                                      | 90           | 100       | 87        | 105          | 112          |

### **College of Liberal Arts**

| conege of       | Ziociui ii   |                         |                     |   |              | Underg    | raduate l | Minors    |           |
|-----------------|--------------|-------------------------|---------------------|---|--------------|-----------|-----------|-----------|-----------|
| REGENTS<br>CODE | DEPT         | MINOR<br>CODE           | ADDED/<br>(DELETED) | DESCRIPTION                                     | Fall<br>2005 | Fall 2006 | Fall 2007 | Fall 2008 | Fall 2009 |
| 125             | MLANG        | 5568                    |                     | Asian Studies                                   | 4            | 6         | 5         | 3         | 5         |
| 125 - Modern    | n Language   | <b>Education Progra</b> | ım Total            |   | 4            | 6         | 5         | 3         | 5         |
| 130             | MCOM         | 5019                    | (2006)              | Communication                                   | 34           | 28        | 20        | 12        | 7         |
| 130             | MCOM         | 5209                    |                     | Mass Communication-Organizational Communication | 0            | 2         | 1         | 1         | 1         |
| 130             | MCOM         | 5210                    | 2006                | Mass Communication-Communication                | na           | 7         | 3         | 9         | 9         |
| 130             | MCOM         | 5215                    | 2006                | Mass Communication-Public Discourse             | na           | 0         | 0         | 0         | 0         |
| 130 - Mass C    | Communicat   | tions Program Tot       | al                  |   | 34           | 37        | 24        | 22        | 17        |
| 132             | HUM          | 5196                    | 2008                | Philosophy-Classical Studies in Greek           | 0            | 0         | 0         | 0         | 1         |
| 132             | HUM          | 5197                    | 2008                | Philosophy-Classical Studies in Latin           | na           | na        | na        | 1         | 3         |
| 132             | HUM          | 5198                    |                     | Philosophy                                      | 15           | 25        | 20        | 21        | 21        |
| 132             | HUM          | 5199                    |                     | Humanities                                      | 21           | 13        | 24        | 20        | 18        |
| 132             | HUM          | 5571                    |                     | Religious Studies                               | 4            | 7         | 10        | 9         | 4         |
| 132 - Philoso   | phy Progra   | m Total                 |                     |   | 40           | 45        | 54        | 51        | 47        |
| 137             | PLTSC        | 5275                    |                     | Political Science-Public Administration         | 5            | 6         | 4         | 10        | 8         |
| 137             | PLTSC        | 5276                    |                     | Political Science-Pre-Law                       | 9            | 15        | 9         | 15        | 9         |
| 137             | PLTSC        | 5277                    |                     | Political Science-International Relations       | 4            | 3         | 4         | 5         | 8         |
| 137             | PLTSC        | 5278                    |                     | Political Science-Global Studies                | 2            | 1         | 3         | 3         | 6         |
| 137             | PLTSC        | 5279                    |                     | Political Science-General                       | 8            | 5         | 9         | 4         | 9         |
| 137 - Politica  | al Science P | rogram Total            |                     |   | 28           | 30        | 29        | 37        | 40        |
| 145             | SOCIO        | 5318                    |                     | Sociology-Substance Abuse Studies               | 25           | 19        | 17        | 11        | 13        |
| 145             | SOCIO        | 5319                    |                     | Sociology                                       | 70           | 87        | 100       | 106       | 110       |
| 145 - Sociolo   | gy Progran   | Total                   |                     |   | 95           | 106       | 117       | 117       | 123       |
| TOTAL CL        | A UG         |                         |                     |   | 428          | 478       | 447       | 506       | 548       |

### College of Mathematics and Science

|                 |              |                  |                     |   |              | Underg    | raduate l | Minors    |              |
|-----------------|--------------|------------------|---------------------|---|--------------|-----------|-----------|-----------|--------------|
| REGENTS<br>CODE | DEPT         | MINOR<br>CODE    | ADDED/<br>(DELETED) | DESCRIPTION                                   | Fall<br>2005 | Fall 2006 | Fall 2007 | Fall 2008 | Fall<br>2009 |
| 005             | BIO          | 6019             |                     | Biology                                       | 42           | 58        | 69        | 58        | 54           |
| 005 - Biology   | Program 1    | Total            |                     |   | 42           | 58        | 69        | 58        | 54           |
| 025             | CHEM         | 6079             |                     | Chemistry                                     | 46           | 42        | 36        | 27        | 24           |
| 025 - Chemis    | stry Prograi | n Total          |                     |   | 46           | 42        | 36        | 27        | 24           |
| 026             | BIO          | 6059             | 2009                | Science Education-Secondary Science Education | na           | na        | na        | na        | 1            |
| 026 - Science   | Education    | Program Total    |                     |   | na           | na        | na        | na        | 1            |
| 027             | COMSC        | 6119             |                     | Computer Science                              | 10           | 6         | 7         | 6         | 8            |
| 027 - Compu     | ter Science  | Program Total    |                     |   | 10           | 6         | 7         | 6         | 8            |
| 122             | MATH         | 6178             |                     | Statistics                                    | 0            | 1         | 0         | 0         | 0            |
| 122             | MATH         | 6179             |                     | Mathematics                                   | 25           | 27        | 22        | 26        | 23           |
| 122 - Mather    | natics Prog  | ram Total        |                     |   | 25           | 28        | 22        | 26        | 23           |
| 134             | PHY          | 6259             |                     | Engineering Physics                           | 7            | 2         | 2         | 7         | 3            |
| 134 - Engine    | ering Physic | cs Program Total |                     |   | 7            | 2         | 2         | 7         | 3            |
| TOTAL CM        | S UG         |                  |                     |   | 130          | 136       | 136       | 124       | 113          |

### **Other Minors**

|               |            |          |           |            |             |      | Underg | raduate : | Minors |      |
|---------------|------------|----------|-----------|------------|-------------|------|--------|-----------|--------|------|
| REGENTS       | DEPT       | MINOR    | ADDED/    |            | DESCRIPTION | Fall | Fall   | Fall      | Fall   | Fall |
| CODE          | DEII       | CODE     | (DELETED) | )          | DESCRIPTION | 2005 | 2006   | 2007      | 2008   | 2009 |
| 777           | Z          | 7019     | 2006      | Leadership |             | na   | 11     | 21        | 42     | 63   |
| 777 - Leaders | ship Progr | am Total |           |            |             | na   | 11     | 21        | 42     | 63   |
| TOTAL OTI     | HER MINO   | ORS UG   |           |            |             | na   | 11     | 21        | 42     | 63   |

### **University Totals**

|   | Fall<br>2004 | Fall<br>2005 | Fall<br>2006 | Fall<br>2008 | Fall<br>2009 |
|---|--------------|--------------|--------------|--------------|--------------|
| College of Arts, Media, and Design<br>Undergraduate Minors            | 96           | 110          | 97           | 96           | 107          |
| College of Business Administration<br>Undergraduate Minors            | 308          | 383          | 412          | 432          | 407          |
| College of Education and Professional Studies<br>Undergraduate Minors | 102          | 105          | 101          | 120          | 129          |
| College of Liberal Arts<br>Undergraduate Minors                       | 428          | 478          | 447          | 506          | 548          |
| College of Mathematics and Science<br>Undergraduate Minors            | 130          | 136          | 136          | 124          | 113          |
| Other Minors Undergraduate Minors                                     | na           | 11           | 21           | 42           | 63           |
| University Totals Undergraduate Minors                                | 1,064        | 1,212        | 1,214        | 1,320        | 1,367        |

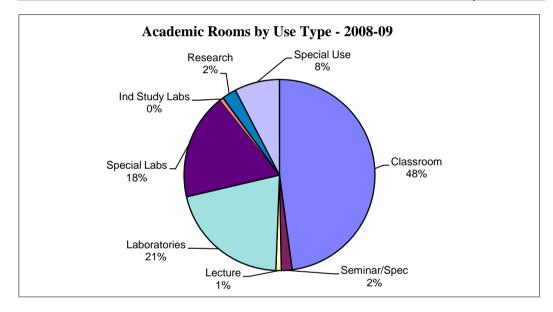
# MISCELLANEOUS

| Campus Buildings      | 113 |
|-----------------------|-----|
| Campus Usage-Academic | 114 |
| Library               | 115 |
| Off-Campus Enrollment | 116 |
| On Campus Grants      | 117 |
| External Grants       | 118 |
| Accreditations        | 119 |

|   | Year of          |                 |             |                  |            |
|---|------------------|-----------------|-------------|------------------|------------|
|   | Completion       | Construction    | Gross       | Assignable       |            |
| Building                                    | /Acquisition     | Costs           | Square Feet | Square Feet      | Sq Ft      |
| Academic, Classroom/Laboratory/Office       | 4050             | <b>#075.000</b> | 00.547      | 40.700           | 070/       |
| ART BUILDING                                | 1952             | . ,             | 29,517      | 19,769           |            |
| BUSINESS BUILDING                           | 1962, 1996       | \$1,872,900     | 50,053      | 29,022           |            |
| COMMUNICATIONS                              | 1956, 1981, 1996 |                 |             | 33,770           |            |
| COYNER HEALTH SCIENCE<br>EDUCATION          | 1984<br>1996     | \$964,460       |             | 11,810           | 59%<br>48% |
| EVANS HALL                                  | 1914, 1989       | . , ,           |             | 33,201<br>15,400 |            |
| HAMILTON FIELD HOUSE                        | 1914, 1969       |                 | 91,688      | 48,206           |            |
| HEALTH AND P.E.                             | 1958             |                 |             | 8,209            |            |
| HOWELL HALL                                 | 1949, 1997       |                 |             | 81,018           |            |
| HUMAN ENVIRONMENTAL SCIENCE                 | 1967             |                 |             | 18,520           |            |
| JAZZ LAB                                    | 2001             | \$1,200,000     |             | 18,806           |            |
| LIBERAL ARTS                                | 1967             | \$2,177,351     | 81,855      | 72,235           |            |
| MATH AND COMPUTER SCIENCE                   | 1982             |                 |             | 16,566           |            |
| MUSIC                                       | 1957             |                 |             | 23,578           |            |
| OLD NORTH                                   | 1893             |                 |             | 20,570           |            |
| THATCHER HALL                               | 1937, 1997       | \$632,444       |             | 43,587           |            |
| WANTLAND HALL                               | 1938             | \$105,000       |             | 16,823           |            |
| Total                                       | 1000             | \$28,633,848    | 826,812     | 490,520          |            |
| rotar                                       |                  | Ψ20,000,040     | 020,012     | 430,320          | 3370       |
| Administration, Public, and Student Service |                  |                 |             |                  |            |
| AYERS APARTMENTS                            | 1993             | \$20.000        | 941         | 941              | 100%       |
| BOILER PLANT BUILDING                       | 1929             | + -,            | 4,517       | 1,110            |            |
| CENTRAL CAFETERIA                           | 1964             |                 |             | 9,323            |            |
| CENTRAL PLANT                               | 1996             |                 |             | 70               |            |
| CHAMBERS LIBRARY                            | 1966             |                 |             | 210,661          | 75%        |
| CLUB HOUSE                                  | 1998             |                 |             | 2,047            |            |
| DEPARTMENT OF STUDENT HOUSING               | 1953             |                 |             | 2,155            |            |
| FACILITIES MANAGEMENT                       | 1968             |                 |             | 28,400           |            |
| LILLARD ADMINISTRATION BUILDING             | 1962             |                 |             | 25,733           |            |
| MITCHELL HALL                               | 1926, 1997       |                 |             | 16,993           |            |
| PRESIDENTS HOUSE #607                       | ,                | ,,              | -,          | -,               |            |
| PRESIDENTS RESIDENCE #609                   |                  |                 | 8,698       |                  |            |
| PRESIDENT'S OLD HOUSE ANNEX                 | 1960             | \$50,000        |             | 1,573            | 76%        |
| PUBLIC SAFETY BUILDING                      | 1952             |                 |             | 1,438            |            |
| SCENE SHOP                                  | 1950             |                 |             | 4,003            |            |
| STEPHENSON PARK THEATER                     | 2001             | \$300,000       | 15,659      | 15,659           |            |
| TOWER BUILDING                              | 1965             | \$2,003         | 312         | 39               | 13%        |
| TRANSMITTER, RADIO SHACK                    | 1989             | \$26,989        | 400         | 320              | 80%        |
| UNIVERSITY CENTER                           | 1965, 1997       |                 | 266,371     | 163,306          |            |
| UNIVERSITY HOUSE                            | 1912             |                 | 2,950       | 1,803            | 61%        |
| WANTLAND STADIUM                            | 1963             |                 | 9,850       | 4,256            | 43%        |
| WELLNESS CENTER                             | 2002             | \$9,000,000     | 112,783     | 55,492           | 49%        |
| Y CHAPEL                                    | 1949             | \$38,409        | 1,946       | 1,475            | 76%        |
| Total                                       |                  | \$34,591,476    | 863,641     | 546,797          | 63%        |
|   |                  |                 |             |                  |            |
| Student Housing                             |                  |                 |             |                  |            |
| BRONCHO APARTMENTS (4)                      | 1993             | \$20,000        | 5,384       | 5,384            | 100%       |
| CENTRAL PLAZA                               | 2005             |                 | 99,870      | 97,743           |            |
| MURDAUGH HALL                               | 1937             | + , -           | 80,574      | 54,581           | 68%        |
| UNIVERSITY COMMONS BLDG 1                   | 1998             |                 | •           | 58,715           |            |
| UNIVERSITY COMMONS BLDG 2                   | 1998             |                 |             | 58,565           |            |
| UNIVERSITY COMMONS BLDG 3                   | 1998             |                 | •           | 58,865           |            |
| UNIVERSITY SUITES                           | 2001             | \$10,500,000    |             | 60,281           | 77%        |
| WEST HALL                                   | 1961             | \$1,530,112     |             | 69,001           | 84%        |
| Total                                       |                  | \$14,038,063    | 538,208     | 463,135          | 86%        |
| Grand Total                                 |                  | \$77,263,387    | 2,228,661   | 1,500,452        | 67%        |

### **Academic Facility Analysis by Room Usage**

|                |           |         |         |         |         | Percent  |
|----------------|-----------|---------|---------|---------|---------|----------|
| Use            | 1999-2000 | 2004-05 | 2006-07 | 2007-08 | 2008-09 | of Total |
| Classroom      | 144       | 146     | 133     | 140     | 157     | 47.9%    |
| Seminar/Spec   | 5         | 5       | 11      | 4       | 6       | 1.8%     |
| Lecture        | 3         | 3       | 4       | 4       | 3       | 0.9%     |
| Laboratories   | 62        | 61      | 46      | 49      | 68      | 20.7%    |
| Special Labs   | 63        | 63      | 52      | 54      | 59      | 18.0%    |
| Ind Study Labs | 21        | 21      | 14      | 14      | 2       | 0.6%     |
| Research       | 3         | 3       | 13      | 11      | 8       | 2.4%     |
| Special Use    | 14        | 14      | 8       | 8       | 25      | 7.6%     |
| Total          | 315       | 316     | 281     | 284     | 328     | 100.0%   |



### **Academic Rooms by Student Capacity**

|                       |           |         |         |         |         | Percent  |
|-----------------------|-----------|---------|---------|---------|---------|----------|
| <b>Capacity Range</b> | 1999-2000 | 2004-05 | 2006-07 | 2007-08 | 2008-09 | of Total |
| 0-9                   | 104       | 106     | 99      | 90      | 99      | 30.2%    |
| 10-19                 | 23        | 24      | 10      | 11      | 22      | 6.7%     |
| 20-29                 | 18        | 18      | 14      | 22      | 18      | 5.5%     |
| 30-39                 | 39        | 45      | 53      | 72      | 64      | 19.5%    |
| 40-49                 | 84        | 89      | 81      | 71      | 88      | 26.8%    |
| 50-59                 | 24        | 17      | 4       | 6       | 6       | 1.8%     |
| 60-69                 | 11        | 6       | 9       | 2       | 10      | 3.0%     |
| 70-79                 | 3         | 1       | 2       | 0       | 8       | 2.4%     |
| 80-89                 | 2         | 2       | 1       | 1       | 3       | 0.9%     |
| 90-99                 | 3         | 6       | 3       | 6       | 3       | 0.9%     |
| 100-up                | 4         | 2       | 5       | 3       | 7       | 2.1%     |
| Total                 | 315       | 316     | 281     | 284     | 328     | 100.0%   |

Source: Facility Inventory

|   | 2000        | 2002        | 2004        | 2006        | 2008        |
|---|-------------|-------------|-------------|-------------|-------------|
| Total Operating Expenditure             | \$2,738,612 | \$2,750,989 | \$3,009,984 | \$3,500,997 | \$3,885,027 |
| General Circulation Transactions        | 128,762     | 58,570      | 58,008**    | 51,426      | 73,410      |
| Gate Count (per week)                   | 13,815      | 16,513      | 19,304      | 16,685      | 19,131      |
| Public Service Hours (per week)         | 87.5        | 99.0        | 99.0        | 99.0        | 99.0        |
| Books, Serial Backfiles and Other Paper |             |             |             |             |             |
| Materials (includes Gov't Documents)    | 438,975     | 460,910     | 470,409**   | 396,916     | 514,007     |
| E-books*                                |             |             | 22,817      | 28,546      | 29,159      |
| Microforms                              | 650,813     | 865,235     | 563,559     | 576,390     | 584,995     |
| Audiovisual Materials*                  |             |             | 53,981      | 52,020      | 28,073      |
| Current Serial Subscriptions            | 5,244       | 4,347       | 3,130       | 22,555      | 29,089      |
| Electronic Reference Sources and        |             |             |             |             |             |
| Aggregation Services*                   |             |             | 96          | 120         | 125         |
| Interlibrary Loans Provided             | 6,581       | 10,723      | 6,188       | 8,121       | 6,665       |
| Interlibrary Loans Received             | 7,117       | 6,568       | 8,260       | 21,987      | 17,836      |

<sup>\*</sup> Substantial changes in the survey design occurred for the 2006 collection. These items were not collected, or were collected in a different format, prior to this survey.

The IPEDS Library Survey is conducted every other year.

Source: IPEDS Academic Libraries

<sup>\*\*</sup> These items have been updated from previous surveys due to the nature of the changes in the 2006 survey.

# DISTANCE / OFF-CAMPUS ENROLLMENT

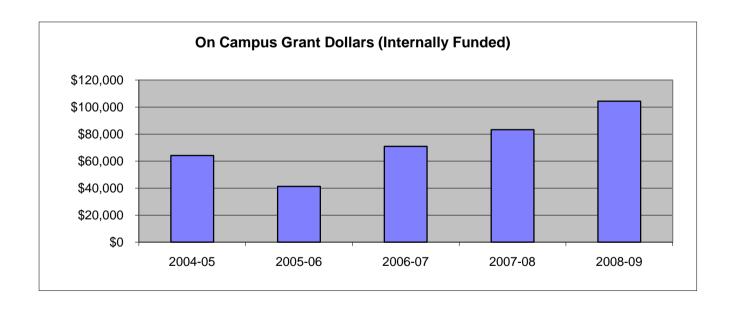
|                                | Sum - Spr<br>2004-05 | Sum - Spr<br>2005-06 | Sum - Spr<br>2006-07 | Sum - Spr<br>2007-08 | Sum - Spr<br>2008-09 |
|--------------------------------|----------------------|----------------------|----------------------|----------------------|----------------------|
| DEGREE SITES                   |                      |                      |                      |                      |                      |
| UCO at Rose State              |                      |                      |                      |                      |                      |
| Courses Offered                | 12                   | 9                    | 16                   | 37                   | 45                   |
| Hours Offered                  | 35                   | 27                   | 47                   | 106                  | 126                  |
| Enrollment                     | 219                  | 169                  | 324                  | 704                  | 793                  |
| Credit Hours Produced          | 654                  | 507                  | 967                  | 1,963                | 2,168                |
| INTEGRIS Health                |                      |                      |                      |                      |                      |
| Courses Offered                | na                   | na                   | 6                    | 8                    | 7                    |
| Hours Offered                  | na                   | na                   | 20                   | 26                   | 24                   |
| Enrollment                     | na                   | na                   | 55                   | 123                  | 110                  |
| Credit Hours Produced          | na                   | na                   | 198                  | 402                  | 365                  |
| <b>DISTANCE / OFF-CAMPUS S</b> | SITES                |                      |                      |                      |                      |
| <b>Downtown Consortium</b>     |                      |                      |                      |                      |                      |
| Courses Offered                | 20                   | 19                   | 20                   | 19                   | 21                   |
| Hours Offered                  |                      | 57                   | 60                   | 56                   | 62                   |
| Enrollment                     | 252                  | 225                  | 167                  | 180                  | 231                  |
| Credit Hours Produced          | 756                  | 675                  | 501                  | 523                  | 674                  |
| Interactive Video              |                      |                      |                      |                      |                      |
| Courses Offered                | 12                   | 12                   | 13                   | 13                   | 24                   |
| Hours Offered                  | 36                   | 36                   | 39                   | 39                   | 65                   |
| Enrollment                     | 151                  | 131                  | 84                   | 94                   | 247                  |
| Credit Hours Produced          | 453                  | 393                  | 252                  | 282                  | 610                  |
| OKC Community College          |                      |                      |                      |                      |                      |
| Courses Offered                | 3                    | 3                    | 2                    | 2                    | 5                    |
| Hours Offered                  | 9                    | 9                    | 6                    | 6                    | 15                   |
| Enrollment                     | 46                   | 70                   | 46                   | 42                   | 117                  |
| Credit Hours Produced          | 138                  | 210                  | 138                  | 126                  | 351                  |
| WWW / Internet                 |                      |                      |                      |                      |                      |
| Courses Offered                | 98                   | 116                  | 147                  | 216                  | 272                  |
| Hours Offered                  | 288                  | 342                  | 426                  | 639                  | 804                  |
| Enrollment                     | 1,748                | 2,204                | 2,750                | 4,467                | 5,516                |
| Credit Hours Produced          | 5,018                | 6,423                | 7,979                | 13,245               | 16,335               |
| Other Off-Campus               |                      |                      |                      |                      |                      |
| Courses Offered                | 21                   | 22                   | 22                   | 37                   | 52                   |
| Hours Offered                  | 63                   | 62                   | 64                   | 91                   | 155                  |
| Enrollment                     |                      | 174                  | 251                  | 526                  | 758                  |
| Credit Hours Produced          | 905                  | 502                  | 729                  | 1,534                | 2,048                |
| Grand Total                    |                      |                      |                      |                      |                      |
| Courses Offered                |                      | 181                  | 226                  | 332                  | 426                  |
| Hours Offered                  |                      | 533                  | 662                  | 963                  | 1,251                |
| Enrollment                     | · /                  | 2,973                | 3,677                | 6,136                | 7,772                |
| Credit Hours Produced          | 7,924                | 8,710                | 10,764               | 18,075               | 22,551               |

### **On Campus Grants (Internally Funded)**

| College                          | 2004-05  | 2005-06  | 2006-07  | 2007-08  | 2008-09   |
|----------------------------------|----------|----------|----------|----------|-----------|
| Arts, Media & Design             | \$11,660 | \$3,186  | \$0      | \$8,894  | \$9,000   |
| Business Administration          | \$0      | \$0      | \$0      | \$0      | \$4,629   |
| Education & Professional Studies | \$12,268 | \$0      | \$16,848 | \$575    | \$31,096  |
| Liberal Arts                     | \$4,500  | \$5,300  | \$0      | \$6,875  | \$23,342  |
| Mathematics & Science            | \$35,705 | \$32,847 | \$54,043 | \$66,932 | \$36,384  |
| Total                            | \$64,133 | \$41,333 | \$70,891 | \$83,276 | \$104,451 |

### **On Campus Grants - Faculty Participation**

| College                          | 2004-05 | 2005-06 | 2006-07 | 2007-08 | 2008-09 |
|----------------------------------|---------|---------|---------|---------|---------|
| Arts, Media & Design             | 2       | 2       | 0       | 2       | 2       |
| Business Administration          | 0       | 0       | 0       | 0       | 1       |
| Education & Professional Studies | 2       | 0       | 3       | 1       | 6       |
| Liberal Arts                     | 3       | 3       | 0       | 1       | 4       |
| Mathematics & Science            | 7       | 7       | 13      | 15      | 9       |
| Total                            | 14      | 12      | 16      | 19      | 22      |



117

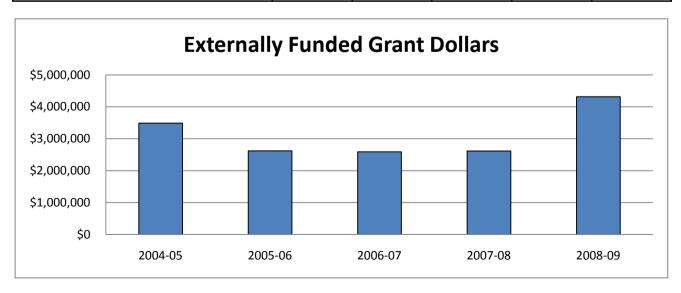
Source: Controller, Faculty Research

### **Externally Funded Grants**

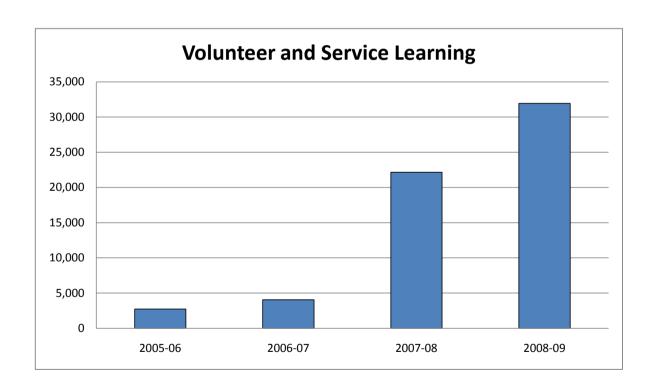
|  | 2004-05     | 2005-06     | 2006-07     | 2007-08     | 2008-09     |
|--|-------------|-------------|-------------|-------------|-------------|
| Direct UCO Grants                      |             |             |             |             |             |
| Arts, Media & Design                   | \$0         | \$0         | \$111,977   | \$0         | \$94,112    |
| Business Administration                | \$213,422   | \$6,720     | \$173,018   | \$151,507   | \$182,131   |
| Education & Professional Studies       | \$817,234   | \$167,278   | \$112,533   | \$348,759   | \$380,476   |
| Liberal Arts                           | \$132,127   | \$152,000   | \$0         | \$0         | \$17,000    |
| Mathematics & Science                  | \$461,173   | \$792,206   | \$900,565   | \$801,668   | \$1,517,260 |
| Office of Research and Grants          | \$1,552,240 | \$811,100   | \$860,384   | \$746,207   | \$1,215,747 |
| Ctr for Professional and Distance Educ | \$165,409   | \$178,350   | \$0         | \$0         | \$0         |
| Forensic Science Institute             | na          | na          | na          | \$233,825   | \$483,825   |
| Other Areas                            | \$145,144   | \$511,581   | \$432,896   | \$335,233   | \$427,558   |
| Total                                  | \$3,486,749 | \$2,619,235 | \$2,591,373 | \$2,617,199 | \$4,318,109 |
| Grants Passing Through UCO Foundation  |             |             |             |             |             |
| Academic Affairs                       | na          | na          | na          | \$0         | \$100,000   |
| Arts, Media & Design                   | na          | na          | na          | \$785,000   | \$0         |
| Education & Professional Studies       | na          | na          | na          | \$0         | \$8,784     |
| Mathematics & Science                  | na          | na          | na          | \$26,190    | \$12,680    |
| Forensic Science Institute             | na          | na          | na          | \$0         | \$100,000   |
| Administration & Finance               | na          | na          | na          | \$96,470    | \$96,470    |
| Total                                  | na          | na          | na          | \$907,660   | \$317,934   |
| Grand Total                            | \$0         | \$0         | \$0         | \$3,524,859 | \$4,636,043 |

**Externally Funded Grants - Faculty Participation** 

|  | 2004-05 | 2005-06 | 2006-07 | 2007-08 | 2008-09 |
|--|---------|---------|---------|---------|---------|
| Arts, Media & Design                   | 0       | 0       | 8       | 2       | 1       |
| Business Administration                | 0       | 1       | 0       | 0       | 0       |
| Education & Professional Studies       | 15      | 10      | 9       | 21      | 14      |
| Liberal Arts                           | 3       | 1       | 0       | 0       | 13      |
| Mathematics & Science                  | 22      | 20      | 26      | 30      | 29      |
| Office of Research and Grants          | 42      | 10      | 7       | 26      | 26      |
| Ctr for Professional and Distance Educ | 0       | 2       | 0       | 0       | 0       |
| Forensic Science Institute             | na      | na      | na      | 0       | 1       |
| Other Areas                            | 1       | 4       | 1       | 6       | 1       |
| Grants Passing Through UCO Foundation  | na      | na      | na      | na      | 11      |
| Total                                  | 83      | 48      | 51      | 85      | 96      |



|                               | 2005-      | 06    | 2006-07    |       | 2007-08    |        | 2007-08    |        | 2008- | 09 |
|-------------------------------|------------|-------|------------|-------|------------|--------|------------|--------|-------|----|
|                               | Volunteers | Total | Volunteers | Total | Volunteers | Total  | Volunteers | Total  |       |    |
| Signature Events              | Volunteers | Hours | Volunteers | Hours | Volunteers | Hours  | Volunteers | Hours  |       |    |
| The Broncho Difference        | na         | na    | na         | na    | 125        | 375    | 170        | 510    |       |    |
| 9-11 Service Project          | 98         | 294   | 105        | 315   | 100        | 300    | 115        | 345    |       |    |
| Poverty Awareness Week        | 100        | 300   | 126        | 378   | 280        | 2,800  | 226        | 2,260  |       |    |
| MLK Day of Service            | 22         | 66    | 20         | 80    | 35         | 140    | 49         | 147    |       |    |
| Alternative Spring Break      | 18         | 720   | 12         | 1,728 | 16         | 1,370  | 12         | 1,500  |       |    |
| The Big Event                 | 450        | 1,350 | 311        | 1,555 | 485        | 1,940  | 362        | 1,448  |       |    |
| Total                         |            | 2,730 |            | 4,056 |            | 6,925  |            | 6,210  |       |    |
| Student Service Hours - Other |            | na    |            | na    |            | 13,574 |            | 23,670 |       |    |
| Faculty/Staff Service Hours   |            | na    |            | na    |            | 1,665  |            | 2,074  |       |    |
| Grand Total                   |            | 2,730 |            | 4,056 |            | 22,164 |            | 31,954 |       |    |



|  | Accreditation Agency   | Unit Accredited  |
|--|--|--|
|  | Higher Learning Commission (HLC)                                 | UCO - All  |
| University                               | State Accrediting Agency (SAA)                                   | Veterans   |
| College of Arts,                         | Council for Interior Design Accreditation (CIDA)                 | Design   |
| Media, and Design                        | National Association of Schools of Music (NASM)                  | Music  |
| College of Business                      | Association of Collegiate Business Schools & Programs (ACBSP)    | College of Business<br>Administration                                    |
| Administration                           | Professional Golf Association of America (PGA)                   | Professional Golf<br>Management  |
|  | American Dietetic Association (ADA)                              | Nutrition and Food<br>Management   |
|  | American Speech-Language-Hearing Association (ASHA)              | Speech/Language Pathology  |
| College of<br>Education and              | National Association for the Education of Young Children (NAEYC) | Child Study Center   |
| Professional<br>Studies                  | National Council for Accreditation of Teacher Education (NCATE)  | College of Education and<br>Professional Studies                         |
|  | National Council on Family Relations                             | Family Life Education<br>Program   |
|  | Oklahoma Commission for Teacher Preparation                      | College of Education and<br>Professional Studies                         |
|  | American Board of Funeral Service Education (ABFSE)              | Funeral Service  |
|  | American Chemical Society (ACS)                                  | Chemistry  |
| College of<br>Mathematics and<br>Science | Accreditation Board for Engineering and Technology (ABET)        | Computer Science (BS),<br>Engineering Physics,<br>Biomedical Engineering |
|  | National League for Nursing Accrediting Commission (NLNAC)       | Nursing  |
|  | Oklahoma Board of Nursing (OBN)                                  | Nursing  |
| Student Affairs                          | International Association of Counseling Services                 | Student Counseling Center  |

Source: Accreditation Survey

# STATE SYSTEM

| Enrollment at Oklahoma Institutions                 | 122 |
|---|-----|
| First Time Freshmen Enrollment                      | 123 |
| State Appropriations                                | 124 |
| Administrative Cost Percentages                     | 125 |
| Student Percentage of E&G Budget                    | 126 |
| State Appropriations per FTE Student by Institution | 127 |

### STUDENT ENROLLMENT AT OKLAHOMA INSTITUTIONS

|                      | Fall Headcount |        |        |        |        |  |  |
|----------------------|----------------|--------|--------|--------|--------|--|--|
|                      | 2005           | 2006   | 2007   | 2008   | 2009   |  |  |
| OU-Main Campus       | 26,473         | 25,521 | 25,704 | 25,680 | 26,103 |  |  |
| OSU-Main Campus      | 23,165         | 22,999 | 22,693 | 22,449 | 22,516 |  |  |
| Total Comprehensives | 49,638         | 48,520 | 48,397 | 48,129 | 48,619 |  |  |
| UCO                  | 15,953         | 15,723 | 15,753 | 15,724 | 16,092 |  |  |
| ECU                  | 4,571          | 4,506  | 4,479  | 4,360  | 4,605  |  |  |
| NSU                  | 9,702          | 9,538  | 9,261  | 8,833  | 9,318  |  |  |
| NWOSU                | 2,078          | 2,010  | 2,052  | 2,097  | 2,237  |  |  |
| SEOSU                | 4,075          | 3,872  | 4,002  | 3,889  | 4,229  |  |  |
| SWOSU                | 5,202          | 5,260  | 5,103  | 4,945  | 5,127  |  |  |
| CAMERON              | 5,780          | 5,589  | 5,366  | 5,341  | 6,064  |  |  |
| LANGSTON             | 3,130          | 2,944  | 2,975  | 3,009  | 3,063  |  |  |
| PANHANDLE            | 1,144          | 1,136  | 1,152  | 1,226  | 1,267  |  |  |
| ROGERS ST            | 3,884          | 4,039  | 4,014  | 3,979  | 4,224  |  |  |
| USAO                 | 1,449          | 1,507  | 1,268  | 1,167  | 1,096  |  |  |
| Total Regionals      | 56,968         | 56,124 | 55,425 | 54,570 | 57,322 |  |  |

|                      |        | Fall FTE* |        |        |        |  |  |  |
|----------------------|--------|-----------|--------|--------|--------|--|--|--|
|                      | 2005   | 2006      | 2007   | 2008   | 2009   |  |  |  |
| OU-Main Campus       | 21,394 | 22,076    | 20,700 | 20,602 | 20,849 |  |  |  |
| OSU-Main Campus      | 19,387 | 19,192    | 18,860 | 18,472 | 18,394 |  |  |  |
| Total Comprehensives | 40,781 | 41,268    | 39,560 | 39,074 | 39,243 |  |  |  |
| UCO                  | 12,297 | 12,021    | 11,956 | 11,823 | 12,176 |  |  |  |
| ECU                  | 3,604  | 3,548     | 3,540  | 3,457  | 3,630  |  |  |  |
| NSU                  | 7,698  | 7,582     | 7,339  | 6,949  | 7,277  |  |  |  |
| NWOSU                | 1,670  | 1,590     | 1,624  | 1,665  | 1,802  |  |  |  |
| SEOSU                | 3,315  | 3,108     | 3,168  | 3,103  | 3,349  |  |  |  |
| SWOSU                | 4,499  | 4,482     | 4,360  | 4,233  | 4,353  |  |  |  |
| CAMERON              | 4,101  | 4,003     | 3,870  | 3,835  | 4,373  |  |  |  |
| LANGSTON             | 2,551  | 2,355     | 2,440  | 2,410  | 2,414  |  |  |  |
| PANHANDLE            | 1,022  | 1,013     | 1,041  | 1,095  | 1,154  |  |  |  |
| ROGERS ST            | 2,648  | 2,694     | 2,796  | 2,809  | 3,044  |  |  |  |
| USAO                 | 1,089  | 1,068     | 995    | 952    | 936    |  |  |  |
| Total Regionals      | 44,494 | 43,464    | 43,129 | 42,331 | 44,508 |  |  |  |

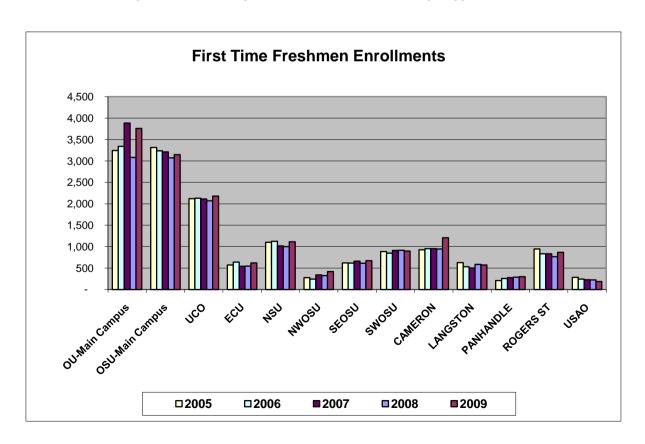
<sup>\*</sup>Excludes concurrent high school enrollments as per the definition of standards in federal reporting procedures.

#### FIRST TIME FRESHMEN ENROLLMENT AT OKLAHOMA INSTITUTIONS

UNIVERSITY OF CENTRAL OKLAHOMA

|                      | F     |       |       |       |       |
|----------------------|-------|-------|-------|-------|-------|
|                      | 2005  | 2006  | 2007  | 2008  | 2009  |
| OU-Main Campus       | 3,245 | 3,342 | 3,883 | 3,083 | 3,760 |
| OSU-Main Campus      | 3,315 | 3,236 | 3,209 | 3,073 | 3,148 |
| Total Comprehensives | 6,560 | 6,578 | 7,092 | 6,156 | 6,908 |
| UCO                  | 2,119 | 2,129 | 2,112 | 2,070 | 2,180 |
| ECU                  | 572   | 639   | 541   | 544   | 618   |
| NSU                  | 1,102 | 1,125 | 1,017 | 999   | 1,114 |
| NWOSU                | 274   | 242   | 338   | 323   | 416   |
| SEOSU                | 619   | 616   | 662   | 612   | 672   |
| SWOSU                | 885   | 848   | 909   | 916   | 894   |
| CAMERON              | 926   | 953   | 953   | 943   | 1206  |
| LANGSTON             | 628   | 530   | 499   | 587   | 570   |
| PANHANDLE            | 207   | 255   | 275   | 288   | 298   |
| ROGERS ST            | 946   | 832   | 831   | 765   | 866   |
| USAO                 | 282   | 243   | 225   | 224   | 187   |
| Total Regionals      | 8,560 | 8,412 | 8,362 | 8,271 | 9,021 |

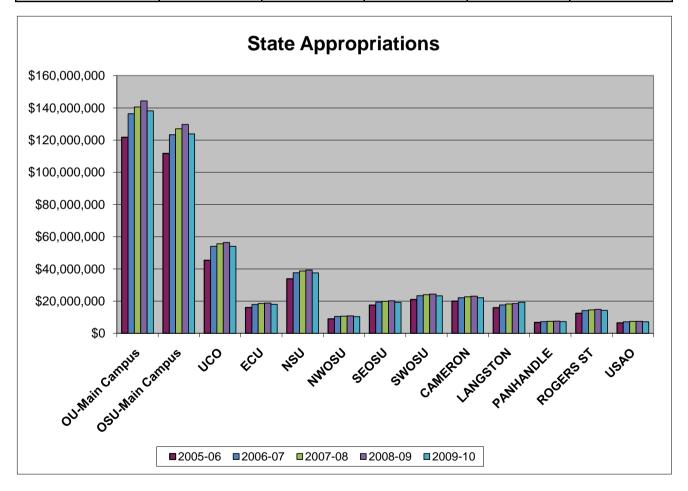
<sup>\*</sup> Excludes concurrent high school enrollments as per the definition of standards in federal reporting procedures.



123

Source: OSRHE Preliminary Enrollment

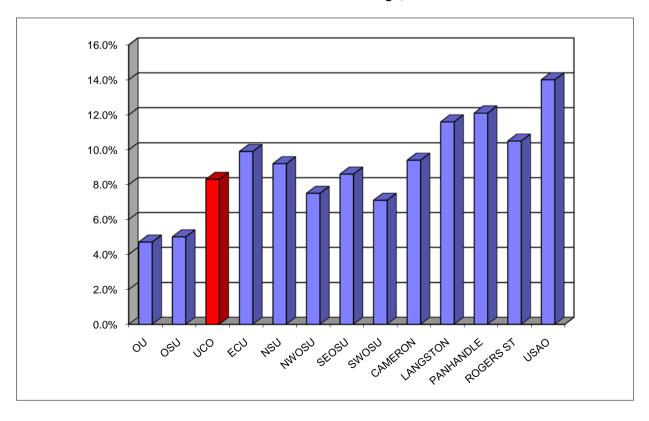
| Institution            | 2005-06       | 2006-07       | 2007-08       | 2008-09       | 2009-10       |
|------------------------|---------------|---------------|---------------|---------------|---------------|
| OU-Main Campus         | \$121,729,431 | \$136,330,363 | \$136,330,363 | \$140,545,262 | \$138,196,782 |
| OSU-Main Campus        | \$111,705,323 | \$123,311,554 | \$123,311,554 | \$127,012,514 | \$123,808,252 |
| Comprehensives         | \$233,434,754 | \$259,641,917 | \$259,641,917 | \$267,557,776 | \$262,005,034 |
| UCO                    | \$45,408,297  | \$53,998,305  | \$53,998,305  | \$55,620,342  | \$54,052,605  |
| ECU                    | \$16,099,161  | \$17,938,197  | \$17,938,197  | \$18,496,985  | \$17,992,303  |
| NSU                    | \$33,813,528  | \$37,671,715  | \$37,671,715  | \$38,697,166  | \$37,501,199  |
| NWOSU                  | \$8,959,681   | \$10,445,294  | \$10,445,294  | \$10,686,357  | \$10,416,110  |
| SEOSU                  | \$17,502,471  | \$19,476,194  | \$19,476,194  | \$19,964,796  | \$19,252,364  |
| SWOSU                  | \$21,019,467  | \$23,379,896  | \$23,379,896  | \$23,992,509  | \$23,297,756  |
| CAMERON                | \$19,998,001  | \$22,123,506  | \$22,123,506  | \$22,717,388  | \$22,134,416  |
| LANGSTON               | \$15,983,330  | \$17,690,182  | \$17,690,182  | \$18,238,172  | \$19,302,824  |
| PANHANDLE              | \$6,772,989   | \$7,348,445   | \$7,348,445   | \$7,503,419   | \$7,278,860   |
| ROGERS ST              | \$12,452,785  | \$14,135,323  | \$14,135,323  | \$14,591,532  | \$14,276,551  |
| USAO                   | \$6,460,350   | \$7,157,424   | \$7,157,424   | \$7,373,773   | \$7,171,229   |
| Four Year Institutions | \$204,470,060 | \$231,364,481 | \$231,364,481 | \$237,882,439 | \$232,676,217 |



|             | Inst. Support   Inst. Support |         | Inst. Support | Inst. Support | Inst. Support | FY 10* |
|-------------|-------------------------------|---------|---------------|---------------|---------------|--------|
| Institution | % FY 06                       | % FY 07 | % FY 08       | % FY 09       | % FY 10       | Cap    |
| OU          | 4.7%                          | 4.7%    | 4.7%          | 4.7%          | 4.7%          | 10.0%  |
| OSU         | 5.4%                          | 5.5%    | 5.6%          | 5.5%          | 5.0%          | 10.0%  |
| UCO         | 8.9%                          | 9.0%    | 8.4%          | 8.4%          | 8.3%          | 13.0%  |
| ECU         | 9.4%                          | 10.8%   | 10.1%         | 9.9%          | 9.9%          | 13.0%  |
| NSU         | 8.6%                          | 9.1%    | 9.1%          | 8.8%          | 9.2%          | 13.0%  |
| NWOSU       | 8.4%                          | 8.1%    | 7.9%          | 7.7%          | 7.5%          | 16.0%  |
| SEOSU       | 8.3%                          | 8.1%    | 7.9%          | 8.5%          | 8.6%          | 13.0%  |
| SWOSU       | 6.5%                          | 6.8%    | 6.6%          | 6.9%          | 7.1%          | 13.0%  |
| CAMERON     | 9.4%                          | 8.7%    | 9.1%          | 9.4%          | 9.4%          | 13.0%  |
| LANGSTON    | 14.5%                         | 14.1%   | 12.0%         | 12.1%         | 11.6%         | 16.0%  |
| PANHANDLE   | 11.0%                         | 11.9%   | 12.3%         | 12.2%         | 12.1%         | 16.0%  |
| ROGERS ST   | 11.8%                         | 10.9%   | 11.4%         | 10.6%         | 10.5%         | 16.0%  |
| USAO        | 12.9%                         | 14.6%   | 14.6%         | 14.4%         | 14.0%         | 16.0%  |

<sup>\*</sup> Cap has changed over the years and is different for each tier.

### Administrative Costs Percentage, FY 2010



Source: OSRHE ENG Budget S/A

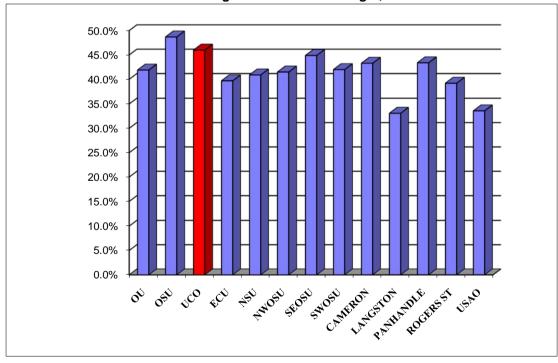
### STUDENT PERCENTAGE OF E & G BUDGET

### UNIVERSITY OF CENTRAL OKLAHOMA

|                    | FY*   | FY    | FY    | FY    | FY    |
|--------------------|-------|-------|-------|-------|-------|
| Institution        | 03-04 | 04-05 | 05-06 | 06-07 | 07-08 |
| OU                 | 39.1% | 40.9% | 41.7% | 39.0% | 41.9% |
| OSU                | 40.1% | 44.0% | 45.3% | 44.7% | 48.7% |
| UCO                | 43.2% | 47.2% | 49.0% | 45.2% | 46.0% |
| ECU                | 36.6% | 39.9% | 39.7% | 37.6% | 39.7% |
| NSU                | 39.4% | 41.1% | 41.2% | 39.4% | 40.9% |
| NWOSU              | 39.7% | 42.4% | 42.6% | 40.0% | 41.5% |
| SEOSU              | 41.4% | 43.0% | 41.4% | 42.3% | 44.9% |
| SWOSU              | 40.8% | 41.9% | 41.7% | 42.3% | 42.0% |
| CAMERON            | 41.2% | 44.5% | 44.2% | 43.4% | 43.3% |
| LANGSTON           | 33.0% | 35.0% | 36.7% | 39.1% | 33.1% |
| PANHANDLE          | 39.8% | 43.4% | 41.9% | 33.3% | 43.4% |
| ROGERS ST          | 36.1% | 38.0% | 38.9% | 38.0% | 39.2% |
| USAO               | 32.7% | 33.7% | 33.1% | 40.0% | 33.6% |
| Comprehensives     | 39.5% | 42.3% | 43.2% | 41.6% | 44.9% |
| Regionals          | 39.8% | 42.4% | 42.8% | 41.5% | 42.1% |
| Next Highest Inst. | 41.4% | 44.5% | 45.3% | 44.7% | 48.7% |
| UCO                | 43.2% | 47.2% | 49.0% | 45.2% | 46.0% |

<sup>\*</sup>Last year before a change in methodology.

#### Student Percentage of Total E & G Budget, FY 2007-08



# STATE APPROPRIATIONS PER FTE STUDENT BY INSTITUTION

# UNIVERSITY OF CENTRAL OKLAHOMA

|                      | State Approp. per FTE Student |          | State Approp.   |          | State Approp.   |          | State Approp.   |          | State Approp.   |          |
|----------------------|-------------------------------|----------|-----------------|----------|-----------------|----------|-----------------|----------|-----------------|----------|
|                      |                               |          | per FTE Student |          |
|                      | 2003-04                       |          | 2004-05         |          | 2005-06         |          | 2006-07         |          | 2007-08         |          |
| OU                   | \$                            | 5,092.62 | \$              | 5,161.68 | \$              | 5,671.43 | \$              | 6,542.11 | \$              | 6,625.29 |
| OSU                  | \$                            | 5,570.73 | \$              | 5,719.69 | \$              | 5,978.66 | \$              | 6,652.39 | \$              | 7,101.66 |
| Comprehensives:      | \$                            | 5,310.52 | \$              | 5,413.41 | \$              | 5,812.51 | \$              | 6,593.25 | \$              | 6,844.14 |
|                      |                               |          |                 |          |                 |          |                 |          |                 |          |
| UCO                  | \$                            | 3,631.18 | \$              | 3,497.86 | \$              | 3,702.18 | \$              | 4,546.77 | \$              | 5,026.02 |
| ECU                  | \$                            | 3,959.54 | \$              | 3,839.62 | \$              | 4,155.82 | \$              | 4,693.02 | \$              | 4,948.44 |
| NSU                  | \$                            | 3,961.87 | \$              | 4,030.13 | \$              | 4,349.26 | \$              | 4,862.71 | \$              | 5,292.84 |
| NWOSU                | \$                            | 4,630.20 | \$              | 4,595.89 | \$              | 4,995.68 | \$              | 6,123.49 | \$              | 6,383.25 |
| SEOSU                | \$                            | 4,319.90 | \$              | 4,389.52 | \$              | 5,424.85 | \$              | 5,933.21 | \$              | 6,117.19 |
| SWOSU                | \$                            | 4,036.86 | \$              | 4,067.89 | \$              | 4,533.59 | \$              | 5,038.79 | \$              | 5,393.53 |
| CAMERON              | \$                            | 4,164.00 | \$              | 3,997.54 | \$              | 4,457.87 | \$              | 5,005.39 | \$              | 5,425.95 |
| LANGSTON             | \$                            | 5,868.93 | \$              | 5,743.14 | \$              | 6,084.05 | \$              | 7,183.28 | \$              | 8,035.89 |
| PANHANDLE            | \$                            | 6,056.54 | \$              | 5,616.01 | \$              | 6,554.96 | \$              | 7,129.32 | \$              | 7,118.99 |
| ROGERS ST            | \$                            | 4,375.00 | \$              | 4,243.66 | \$              | 4,524.99 | \$              | 5,192.21 | \$              | 5,301.28 |
| USAO                 | \$                            | 5,241.96 | \$              | 5,358.80 | \$              | 5,770.56 | \$              | 6,377.10 | \$              | 7,204.30 |
| 4-year Universities: | \$                            | 4,171.76 | \$              | 4,104.16 | \$              | 4,488.69 | \$              | 5,161.89 | \$              | 5,570.43 |
|                      |                               |          |                 |          |                 |          |                 |          |                 |          |
| CASC                 | \$                            | 2,501.03 | \$              | 2,350.80 | \$              | 2,730.44 | \$              | 3,458.86 | \$              | 3,917.13 |
| CONNORS              | \$                            | 3,128.35 | \$              | 3,242.94 | \$              | 3,620.89 | \$              | 4,293.13 | \$              | 4,454.41 |
| EASTERN              | \$                            | 3,725.53 | \$              | 3,556.40 | \$              | 4,713.31 | \$              | 4,972.85 | \$              | 5,406.46 |
| MURRAY               | \$                            | 2,800.15 | \$              | 2,798.35 | \$              | 2,909.74 | \$              | 3,525.51 | \$              | 3,597.00 |
| NEOAMC               | \$                            | 4,626.36 | \$              | 4,775.73 | \$              | 5,079.05 | \$              | 5,793.79 | \$              | 6,237.87 |
| NOC                  | \$                            | 2,470.28 | \$              | 2,255.91 | \$              | 2,302.90 | \$              | 2,826.57 | \$              | 3,125.12 |
| REDLANDS             | \$                            | 2,636.83 | \$              | 2,707.10 | \$              | 3,121.42 | \$              | 3,828.71 | \$              | 3,993.97 |
| SEMINOLE             | \$                            | 2,735.00 | \$              | 2,835.39 | \$              | 3,303.54 | \$              | 4,170.26 | \$              | 4,370.76 |
| WOSC                 | \$                            | 2,972.31 | \$              | 3,113.79 | \$              | 3,504.47 | \$              | 4,294.03 | \$              | 4,499.59 |
| OCCC                 | \$                            | 2,146.52 | \$              | 2,110.39 | \$              | 2,388.87 | \$              | 3,130.29 | \$              | 3,266.41 |
| ROSE                 | \$                            | 3,364.80 | \$              | 3,693.99 | \$              | 3,874.42 | \$              | 4,347.49 | \$              | 4,720.01 |
| TCC                  | \$                            | 2,671.28 | \$              | 2,638.04 | \$              | 2,922.02 | \$              | 3,398.18 | \$              | 3,456.41 |
| 2-Year Colleges:     | \$                            | 2,798.59 | \$              | 2,796.58 | \$              | 3,084.62 | \$              | 3,677.84 | \$              | 3,868.58 |
|                      |                               |          |                 |          |                 |          |                 |          |                 |          |
| All Institutions:    | \$                            | 4,119.63 | \$              | 4,120.28 | \$              | 4,481.04 | \$              | 5,157.82 | \$              | 5,438.97 |

Source: OSRHE Current Oper Inc Exp; Table 4

#### **MATERIALS AND REFERENCES**

UCO is required to provide a number of reports to the Federal government. Some materials or references in the UCO Factbook related to Federal information are:

IPEDS Integrated Postsecondary Education Data System

CIP Classification of Instructional Programs

OCR Office of Civil Rights

NCES National Center for Education Statistics

Similarly, the State of Oklahoma, usually through the Oklahoma State Regents for Higher Education (OSRHE), requires numerous reports. Two common references or sources are:

SRA 6 State Regents Annual reports

UDS Unitized Data System

Other source material comes from:

ACT American College Testing

NACUBO National Association of College and University Business Officers

CSRDE Consortium for Student Retention Data Exchange

#### **DEFINITIONS**

<u>Academic Probation</u> - Any s tudent whose r etention G PA f alls be low t he r etention requirements for a semester. Students enrolled in 30 hours or less must maintain a 1.7 cumulative GPA. Students enrolled in more than 30 hours must maintain a 2.0 cumulative GPA.

<u>Academic Suspension</u> - Any s tudent w ho w as on a cademic probation t he previous semester who fails to raise his or her retention GPA to the required retention GPA level or to achieve a 2.00 s emester GPA in regularly graded course w ork, not including a ctivity or performance courses.

<u>Budget Functional Classifications</u> – All universities and colleges budget expenditures in accordance with the standards defined by the National Association of College and University Business Officers (NACUBO). Functional classifications are as follows:

- <u>Instruction</u> includes expenditures for all activities that are a direct part of the instructional programs. Includes general academic programs as well as vocational-technical programs and community or continuing education.
- Research includes the creation, the organization, and the application of know ledge. Does not include federal or externally funded research. That i tem is included in the sponsored budget, Educational and General, Part II.

Prepared by the Office of Institutional Research L:\Inst Research\Major Processes\Factbook\Final\APPENDIX.docx, 8/2009

- Public Service includes a ctivities to make an institution's unique resources and capabilities a vailable as a response to a community ne ed or a solution to a community problem. Includes the agriculture cooperative extension services at both OSU and Langston, as well as any public broadcasting activities supported with E&G funds.
- Academic Support activities that s upport di rectly on e or more of the three pr imary f unctions. Library b udgets a re a major component of this category.
- Student Services activities carried out with the objective of contributing to the e motional and physical well being of the institution's students, as well as to their intellectual, cultural, and social development outside the context of the institution's formal instruction program. Includes counseling and career guidance, financial aid services, student records, and student health services.
- Institutional Support includes expenditures for: 1) c entral executive-level ma nagement a nd long-range institutional planning, s uch a st he g overning board, planning a nd programming, and legal services; 2) fiscal operations; 3) space management; 4) personnel services and records; 5) purchasing, security, storerooms; 6) faculty and staff support services not operated as auxiliary enterprises; and 7) activities concerned with community and a lumni relations, including development and fund raising.
- <u>Physical Plant Operations</u> consists of those expenditures related to ope rating e ducational f acilities a nd g rounds, including m aintenance, ut ilities, f ire pr otection, pr operty insurance and similar items.
- Scholarships and Fellowships are grants to students.
- <u>Data Processing Academic Support</u> includes c omputer services t hat pr ovide di rect s upport f or on e or m ore of t he institution's primary academic programs.
- <u>Data Processing Institutional Support</u> includes computer and da tap rocessing services t hat p rovide s upport f or institution-wide administrative functions.

<u>Financial Aid, Grants</u> - includes Pell, SEOG, & State and Local Grants, as well as fee waivers.

<u>Financial Aid, Loans</u> - includes Perkins, Federal, & Institutional Loans.

<u>Financial Aid, Scholarships</u> - includes State and all other scholarships.

Prepared by the Office of Institutional Research L:\Inst Research\Major Processes\Factbook\Final\APPENDIX.docx, 8/2009

<u>Financial Aid, Student Employment</u> - includes Federal Work Study and Institutional Student Employment.

**FTE, Student** - calculated for Fall semester b y di viding t he t otal num ber of **undergraduate** credit hours produced by 15 and the total number of **graduate** credit hours by 12

**FTE, Annualized** - OSRHE produces this figure by adding the total number of undergraduate credit hours produced during Summer, Fall, & Spring semesters and dividing by 30, and dividing the total number of graduate credit hours produced by 24.

<u>Graduate Student</u> - A student who has been formally admitted to the Graduate College and is enrolled in a Graduate Program.

**Mean Age** - Average age of a population.

**Mode Age** - The age which occurs most often in a population.

<u>Post-Baccalaureate Student</u> - An undergraduate student with a bachelor's degree who is taking courses for personal interest or is working on a teacher certificate.

**Residual ACT Testing** - ACT testing of fered at UCO every week. The tests are not taken on a National Test Date. The exams are scored locally, and while they are reported to ACT, the scores are to be used only for admission to UCO.

<u>Scholarships</u>, <u>Endowed</u> - Scholarships paid with an interest amount resulting from the investment of the principle gift. The principle is always invested.

<u>Scholarships, Pass Through</u> - Scholarships paid to the University, which in turn pays the recipient the scholarship.

<u>Scholarships</u>, <u>Spendable</u> - Scholarships us ually us ed f or s pecial pur poses a t t he discretion of the Foundation.

### **NOTES**

Because of human error, some students may have an invalid major code which cannot be assigned to a particular college or program.

Preliminary Enrollment Reports are run as of a census date established by the OSRHE. The preliminary data will vary from end-of-semester final data.

All numbers in the Factbook represent **Fall** figures, unless otherwise noted.