

How Data Shapes Our Response to Crises

Garrett Sauls

First, an Introduction

- Communications Manager at InterWorks
- Worked at InterWorks for 7 years
- From Woodward, OK
- Graduated from OSU in 2012
- Live in Tulsa, OK





First, an Introduction

- Communications Manager at InterWorks
- Worked at InterWorks for 7 years
- From Woodward, OK
- Graduated from OSU in 2012
- Live in Tulsa, OK

Also ...





First, an Introduction


- Communications Manager at InterWorks
- Worked at InterWorks for 7 years
- From Woodward, OK
- Graduated from OSU in 2012
- Live in Tulsa, OK

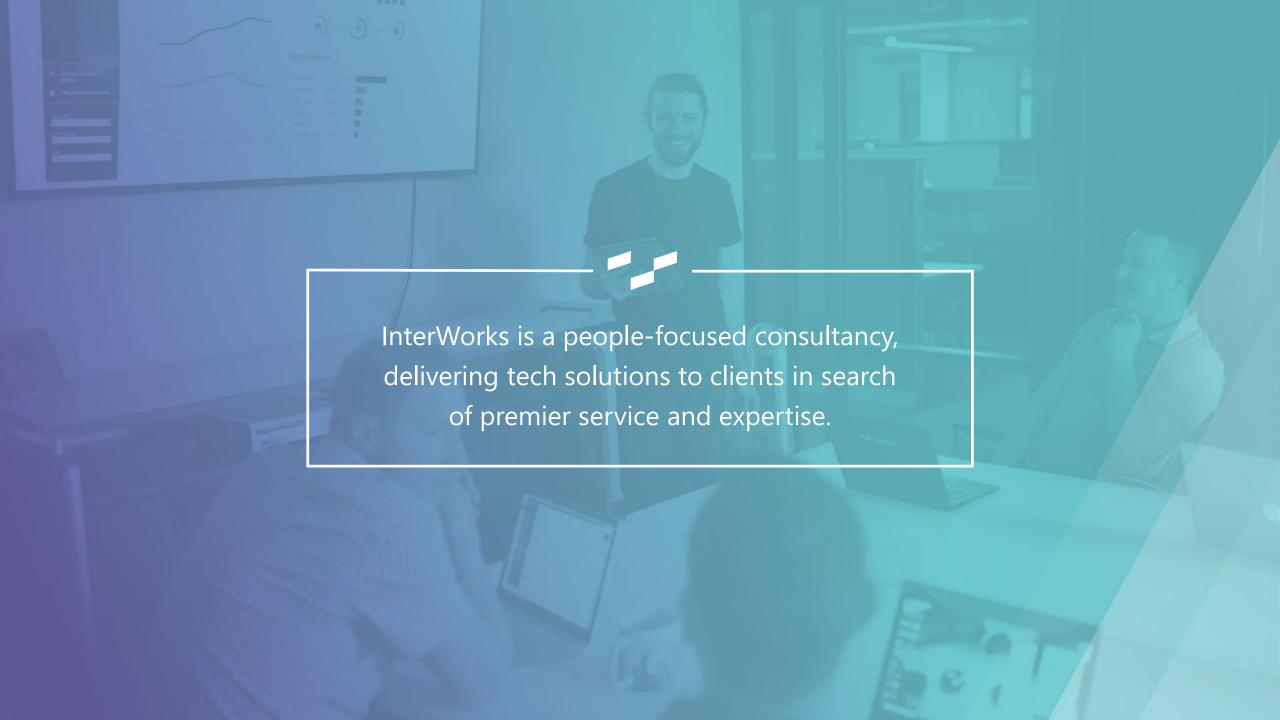
Also ...

- Libra
- ENTJ
- Enneagram 8w7
- NOT a crisis management professional









What We Do

The Way Our Clients Meet Tech



The backbone of your business operations, built for efficiency.



Analytics

The practice of bringing data to life to uncover meaningful insight.





Strategy

Connecting the dots and charting a path to success.



Data Management

Maintaining consistent and quality data at scale, all primed for analysis.



Enablement

Creating empowered, independent communities that are built to last.

Our Clients

(At least a few of them)









































On to the Presentation

Here's What We're Talking About



- Boy Scouts, tornadoes and why reliable data matters
- Data and the COVID-19 crisis
- How InterWorks clients are responding
- Strategies and resources to become better data stewards



Chapter 1

Scouts, Tornadoes, Data

It Started with Eagle Scouts



- What is an Eagle Scout?
- Eagle Scout = highest rank in Boy Scouts
- Requires many badges and a board of review
- Culminates with a community service project



Eagle Project Snapshot

- My project began in 2002
- **Began with the question:** "Where are storm shelters located?"
- **Worked with Woodward County LEPC to** distribute 7,000 surveys
- A follow-up Eagle Project utilized survey responses to map shelters using GPS



rrett Sauls is mapping out storm shelters as an Eagle Scout oject. (Photo by Robyn Hoffman)

Grant will help fund shelter registry project

BY ROBYN HOFFMAN

Garrett Sauls knows every minute counts.

"If a tornado came through Woodward right now, rescuers might have a hard time finding rest of the county. everybody," Sauls said. "They don't know who has a shelter and who doesn't."

They will now. Sauls is spearheading a storm shelter registry project which will help emergency personnel determine who has shel- Sauls a grant. ters and their locations if a disaster should ever occur. The eighth grader's Eagle Scout project for a long time," Gaston said. will cover Woodward County.

ter prepared," Sauls said. "This is something aspects of emergency preparedness. The that really needs to be done."

locations. If anyone is trapped in a shelter dur- smoke detectors. ing a disaster, first responders and emergency managers will know where to look if someone comes up missing.

"Emergency workers will be a lot more pre-something ever happens." pared if something happens," Sauls said.

Local Emergency Planning Committee in July about a registry for Woodward. The scout said he wanted only input and never expected the It could be the difference between life and LEPC to fund the project. Before he left the meeting, the LEPC agreed to give him a grant of \$5,000 for the project, if Sauls included the

> "I was a little surprised," he said. "But I was glad they gave me that support."

LEPC Chairman Bob Gaston said the committee never really thought twice about giving

"This is something that's needed to be done

After the meeting with LEPC, Sauls decid-"I'm hoping this will help everyone be bet- ed to expand his project to include different Northwest Chapter of the American Red Cross Sauls, other scouts and volunteers will distribute storm shelter surveys door to door Nov. checklists and other pamphlets. He also 7-8. Once the surveys are completed and obtained literature about railroad crossing mailed, the findings will be used to plot shelter safety, safety belt facts, electrical dangers and

"I tried to cover just about everything there could be to a disaster," Sauls said. "If people are prepared, they won't be so shocked if

See Project on page 2



Fast Forward to April 14, 2012



The Damage



- EF3 tornado
- 6 killed, 28 injured
- 89 homes,13 businesses damaged or destroyed
- State of emergency declared for county
- Federal disaster declaration denied
- 2+ years to process insurance claims

What Did We Learn?



DATA COLLECTION CAN SAVE LIVES (AND RESOURCES)

- Shelter location data greatly assisted EMS efforts
- Modern radar and storm tracking methods were invaluable

YOUR DATA SOURCE MATTERS

- Sirens failed, and local radio coverage >>> regional TV coverage
- Social media is amazing, awful and sometimes absurd

DATA DRIVES DECISIONS

- Shelter data validated and progressed public safety improvements
- The good, the bad and the ugly of insurance claims analysis

FIBERGLASS INSULATION IS LIKE GLITTER

It never goes away ...



Chapter 2

Global Pandemics, Chicken Sandwiches, New Normal

Unknown to Emergent in 3 Months



- Dec. 31 Cases of "pneumonia from an unknown cause" emerge in Wuhan, Hubei, China
- Jan. 21 Cases reported in Japan, South Korea, Thailand and US
- Jan. 30 Cases top 9k worldwide, declared global health emergency
- Feb. 24 US markets react, dropping 1k+ points
- March 6 \$8.3 billion emergency spending approved in US
- March 11 Outbreak categorized as a pandemic
- March 13 US declares national state of emergency
- April 2 Cases top 1m
- April 15 Cases top 2m

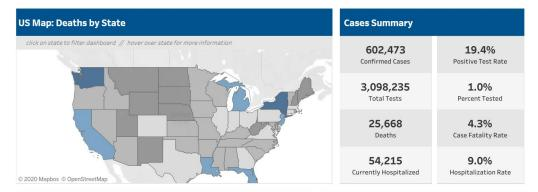
A better timeline:

https://www.who.int/news-room/detail/08-04-2020-who-timeline---covid-19

Situation Report

As of Tuesday, April 14, 2020, of the 318.5M people living in the United States, 3,098,235 (1.0%) have been tested, with 602,417 (19.4%) confirmed cases. 54,215 (9.0%) are currently hospitalized and 25,667 (4.3%) have died.

Non Essential Businesses Select Metric Restaurants ▼ Deaths ▼ (AII)



Key Trends				Linear Logarithmic		
	Total Tests		Confirmed Cases	Currently Hospitalized	Deaths	
3M-	3,098,235	600K -	602,473	54,215 10K-	25,668 • DK -	
2M-		400K -			рк -	
1M- 0M-		200K-			DK-	





Daily Update

In the past day, there have been 146,614 new tests, 25,699 (18%) new cases, and 2,299 new deaths.



A Closer Look at Counties Use the drop downs menus on the right to filter for a specific county and select a metric to display on the map and bar graph. Clicking the circles on the map will also filter the table.

▼ Cases Per 1 Million

Map of Counties © 2020 Mapbox © OpenStreetMap

County & State	Total Population	Cases	Deaths	
New York, New York	1,634,989	106,763	7,154	65,299
Rockland, New York	322,642	7,963	203	24,681
Blaine, Idaho	21,427	456	5	21,282
Westchester, New York	969,229	19,776	610	20,404
Nassau, New York	1,356,801	24,357	1,109	17,952
Randolph, Georgia	7,224	122	7	16,888
Orleans, Louisiana	382,922	5,646	244	14,745
Suffolk, New York	1,498,130	21,642	580	14,446
Orange, New York	376,242	5,181	134	13,770
Dougherty, Georgia	92,326	1,239	78	13,420
Terrell, Georgia	9,132	116	10	12,703
St. John the Baptist, Louisi	43,888	555	40	12,646
Union, New Jersey	550,436	6,635	217	12,054
Early, Georgia	10,480	126	6	12,023
Hudson, New Jersey	668,526	7,878	236	11,784
Passaic, New Jersey	507,204	5,949	136	11,729
Jefferson, Louisiana	435,204	5,087	186	11,689
Bergen, New Jersey	930,310	10,091	482	10,847
		7		0.004

Designed by: Benjamin Du | Source: COVID-19 Data Set Curated by Starschema via Snowflake Data Exchange | Data Source: https://starschema.com/covid-19-data-set

What Has Data's Role Been?



- Data was largely ignored or downplayed at first
- People took notice when data became relevant to them
- Data sharing (good and bad) increases
- Data vocabulary increases
- Data eventually drove governmental, economic and social decisions



Show Me the Industry Examples

Healthcare Client Examples



NATIONALIZED HEALTHCARE SYSTEMS

- Have robust analytics frameworks already
- Distribution of tests, cases, deaths, staffing and resources
- Need to consolidate disparate data sources
- Need timely and accurate data
- Lots of predictive analytics

HOSPITAL NETWORKS

- Analytics frameworks are variable, which can require modernization
- Distribution of cases, deaths, staffing resources (specifically PPE)
- Need to incorporate many new users at a rapid pace

PHARMACEUTICAL COMPANIES

Production and distribution of tests in conjunction with governments/hospitals

Coronavirus (COVID-19) in the UK

Last updated 14 Apr 2020, 3:44 pm GMT

Total number of lab-confirmed UK cases

Latest daily number of lab-confirmed UK cases

93,873

5,252

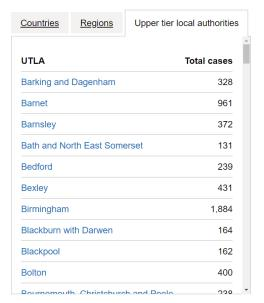
Total number of COVID-19 associated UK deaths in hospital

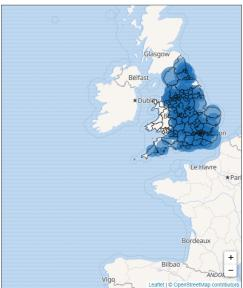
Latest daily number of COVID-19 associated UK deaths in hospital

07

14







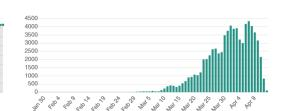
View data as:

Chart

O Table

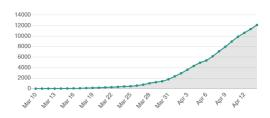
Total number of lab-confirmed England cases

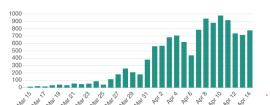
Daily number of lab-confirmed England cases



Total number of COVID-19 associated UK deaths in hospital

Daily number of COVID-19 associated UK deaths in hospital





Case counts for England are provided by Public Health England. Death counts and data for Devolved Administrations are provided by the Department of Health and Social Care. Maps include Ordnance Survey data @ Crown copyright and database right 2020 and Office for National Statistics data @ Crown copyright and database right 2020. England and Scotland case counts are as of 09:00 14/04/2020, Wales case count is as of 07:00 14/04/2020, Northern Ireland case count is as of 09:30 14/04/2020. Death counts are as of 13/04/2020 (see About the data for times). UK total includes cases detected through "Pillar 2" testing (tests carried out by commercial partners) and therefore does not equate to the sum of the four countries "our counts, which only include "Pillar 1" (tests carried out by NHS/PHE/devolved administration labs). Time series data will be available to download from 15/04/2020.

Source: https://coronavirus.data.gov.uk/#local-authorities

Financial Services Client Examples



INVESTMENT FIRMS

- Have robust analytics practices
- Volatility analysis
- Faster decisions on portfolio management changes
- Better snapshots and KPIs for executives

BANKS

- Variable analytics practices
- Cashflow, new loans, etc.
- Local IT clients dealing with unprecedented infrastructure challenge with WFH

Restaurant & Retails Client Examples



RESTAURANTS

- Big chains have robust analytics frameworks, yet still difficult to get accurate data when heavily franchised
- Sales, staffing, food distribution, individual store performance
- Drive thru vs. in-store

RETAIL

- Sales, staffing, individual store performance
- Big emphasis on online sales analytics

One Standout Example



- A well-known, national chicken chain
- Saw what most restaurants saw, step decline of in-store sales
- Thanks to robust analytics, they noticed drive-thru was up 100%
- Also noticed average order size was larger
- This enabled them to quickly adjust staffing and drive thru policies
- Result is that they have mitigated losses and may potentially come out of this crisis with a bump in profits



Chapter 3: Lessons & Application

The Big Takeaways



PEOPLE CARE WHEN DATA IS RELEVANT

- Always consider your audience's attitudes
- Don't make people burn too many calories in consuming data

PREPARATION IS KEY, KNOWLEDGE IS POWER

- Nobody needs data ... until they need it
- Good preparation saves lives, resources, etc.

ANALYTICS ARE AN ASSET

- Common narrative is analytics are a cost center, but they can become a profit center
- The ability to act quickly on insights is a game-changer

YOU'RE NOT ALONE

- Many organizations have the same exact challenges, find those people and connect
- Unexpected collaborations often yield impactful results

How You Can Data Better



START SMALL

- Start by considering which data matters most to you
- Pick a small project, measure results, do it again

LEVEL UP YOUR SKILLS

- Even if your organization doesn't have the tools you want, you can improve
- Don't feel limited by your role

ASK FOR HELP

- Start by asking internally you never know who might have valuable data or skills
- Seeking expert help can accelerate your progress

STAY INSPIRED

- There are incredible analytics resources out there always be a knowledge consumer
- Look outside your industry for unexpected inspiration
- Don't share memes blindly

Resources to Help You Level Up



- Tableau Software's COVID-19 Data Hub <u>https://www.tableau.com/covid-19-coronavirus-data-resources</u>
- Free Tableau Training Videos <u>https://www.tableau.com/learn/training/20201</u>
- SQL Resources & Community

 https://www.pass.org/

 https://www.codecademy.com/learn/learn-sql
- General Inspiration <u>https://fivethirtyeight.com/</u>

Keep Learning. Stay Connected.

The best way to keep growing is to keep learning. Check our useful resources below, and be sure to keep in touch on social media.

Our Resources

interworks.com/blog/
interworks.com/community/case-studies/
interworks.com/community/events/

Follow Us on Social

Simply search for @interworks on Facebook, Twitter, LinkedIn or Instagram.



Reach Out!



- Email: garrett.sauls@interworks.com
- LinkedIn: https://www.linkedin.com/in/garrettsauls



Thanks for Attending!