## EFFECTS OF MEDICAGO SATIVA L. AND VICIA FABA

# L. ON NUTRITIONAL SUITABILITY OF

## ACYRTHOSIPHON PISUM (HARRIS) FOR

# COLEOMEGILLA MACULATA (DEGEER)

# AND HIPPODAMIA CONVERGENS

## **GUERIN-MENEVILLE**

By

## RENEE ELIZABETH STOCKLAND

**Bachelor of Science** 

University of Nebraska

Lincoln, NE

1997

Submitted to the Faculty of the Graduate College of the Oklahoma State University in partial fulfillment of the requirements for the Degree of MASTER OF SCIENCE December, 2000

# EFFECTS OF MEDICAGO SATIVA L. AND VICA FABA

# L. ON NUTRITIONAL SUITABILITY OF ACYRTHOSIPON PISUM (HARRIS) FOR

Unive

CIDIN

(in india) for

COLEOMEGILLA MACULATA (DEGEER)

AND HIPPODAMIA CONVERGENS

## **GUERIN-MENEVILLE**

Thesis Approved: Thesis Advisor

w. Dillwith

Dean of the Graduate Col

#### PREFACE

The first chapter of this thesis is a literature review focusing on the suitability of prey, tritrophic interactions and the predatory insects *Coleomegilla maculata* and *Hippodamia convergens*. Also included is the biology of the herbivore *Acyrthosiphon pisum* as well as a detailed description of the lipid composition of this aphid when reared on *Medicago sativa* and *Vicia faba*. Subsequent chapters are formal manuscripts of the research I conducted during my M.S. program and are written in compliance with the publication policies and guidelines for manuscript preparation with the Entomological Society of America.

Oktahoma State University Library

The completion of this degree would not have been possible without the many people who helped keep me on track. First, I would like to thank my major professor Dr. Kristopher Giles for all his advice and assistance throughout my project. I would also like to thank Drs. Jack Dillwith, Richard Berberet, and Stanley Fox for their valuable advice and assistance. Special thanks to Dr. Mark Payton without his amazing statistical knowledge and never ending meetings with me I would have never completed my statistical analyses. I would like to thank Dr. Roger Fuentez, Jamie Brynt, Jennifer Frazier, Les Magee, David Ferris and Jessica Mayes for their assistance and technical support. This research was supported by the Department of Entomology and Plant Pathology at Oklahoma State University. I would like to thank my parents for believing me all these years, and of course, for all the tuition money.

Page

	TABLE OF CONTENTS
Ch	apter SA7/1241 AND FAB APage
I	GENERAL INTRODUCTION
1.	
	Objectives
II.	LITERATURE REVIEW
	Biology and Life History of Acyrthosiphon pisum7Lipids of Aphididae8Response of Aphids to Host Plants10
	Coccinellidae
	Biology and Life History of Coccinellidae
	Suitability of Prey15
	Effects of Prey level
	Hippodamia convergens and Coleomegilla maculata
	Tritrophic interactions. 22
	Potoronoon Citad
	References Cited
ш	SURVIVAL AND DEVELOPMENT OF COLEOMEGILLA MACULATA (DEGEER) AND HIPPODAMIA CONVERGENS GUERIN-MENEVILLE (COLEOPTERA: COCCINELLIDAE) REARED ON ACYRTHOSIPHON PISUM HARRIS: EFFECTS OF HOST PLANTS
ш	SURVIVAL AND DEVELOPMENT OF COLEOMEGILLA MACULATA (DEGEER) AND HIPPODAMIA CONVERGENS GUERIN-MENEVILLE (COLEOPTERA: COCCINELLIDAE) REARED ON ACYRTHOSIPHON PISUM HARRIS: EFFECTS OF HOST PLANTS
ш	SURVIVAL AND DEVELOPMENT OF COLEOMEGILLA MACULATA (DEGEER) AND HIPPODAMIA CONVERGENS GUERIN-MENEVILLE (COLEOPTERA: COCCINELLIDAE) REARED ON ACYRTHOSIPHON PISUM HARRIS: EFFECTS OF HOST PLANTS
ш	SURVIVAL AND DEVELOPMENT OF COLEOMEGILLA MACULATA (DEGEER) AND HIPPODAMIA CONVERGENS GUERIN-MENEVILLE (COLEOPTERA: COCCINELLIDAE) REARED ON ACYRTHOSIPHON PISUM HARRIS: EFFECTS OF HOST PLANTS
ш	SURVIVAL AND DEVELOPMENT OF COLEOMEGILLA MACULATA (DEGEER) AND HIPPODAMIA CONVERGENS GUERIN-MENEVILLE (COLEOPTERA: COCCINELLIDAE) REARED ON ACYRTHOSIPHON PISUM HARRIS: EFFECTS OF HOST PLANTS
ш	SURVIVAL AND DEVELOPMENT OF COLEOMEGILLA MACULATA (DEGEER) AND HIPPODAMIA CONVERGENS GUERIN-MENEVILLE (COLEOPTERA: COCCINELLIDAE) REARED ON ACYRTHOSIPHON PISUM HARRIS: EFFECTS OF HOST PLANTS
ш	SURVIVAL AND DEVELOPMENT OF COLEOMEGILLA MACULATA (DEGEER) AND HIPPODAMIA CONVERGENS GUERIN-MENEVILLE (COLEOPTERA: COCCINELLIDAE) REARED ON ACYRTHOSIPHON PISUM HARRIS: EFFECTS OF HOST PLANTS
ш	SURVIVAL AND DEVELOPMENT OF COLEOMEGILLA MACULATA (DEGEER) AND HIPPODAMIA CONVERGENS GUERIN-MENEVILLE (COLEOPTERA: COCCINELLIDAE) REARED ON ACYRTHOSIPHON PISUM HARRIS: EFFECTS OF HOST PLANTS
ш	SURVIVAL AND DEVELOPMENT OF COLEOMEGILLA MACULATA (DEGEER) AND HIPPODAMIA CONVERGENS GUERIN-MENEVILLE (COLEOPTERA: COCCINELLIDAE) REARED ON ACYRTHOSIPHON PISUM HARRIS: EFFECTS OF HOST PLANTS
ш	SURVIVAL AND DEVELOPMENT OF COLEOMEGILLA MACULATA (DEGEER) AND HIPPODAMIA CONVERGENS GUERIN-MENEVILLE (COLEOPTERA: COCCINELLIDAE) REARED ON ACYRTHOSIPHON PISUM HARRIS: EFFECTS OF HOST PLANTS
ш	SURVIVAL AND DEVELOPMENT OF COLEOMEGILLA MACULATA (DEGEER) AND HIPPODAMIA CONVERGENS GUERIN-MENEVILLE (COLEOPTERA: COCCINELLIDAE) REARED ON ACYRTHOSIPHON PISUM HARRIS: EFFECTS OF HOST PLANTS
ш	SURVIVAL AND DEVELOPMENT OF COLEOMEGILLA MACULATA (DEGEER) AND HIPPODAMIA CONVERGENS GUERIN-MENEVILLE (COLEOPTERA: COCCINELLIDAE) REARED ON ACYRTHOSIPHON PISUM HARRIS: EFFECTS OF HOST PLANTS
ш	SURVIVAL AND DEVELOPMENT OF COLEOMEGILLA MACULATA (DEGEER) AND HIPPODAMIA CONVERGENS GUERIN-MENEVILLE (COLEOPTERA: COCCINELLIDAE) REARED ON ACYRTHOSIPHON PISUM HARRIS: EFFECTS OF HOST PLANTS.         Abstract       39 Introduction         Methods & Materials       42 Results.         Aphid colonies.       45 Coleomegilla maculata survival and sex ratio.         Acole Coleomegilla maculata development.       46 Hippodamia convergens development.         Hippodamia convergens body size.       49 Hippodamia convergens body size.
ш	SURVIVAL AND DEVELOPMENT OF COLEOMEGILLA MACULATA (DEGEER) AND HIPPODAMIA CONVERGENS GUERIN-MENEVILLE (COLEOPTERA: COCCINELLIDAE) REARED ON ACYRTHOSIPHON PISUM HARRIS: EFFECTS OF HOST PLANTS

Chapter Pa	age
Implications for Tritrophic Interactions	54
	56
IV. REPRODUCTION OF COLEOMEGILLA MACULATA (DEGEER) AND	
HIPPODAMIA CONVERGENS GUERIN-MENEVILLE (COLEOPTERA:	
COCCINELLIDAE) REARED ON LIMITING LEVELS OF ACRYTHOSIPHON	
PISUM HARRIS: EFFECTS OF ALFALFA (MEDICAGO SATIVA) AND FABA	11.6
전 것은 것 같은 것 같은 것 같은 것이 안 있는 것 같이 많이 가지 않는 것이 가지 않는 것이 가지 않는 것 같은 것이 가지 않는 것이 가지 않는 것이 같이 가지 않는 것이 같이 많이 가지 않는 것	81
Abstract	82
Introduction	83
Methods & Materials	86
Results. Aphid lipid analysis.	89
Effect of Larval Diet on C. maculata reproduction	89
Effect of Larval Diet on H. convergens reproduction	
Effect of Adult Diet on C. maculata reproduction	
Effect of Adult Diet on H. convergens reproduction	
Discussion.	92
References Cited.	
V. SUMMARY	13

Page

Oktahoma State University Library

d H. convergens are reared on

# LIST OF TABLES

Tabl	Page
3.1.	Relationship between weight of <i>A. pisum</i> for each daily diet treatment, and estimated myristic acid, fatty acid and caloric content for each treatment
3.2.	Ratio comparisons of C. maculata and H. convergens surviving the larval, pupal, and total preimaginal stages and ratio of females resulting from increasing daily prey levels of A. pisum reared on M. sativa or V. faba
3.3.	Survival and female ratios of C. maculata fed increasing daily
	levels of A. pisum reared on either M. sativa or V. faba
21	Survival and female ratios of H. convergens fed increasing daily
5.4.	levels of A. pisum reared on either M. sativa or V. faba
3.5.	ANOVA results (Proc Mixed Procedure, SAS) for C. maculata
	and H. convergens developmental times (days) and adult size
	(body area) reared on increasing daily prey levels of
	A. pisum (prey level) from alfalfa and faba beans
4.1.	Reproductive measures (means $\pm$ SE) of C. maculata and
	H. convergens for 30 days reared as larvae on
	increasing levels of M. sativa or V. faba. 104
4.0	ANOVA secular (Deep Mined Deepedure, CAS) for C manufate
4.2.	ANOVA results (Proc Mixed Procedure, SAS) for C. maculata and H. convergens reproductive parameters supplied with increasing
	daily prey levels of A. pisum from alfalfa and faba beans as larvae
4.3.	Reproductive measures (means $\pm$ SE) of C. maculata
	and H. convergens for 30 days reared as adults
	on increasing levels of <i>M. sativa</i> or <i>V. faba</i>
44	ANOVA results (Proc Mixed Procedure, SAS) for C. maculata
11	and <i>H. convergens</i> reproductive parameters supplied with increasing
	daily prey levels of A. pisum (prey level) from alfalfa
	and faba beans as adults

-			É.
	3	hI	P
		0,	-

Page

Tabl	le	Page
4.5.	Reproductive measures (means $\pm$ SE) of C. maculata and H. convergens supplied with an unlimited supply of a mixture of A. pisum reared on M. sativa or V. faba as larvae and adults.	112
	LIST OF FIGURES	
	APPENDIX	73
A1.	Survival ratios of C. maculata and H. convergens	Page
	among daily A. pisum diet treatments	
	derivered of A prison ceared on alfalfa or table	1.5
A2.	Coleomegilla maculata development (days) at 24° C, 16:8 (L:D) on increasing numbers of A. pisum reared on M. sativa or V. faba, and statistical comparisons between treatments.	119
A3.	H. convergens development (days) at 24° C, 16:8 (L:D) on increasing numbers of A. pisum reared on M. sativa or V. faba, and statistical comparisons between treatments.	
A4.	Coccinellidae and body area for each daily diet treatment, and statistical comparisons among daily prey levels (weights) for body area	

# LIST OF FIGURES

Fig	gure	Page
1.	C. maculata larval developmental times ( $\pm$ SE) with increasing daily levels of A. pisum reared on alfalfa or faba	69
2.	C. maculata preimaginal developmental times ( $\pm$ SE) with increasing daily levels of A. pisum reared on alfalfa or faba bean.	71
3.	H. convergens larval developmental times ( $\pm$ SE) with increasing daily levels of A. pisum reared on alfalfa or faba.	73
4.	H. convergens preimaginal developmental times ( $\pm$ SE) with increasing daily levels of A. pisum reared on alfalfa or faba.	75
5.	C. maculata adult body area $(\pm SE)$ with increasing daily levels of A. pisum reared on alfalfa or faba	<b>7</b> 7
6.	H. convergens adult body area ( $\pm$ SE) with increasing daily levels of A. pisum reared on alfalfa or faba.	79

Introphic interactions are the interactions among plants, prey, and natural energies. Because plants can effect third crophic level processes (Faeth 1992), understanding, in interactional atomic plants, erry, and predators is necessary when predicting predator provided as an exclusive may previntly ence a pradator directly here can show induce to a prostate, but must be used host plant. Predators may be icited by plane is discussed in opening and populations and by reduced or a tarritic act products and clientical constituents mato do, the should have been been State of the second sec

CHAPTER I

Oktahoma State University Library

## GENERAL INTRODUCTION

7.26 1.119

1 10 J 11 1

Tritrophic interactions are the interactions among plants, prey, and natural times enemies. Because plants can affect third trophic level processes (Faeth 1992). understanding the interactions among plants, prey, and predators is necessary when predicting predator-prey relationships. Not only may prey influence a predator directly, but they can also influence a predator indirectly, via host plant. Predators may be one influenced by plants indirectly via changing aphid populations and by reduced or indirectly via changing aphid populations and enhanced prey suitability (Price 1997). Plant attributes and chemical constituents may alter the nutritional suitability or toxicity of aphids, thereby affecting natural enemy population dynamics by changing developmental times, mortality, or fecundity (Power 1992). Despite a wide range of evidence that plants affect the third trophic level, few studies have described the mechanisms of these interactions (Hodek and Honek 1996, Price 1997). The effect of prey suitability on the survival, development and fecundity of Coccinellidae has been evaluated for several species (Hodek and Honek 1996, Obrycki and Kring, 1998). However, little information exists concerning the relationship between Acyrthosiphon pisum Harris (Homoptera: Aphidididae) and its host plants, and the subsequent effects on the population dynamics of Coccinellidae.

Okiahoma State University Library

Compared with pea aphids (*Acyrthosiphon pisum* Harris) reared on *Vicia faba* L. (c.v. 'Windsor'), pea aphids reared on *Medicago sativa* L. (c.v. 'OK08') store 6-fold greater levels of myristic acid (Giles et al. 2000). This increase in myristic acid is primarily responsible for the 2.7- fold increase in total fatty acids and 1.17-fold increase in caloric content (K.L. Giles, unpublished data). Bashir (1973) demonstrated that increased quantities of myristic acid in artificial diets decrease the developmental times while increasing fecundity and adult size of *Olla abdomalis* (Say). *Coccinella* 

Oklahorna State University Library

septempunctata (L.) exhibits increased survivorship and decreased developmental times when fed *A. pisum* with increased levels of myristic acid (Giles et al., unpublished data). Although the biochemical relationships between these host plants and pea aphids has been studied (Dillwith et al. 1993), little information exists relating findings to the population dynamics of lady beetles. Differences in fatty acid and subsequent caloric content may affect survival, development, size and fecundity of *Coleomegilla maculata* (DeGeer) (Coleoptera: Coccinellidae) and *Hippodamia convergens* (Guerin-Meneville) (Coleoptera: Coccinellidae).

Because host plant quality affects fatty acid storage in aphids (Dillwith et al. 1993), prey quality should be assessed on a nutritional level in order to isolate the mechanisms responsible for differences among predator-prey combinations. I tested the hypothesis that substantial variation in quantities and compositions of lipids stored by *A*. *pisum* resulting from different host plants will influence growth rate, survival, and fecundity of Coccinellidae. The overall goal of this study was to investigate the role of changing quantities and compositions of pea aphid lipids among host plants as determinants of survival, development, and fecundity of Coccinellidae.

## Objectives

The specific objectives of my thesis were:

1. Determine the effect of *A. pisum* lipid levels and caloric content, as influenced by alfalfa and faba beans, on the preimaginal survival and development of *C. maculata* and *H. convergens*.

2. Determine the effect of A. pisum lipid levels and caloric content, as influenced by alfalfa and faba beans, on reproduction of adult C. maculata and H. convergens.

I evaluated the survival, development, and reproduction of *C. maculata* and *H. convergens* that were supplied with pea aphids from either alfalfa or faba bean. I investigated whether differences in survival, development, and fecundity were the result of quantitative or qualitative differences in the nutritional value of pea aphids from the two host plants. Qualitative differences may be attributed to altered nutritional content of prey, for example the absence of an essential nutritional component, or presence of a plant derived toxin sequestered by prey. Quantitative differences are associated with differing levels, but a similar nutritional composition of prey. If there are qualitative differences in the nutritional value of prey levels. If there are quantitative differences in the nutritional value of prey (as affected by differences in total nutrition) then Coccinellidae survival, development, and reproduction would be different at very low daily prey levels, but similar (would converge) at high daily prey levels (Giles et al. 2000).

Oklahoma State University Library

## **Explanation of Thesis Format**

This general introduction is followed by a literature review (Chapter II), then chapters III and IV, devoted to individual papers to be published, a general summary (Chapter V), and appendices. A list of references are provided for citations in the literature review and papers to be published. In paper I, the survival and development of *C. maculata* and *H. convergens* supplied with increasing daily prey levels of *A. pisum* reared *on M. sativa* and *V. faba* are examined. In paper II the reproduction of *C. maculata* and *H.* convergens supplied with increasing daily prey levels of *A. pisum* reared on *M. sativa* and *V. faba* are examined. In paper II the reproduction of *C. maculata* and *H.* convergens

studied. These papers follow the general guidelines of the Entomological Society of America for submission to scientific journals.

Bodays and Life Desire of Synthosphile pissin

Weaths respectively interprete Aphididae), the pealaphid, is a constant fertilized of all linear restores replacing albeits. *Math. op. 2009*, 21, and fats.
Weaths restore of the interprete restores replacing albeits. *Math. op. 2009*, 21, and fats.
Weaths restore of the interprete restores replacing albeits. *Math. op. 2009*, 21, and fats.
Weaths restore of the interprete restores replaced and Methalities. *Methods*.
Weaths restore of the interprete restores restores interactions and Methalities. *Methods*.
Weaths restore of the interprete restores restores interactions and Methalities and Methalities and Methalities and Methods.
Weaths restore of the interprete restores restores interactions and alfalities also and alfalities and alfalities.
Weaths restores and restores restores interactions and alfalities also alfalities and alfalities and alfalities.

Constant and a start

a state was a state of

1 2

CHAPTER II

Oklahoma State University Library

# LITERATURE REVIEW

primarily on stores and leaves of alfalfa and clover and are approximately 0.8 mm in

Biology and Life History of Acyrthosiphon pisum Acyrthosiphon pisum (Harris) (Homoptera: Aphididae), the pea aphid, is a common herbivore of many legumes including alfalfa, Medicago sativa L. and faba beans, Vicia faba L. (Minks and Harrewijn 1987, Metcalf and Metcalf 1993). Pea aphids overwinter in either the egg stage or as ovoviviparous females in alfalfa, clovers, and other perennial plants, and in the southern U.S. pea aphids may reproduce all winter long on these plants.

Pea aphids exhibit both anholocyclic and holocyclic life cycles. Anholocyclic life cycles occur when pea aphids reproduce asexually or parthenogenetically, forming only clonal populations. Holocyclic life cycles occur when pea aphids reproduce sexually. In Northern latitudes, pea aphid holocyclic (sexual) life cycles often occur, whereas in the Southern latitudes, anholocyclic lifecycles occur. However, for pea aphids, both anholocyclic and holocyclic life cycles may occur, depending on daylength. In the spring, *A. pisum* numbers increase on winter host plants, before winged aphids (alates) begin to migrate to alternate legumous host plants. Winged migrants start new colonies on plants by giving birth to nymphs, which molt four times. In approximately 12 days, adult pea aphids begin reproducing. Female pea aphids produce 6 or 7 young each day until from 50 to 100 have been born; in one year between 7 and 20 generations of females can occur. Most adults are wingless, but when crowding occurs on a plant, winged aphids begin appearing and migrate to new host plants (Metcalf and Metcalf 1993).

In the fall, ovoviviparous females give birth to young, some winged males and some which become sexually-mature, egg-laying, wingless females. Eggs are laid

Oklahoma State University Library

primarily on stems and leaves of alfalfa and clover and are approximately 0.8 mm in length. Eggs are light green when newly laid but turn shiny black before hatching. These fertilized eggs overwinter and in the following spring give rise to ovoviviparous stemmothers which repeat the cycle (Metcalf and Metcalf 1993).

Pea aphids have the ability to adapt to certain legumes and optimize development, survival and reproductive capacity. Their "performance" varies with respect to host plant and clone of pea aphid (Bergman et al. 1990). For example, pea aphids reared on faba beans (c.v. 'Windsor') are larger and are more fecund than those reared on alfalfa (cv. 'OK08') (Bergman et al. 1990).

Biotypes are known in many aphid species. Biotypes occur frequently among aphids, mainly due to their high reproductive rate (Minks and Harrewijn 1987). Harrington (1941) was the first to record the existence of pea aphid biotypes based on body size, feeding injury, and reproductive rates. He determined that there were at least five biotypes in the United States alone (Harrington 1945). Host preference, ability to transmit plant viruses, and resistance to pesticides often determine different biotypes of aphids.

## Lipids of Aphididae

The pea aphid is a phloem feeder and removes fluid from stems, buds, and leaves (Minks and Harrewijn 1987, Metcalf and Metcalf 1993). Because phloem exudates have relatively low lipid levels, the diet of the aphids contains almost no lipid (Dillwith et al. 1993). Due to this dietary deficiency, aphids, including pea aphids have to synthesize nearly all required lipids (Buchner 1965, Houk and Griffiths 1980, Dasch et al. 1984, Dillwith et al. 1993).

Most aphids, including pea aphids, synthesize the lipids necessary for growth. development, and reproduction. Most aphid species synthesize fatty acids de novo, and myristic acid is usually the most abundant of these fatty acids (Dillwith et al. 1993). There are two main steps involved in aphid fatty acid synthesis: (1) acetyl Co-A is converted by the multi-enzyme system acetyl Co-A carboxylase to malonyl Co-A; and (2) condensation of acetyl Co-A and malonyl Co-A units (catalyzed by fatty acid synthase and requires NADPH as a reducing agent) to produce long chain fatty acids. The fatty acid chains are elongated by two carbons for each complete condensation cycle. The enzyme thioesterase then releases either palmitic acid (16:0) or stearic acid (18:0). However, it is highly possible that thioesterase II cleaves fatty acids when they reach myristic acid (14:0). Thioesterase II has not been characterized in aphids, but is most likely present in most aphid species because of the abundance of myristic acid in aphids. Triglycerides, are reservoirs of fatty acids that store energy and serve as an energy reserve for many physiological processes (Dillwith et al. 1993). In the pea aphid, the stored lipids (triglycerides) are predominantly comprised of myristic acid (Dillwith et al. 1993, Neese 1995).

Most insects do not have the ability to synthesize sterols, therefore they need to acquire sterols in their diet (Clayton 1964, Minks and Harrewijn 1987), usually in the form of cholesterol. Several aphid species, however, have been reared through numerous generations on diets without cholesterol (Dadd and Krieger 1968, Ehrhardt 1968, Akey and Beck 1971, Srivastava and Auclair 1971, Minks and Harrewijn 1987). This indicates that a dietary supply of sterol is not required. Cholesterol in aphids is believed to be synthesized by bacterial symbionts, and it is assumed that this is available to the aphid in

vivo (Ehrhardt 1968, Houk et al. 1976, Griffiths and Beck 1977, Minks and Harrewijn 1987). Campbell and Nes (1983) state that the primary role of the symbionts in aphid nutrition is not sterol synthesis but to aid in satisfying other nutritional requirements when aphids are under dietary stress (Minks and Harrewijn 1987). Unlike other aphid species, *A. pisum*, however, does not depend on endosymbionts for the biosynthesis of linoleic and myristic acids (de Renobales et al. 1986, de Renobales et al. 1990).

## **Response of Aphididae to Host Plants**

Biochemical processes of aphids are significantly influenced by host plant species (Bergman et al. 1990, Dillwith et al. 1993). Suitability of diet can be estimated by aphid growth and reproductive rates (Bommarco and Ekbom 1996). Better nutrition of a host plant often yields larger aphids with greater reproductive potential (Minks and Harrewijn 1987). Aphids respond to lower quality host plants by storing energy in the form of lipids rather than expending the energy through reproduction (Bergman et al. 1990). When host plants are not highly suitable, aphids respond by reducing the turnover of storage fatty acids (Dillwith et al. 1993, Neese 1995). This response may allow aphids to survive when more suitable host plants become scarce or host nutrients are difficult to acquire, which often occurs during crowding (Minks and Harrewijn 1987, Dillwith et al. 1993).

Oklahoma State University Liturary

The effect of host plant on aphid fatty acid composition has been documented for several aphid species. Dillwith et al. (1991) revealed that the spotted alfalfa aphid, *Therioaphis maculata* (Buckton), had higher triglyceride levels, when feeding on less suitable alfalfa cultivars or hosts with increased host plant resistance, than when on an optimal host. When feeding on more suitable hosts, the aphids do not store as much

energy in the form of triglycerides, but instead devote the energy to growth and reproduction (Dillwith et al. 1991).

Acyrthosiphon pisum can survive and reproduce on several leguminous plants, however its biological and biochemical processes, including lipid utilization, and storage, are significantly influenced by host plant quality (Brown et al. 1969, Pimentel and Wheeler 1973, Karner and Manglitz 1985, Bergman et al. 1990, Hodek 1993, Dillwith et al. 1993, Neese 1995, Bommarco and Ekbom 1996). Pea aphids reared on alfalfa (c.v. 'OK08') have a mean fatty acid content of 30.7 µg/mg, whereas those reared on faba bean (c.v. 'Windsor') have a mean fatty acid content of 22.5 µg/mg (Neese 1995). These differences in the total fatty acid content of aphids from different host plants are primarily effected by differences in myristic acid levels (Neese 1995). For pea aphids reared on alfalfa, the lipid content is comprised of approximately 56% myristic acid, whereas those reared on faba beans have a lipid content with an average of 29% myristic acid (Bergman et al. 1990, Neese 1995). The difference in the myristic acid component is due primarily to metabolic responses of the aphids with respect to the suitability of the host (Bergman et al. 1990). Pea aphids reared on alfalfa store more lipids as triglycerides than pea aphids reared on faba bean (Neese 1995). These results indicate that on a more suitable host, pea aphids direct their energy into reproduction and on a less suitable host, the energy is stored in lipid reserves (Dillwith et al. 1993).

Oklahoma State University Library

Temperature may also alter the physiological condition of the host plant and thus alter the physiology and biochemistry of the aphid (Minks and Harrewijn 1987). For instance, pea aphids reared on faba beans at 10°C have approximately four times the fatty

acid content of those reared at 22°C (J. Dillwith, unpublished data, K.L. Giles, unpublished data).

Plants differ in the nature and quantity of toxic substances in their phloem, which may negatively effect aphids. Often, aphids are able to manipulate these substances to their benefit. For instance, both *Aphis cytisorum* Hartig and *Aphis nerii* (Boyer de Fonscolombe) sequester host plant defensive chemicals, including alkaloids and cardenolides, as a defense against predation (Minks and Harrewijn 1987).

## Coccinellidae

**Biology and Life History of Coccinellidae.** Adults of Coccinellidae are most often oval, ranging in length from 0.8 to 18 mm, and are commonly three times as long as wide. The ventral surface is flat whereas the dorsal surface is convex (Minks and Harrewijn 1987). Coccinellids have five visible abdominal sternites, clubbed antennae, and their tarsi are divided into four segments on all six legs; the third segment is concealed by the bi-lobed second segment (Hodek and Honek 1996). The compound eyes are partially obscured due to a dorsal, forward-projecting part of the thorax that covers part of the head. Several species can release a bitter yellow defense fluid from glands near the tibial-trochantal joint (Minks and Harrewijn 1987).

Coccinellids have chewing mouthparts composed of heavily sclerotized mandibles, maxillae and labia with well-developed palpi and sensory structures (Minks and Harrewijn 1987). Both adults and larvae have functional eyes, although prey are detected only after contact. Most researchers agree that coccinellids rely solely on tactile stimulation with their maxillary palpi to recognize prey and initiate attack behaviors. The position of the forelegs in larvae may also serve as a sensory mechanism, channeling prey

towards the palpi; adult forelegs do not appear to assist in prey capture (Storch 1976, Minks and Harrewijn 1987).

The first copulation does not take place until a few of days after emergence. For most species, just one copulation is sufficient to last the reproductive life of females, but adults commonly mate several times (Hodek and Honek 1996, Semyanov 1970). To maximize fitness, lady beetles must compromise between maximizing the number of eggs produced and increasing the survivorship of offspring (Hodek and Honek 1996). Fitness of larvae is correlated with egg size; the smaller the egg, the less likely survivorship becomes (Hodek and Honek 1996). In sub-optimal conditions, females may either preserve egg size and lessen the number of eggs laid, or decrease the size of the eggs and keep their number the same (Hodek and Honek 1996). However, Coccinellidae tend to preserve egg size and quality and therefore decrease the number of eggs oviposited when conditions deteriorate (Hodek and Honek 1996).

Coccinellidae commonly deposit their eggs on a substrate in batches, near a source of prey for the larvae (Hodek and Honek 1996, Obrycki et al. 1997). The time devoted to oviposition varies among species. Kawauchi (1991) showed that *Coccinella septempunctata, Propylea japonica* (Thunberg), and *Scymnus hoffmani* (Weise) had mean ovipositioned periods of 66, 77, and 49 days and produced a mean of 1660, 1481, and 110 eggs, respectively. Upon eclosion, larvae remain on the egg mass and consume unhatched eggs and dead larvae; occasionally they exhibit cannibalism of larvae. Typically, there are four instars, although some species may complete five instars (Hodek and Honek 1996).

For Coccinellidae there is only a slight amount of variation in the amount of time spent in each instar. Developmental time is shorter in species with larger eggs than those with smaller eggs (Stewart et. al. 1991). On average, healthy larvae spend approximately 23.7% of larval developmental time in the first instar, 16.9 % in the second, 19.3% in the third, and 39.7% in the fourth (Hodek and Honek 1996). The greatest food consumption and growth rate of the larvae occur during the last instar (Hodek and Honek 1996).

The later larval stages are more efficient in capture of prey than in small larvae. Adults are also generally less efficient predators than fourth instars (Hodek and Honek 1996). The voracity of larvae is dependent upon both the growth rate of the larvae and how effectively they can assimilate food (Hodek and Honek 1996). The weight of larvae fed an unlimited amount of food increases linearly with time (Mills 1981, Hodek and Honek 1996). Both growth rate and efficiency of food assimilation vary among species and with environmental factors such as temperature (Hodek and Honek 1996). According to one study, the average proportion of food intake (expressed as a percentage of the total food consumed during larval growth) for first instars is 5.9%, 11.1% for the second instars, 21.2% for third instars, and 61.8% for fourth instars (Okrouhla et al. 1983).

Oklahoma State University Library

Larvae must reach a critical size before pupation can occur (Hodek and Honek 1996). The final instar uses its anal organ to attach to a substrate for pupation. Pale teneral adults emerge from the pupa and depending on temperature, attain full adult coloration after a couple of days.

Adult size may be determined by differences in larval size before pupation, or the growth rate during the latent period, or a combination of both (Hodek and Honek 1996).

Adult size differs slightly among individuals of the same species due to genetic differences, such as sex, even when larvae are in optimal environments (Hodek and Honek 1996). When larvae suffer adverse conditions, the variation in adult size increases considerably. Factors that ultimately affect adult size are food, temperature, and population density during the larval stages of development (Hodek and Honek 1996).

Lady beetles develop through one or several generations per year depending on temperature and prey availability (Hodek and Honek 1996). Most overwinter as adults in reproductive diapause and some *Coccinella* species and *Hippodamia* species overwinter in large aggregations (Minks and Harrewijn 1987). Most adults survive approximately one year in the field (Minks and Harrewijn 1987).

Oklahoma State University Library

Suitability of Prey. Two categories of hosts for lady beetles may be described: those that are essential for completion of larval development and oviposition, and alternative foods that provide only a source of energy to prolong survival and prevent starvation (Hodek 1962, Hodek 1967, Mills 1981, Hodek 1993). Among essential hosts, some may be more optimal than others, providing for increased survival, developmental rates and fecundity (Hodek and Honek 1996). Alternative hosts may range from those being highly toxic to those being somewhat suitable in terms of survival in times of low prey densities or when essential hosts are unavailable (Hodek and Honek 1996). For instance, Blackman (1965, 1967) revealed that *Adalia bipunctata* (Linnaeus) can develop on *Aphis sambuci*, but has a substantially lower survival rate and weight of adults then when feeding on any of four essential prey. *Acyrthosiphon pisum* is considered to be more nutritious than *Aphis fabae* for *A. bipunctata* (Hariri 1966, Hodek and Honek 1996). This may be due to how easily *A. pisum* is assimilated or the lower nutritive value of *A.* 

fabae. It may also be a combination of the two factors; nutritive value is low because an essential nutrient is unable to be easily assimilated by the predator (Blackman 1967; Hodek and Honek 1996).

There are a variety of acceptable prey for many Coccinellidae. The wide range of prey eaten by lady beetles led to the assumption that they are mainly generalists and food specificity exists only among major taxonomic groupings (Hodek and Honek 1996). Although many lady beetles are considered generalist predators in terms of accepted prey, they are primarily aphidophagous with regard to essential prey. Coccinellidae biology is negatively effected by consuming nutritionally less suitable prey. Adult *A. bipunctata* reared on *A. fabae* as larvae had low fecundity and low weight. When analyzed, these lady beetles had fairly low fat and glycogen contents. *Rhopalosiphum* (Lipaphis) *erysimi* may be a more suitable prey item than others for *C. septempunctata* due to its higher protein content (Atwal and Sethi 1963; Hodek and Honek 1996).

Environmental factors, such as temperature, may affect the amount of developmental time spent in each instar. Under controlled temperatures, lady beetle preimaginal developmental time may be used to estimate prey suitability. Obrycki and Orr (1990) investigated the effect of 2 aphid species (*Acyrthosiphon pisum and Rhopalosiphum maidis*) on the development of seven species of lady beetles, and found that the relative length of stadia varied significantly with prey species. Prey classified as unsuitable increased total developmental time. The exact cause of the variation is unknown, but is hypothesized to be caused by differences in the ability to assimilate food.

Eleven strains of five lady beetle species (Adonia variegata (Goetze), C. septempunctata, Hippodamia tredecimpunctata (Linnaeus), Propylea quatuordecimpunctata (Linnaeus), and Semiadalia undecimnotata (Schneider) and two essential aphid species (Diuraphis noxia and Schizaphis graminum) were tested for suitability (Michaels and Flanders 1992). Among strains of the same species there were differences in larval development rates, larval survival rates, food consumption rates, and fecundity, indicating different levels of suitability of prey within populations of Coccinellidae.

Effects of Prey Level. Allocation of energy to growth or reproduction of Coccinellidae may depend on the quantity of food consumed (Hodek and Honek 1996). Beetle age and weight also affects energy allocation. With unlimited prey, larvae allocate all energy to body growth and necessary metabolic activities, and adults allocate energy into reproduction and metabolic activities. With limited amounts of food, lady beetles first partition energy into the basic costs of metabolism (i.e. maintaining life). Any remaining energy may be allocated to growth or reproduction (Hodek and Honek 1996).

Oklahoma State University Library

In a laboratory study, one large *A. pisum* per day (average weight of 3.02 mg) has been shown to be sufficient for some individuals of both *C. septempunctata* and *C. maculata* to complete larval development (Ormond 1994, Obrycki et al.1997). When prey availability is increased to two aphids per day, survival is increased from 33.0% to 83.0% for *C. septempunctata* and from 63.0% to 78.9% for *C. maculata* (Ormond 1994, Obrycki et al. 1997).

Coccinellidae are able to complete development on only a fraction of the amount of prey for optimal development, however, developmental time typically increases and the pupae and adults are usually much smaller in size and mass (Hodek and Honek 1996). For example, *Harmonia axyridis* (Pallas) and *Propylea japonica* (Thunberg) grow more

rapidly, achieve a higher weights, and exhibit increased survival rates with increasing availability of prey (Hukusima and Ohwaki 1972, Kawauchi 1979). Developmental times decreased and body size increased considerably in *Anatis mali* provided with increased quantities of food (Smith 1965). Developmental times decreased and body size increased for *C. maculata lengi* adults provided with increasing larval food quantities (dried *A. pisum*), but remained relatively constant after approximately 10 mg of dry prey (Smith 1965). *Anatis mali* shows more elasticity than *C. maculata lengi* in its capacity to adjust developmental rate and adult size to changes in food availability (Smith 1965). *Anatis mali* larvae fed an unlimited amount of food nearly doubled in adult weight (Smith 1965).

The amount of time spent in each instar varies with respect to food availability (Obrycki and Orr 1990). For instance, *A. bipunctata* larvae fed an unlimited amount of food (at 14 °C) had stadial lengths of 8.7, 5.6, 5.8, and 10.3 days, for the first through fourth instars, respectfully. With lower quantities of food, stadia were 17.7, 23.9, 14.7, and 35.6 days, respectively (Wratten 1973). A study conducted with *Hippodamia quinquesignata* (Kirby) yielded similar results (Kaddou 1960); individuals fed 1.2 aphids per day had a mean larval developmental time of 27.0 days, while those fed 15.5-29.5 aphids per day had a mean developmental time of only 8.1-8.5 days. Growth rates (accumulation of dry weight) of *A. bipunctata* larvae increase linearly with increasing amounts of food while developmental time decreases non-linearly. The quantity of food necessary to cover basal metabolic costs increases with each successive instar (Mills 1981). Although the amount of food consumed by *Hippodamia convergens* can influence

Oklahoma State University Library

growth rate, the size of each instar is decreased only by extreme food scarcity (Hodek and Honek 1996).

Oviposition is also slowed by starvation (Hodek and Honek 1996). A 3.5 fold increase in daily consumption of the prey *Aphis gossypii* decreased the length of preoviposition time for *P. japonica* from 9.6 days to 4.3 days (Kawauchi 1981). For *H. convergens* reared on 1.2 mg food/ mg adult weight, the preoviposition period decreased by 6 days in comparison to those reared on 0.2 mg food / mg adult weight (Gutierriez et al. 1981).

Ferran et al. (1984) found a linear relationship between the weight of food consumed by *Semiadalia undecimnotata* (Schneider) and the number of eggs deposited in a 15-day period. The number of eggs laid by *C. septempunctata* is also directly proportionate to food consumption (Rhamhalinghan 1987). Although the consumption of prey influences the number of eggs deposited, it rarely influences egg size. Food availability only slightly influences the average size of each egg for *P. japonica*, however, egg distribution was substantially different (Kawauchi 1981).

The amount of food eaten by a lady beetle also affects sexual receptivity. Obata and Hidaka (1987) revealed that females reared on honey refused 46% to 80% of male copulation efforts and laid an average of 12-16 eggs per day while females reared on aphids rejected only 5% to 36% of male attempts and laid an average of 32-37 eggs per day.

#### Hippodamia convergens and Coleomegilla maculata

Hippodamia convergens adults are orange in color and usually have 12 black spots on the elytra (Chedester 1979, Hodek and Honek 1996). Eggs are yellow-orange in

color and are laid individually or in clusters. *Hippodamia convergens* larvae are black with pointed abdomens and orange stripes across the back. The ventral portion of the abdomen in adult male *H. convergens* is constricted at the fifth abdominal sternite at the medial portion of the segment, whereas the width of the fifth sternite is uniform in adult females (Chedester, 1979).

The ovipositional period begins from 7 and 15 days after mating (Chedester 1979). Both adult and larval *H. convergens* feed primarily on aphids (Chedester, 1979). Larvae consume up to 25 aphids per day while adults can consume about 56 / day (Clausen 1916, Chedester, 1979). *Hippodamia convergens* develops through four instars and was reported to develop from egg to adult in approximately 17 days when supplied with unlimited spotted alfalfa aphids, *T. maculata* (Simpson and Burkhardt 1960, Chedester, 1979). Chedester (1979) revealed that at 18° to 22° C, on a limiting diet of 25 greenbugs per day, *H. convergens* could complete development from egg to adult on average, in 32.7 days. The average larval development was completed in 21.4 days. The average egg incubation period and pupation period was 3.8 days and 7.5 days, respectively. On a diet of 25 greenbugs per day, with temperatures ranging between 22° and 30° C, *H. convergens* completed development from egg to adult in 27.7 days; and larval development required only 15.9 days. The egg incubation period was 3.5 days and pupation period 8.3 days (Chedester, 1979).

Oklahoma State University Library

For H. convergens, required degree-days above a threshold of 12°C to complete pre-imaginal development was reported as 230 by Obrycki and Tauber (1982). The optimum temperature for survival and developmental rates is 24°C (Obrycki and Tauber 1982).

Coleomegilla maculata is a dark pink lady beetle with black spots on its elytra. Spindle-shaped oval yellow eggs are often laid in clusters and may be laid unattached or attached to a substrate. Larvae have elongated bodies and are black with yellow or orange markings. Eggs usually hatch within three or four days. Typically, *C. maculata* complete four larval instars with an occasional fifth instar completed (Hodek and Honek 1996). *Coleomegilla maculata* pupation period is between 3 and 12 days, depending on temperature. Adults may live from several months to over a year (Hodek and Honek 1996).

Coleomegilla maculata requires an accumulated 236 degree-days above 11.3 °C to complete pre-imaginal development from egg to adult emergence (Obrycki and Tauber 1978). The optimum temperature range for survival and development of *C. maculata* is between 24°C and 26.7 °C (Obrycki and Tauber 1978).

Oklahoma State University Library

*Coleomegilla maculata* is a euryphagous lady beetle (one that is able to subsist on a wide variety of foods), whereas *Hippodamia convergens* is stenophagous (feeding on a limited variety of foods, primarily aphids) (Hodek 1973, Hagen 1987, Hodek and Honek 1996). In laboratory settings, *Coleomegilla maculata* is able to complete development on food items such as aphids, artificial diets, eggs, pollen, and powdered aphids (Hodek 1973, Giles 1992, Hodek and Honek 1996). However, *H. convergens* is primarily aphidophagous, surviving only on aphids, dry powdered aphids, and a few artificial diets (Hodek 1973, Hagen 1987, Hodek and Honek 1996). Both species can successfully reproduce and complete development on a diet of *A. pisum* (Hodek 1973, Obrycki and Tauber 1982, Hagen 1987, Giles et al. 1994, Hodek and Honek 1996). Obrycki et al. (1997) measured *C. maculata* mortality rates in spring of 1992 in an Iowa alfalfa field

containing *A. pisum*. First, second and third instars had mortality rates of 70.1%, 65.4%; and 32.1%, respectively. First through third instar mortality was 93.0%. In a similar study with *A. pisum*, the mortality of larval *H. convergens* ranged from 19% to 98%, most of the mortality occurring in the first and second instars (Kirby and Ehler 1977).

When supplied with an unlimited diet of A. pisum, C. maculata completed larval development in 13.7 days at 21.9°C (Smith 1965). Preimaginal developmental times for C. maculata supplied with 3.0 mg of A. pisum reared on V. faba cv. 'Windsor' was 26.7 days, whereas those supplied with unlimited A. pisum reared on V. faba decreased to 20.6 days (Obrycki et al. 1998). Larval developmental time for H. convergens supplied with an unlimited amount of A. pisum at 30°C was 14 days, the most time also being spent in the fourth instar (Rodriguez-saona and Miller 1999). Obrycki and Tauber (1982) found that with an unlimited supply of A. pisum, the average larval developmental time for H. convergens at 23°C was 12.0 days.

Oklahoma State University Library

Coleomegilla maculata females supplied with an unlimited diet of A. pisum laid approximately 11.5 eggs per day and a mean total of 124.4 eggs (Phoofolo and Obrycki 1997). Field collected H. convergens supplied with an unlimited diet of A. pisum laid an average of 14.7 eggs per day and a mean total of 360.6 eggs (Rodriguez-saona and Miller 1994).

## **Tritrophic Interactions**

Host plant effects (via consumption of prey) on the success of natural enemies has been shown in many ecological systems (Starks et al. 1972, Rice and Wilde 1989, Kareiva and Sahakian 1990, Campbell et al. 1992, Souissi and LeRu 1997, Bottrell et al. 1998, Giles et al. 2000). Host plant attributes can affect prey suitability by altering the

access to prey, thus enhancing prey capture. Host plant chemical constituents can also affect prey suitability through acquired toxicity or poor nutritional value. Thus, a host plant (via consumption of prey) can alter the survival, development, weight, size, and fecundity of Coccinellidae (Kareiva and Sahakian 1990, Power 1992, Hodek and Honek 1996, Bottrell et al. 1998).

Understanding the dynamics of tritrophic interactions is necessary for predicting the degree of biological control among prey species. Plants respond chemically, morphologically, and physically to insect herbivory (Price 1997). These plant responses can affect herbivores by reducing growth and fecundity or even by killing them (Price 1997). Many researchers have suggested that host plants evolved these responses specifically for defense against herbivory (Price 1997). Additionally, these induced plant responses may also provide search cues for natural enemies and many researchers argue that plants evolved these defensive responses to attract insect natural enemies as a defense against herbivorous species (Faeth 1988, Faeth 1992).

Oklahoma State University Library

The fitness and efficiency of predators feeding on herbivorous insects may be influenced by any plant feature that can affect growth, survivorship, and resistance to pathogens or fecundity (Bashir 1973, Price 1997). A host plant may increase effectiveness of biological control by releasing kairmones that attract predators of herbivores or by altered access to prey, thus enhancing prey capture (Faeth 1988). Plants may also influence predators indirectly by reducing or enhancing prey suitability (Price 1997).

**Toxic Effects.** There are two main possibilities why a particular aphid prey species may be toxic to certain Coccinellidae: (1) the aphids contain toxic substances, or

(2) they acquire them through host plant feeding. Many natural plant defense chemicals, which can be toxic or distasteful to predators, are sequestered by aphids (Birch et al. 1999). Plants differ in the nature and quantity of toxic substances accumulated in phloem and often, aphids utilize these substances for their benefit (Hodek and Honek 1996). Consequently, the population dynamics of a natural enemy species may be dramatically affected by feeding on prey populations among several host plants. For instance, both *C. septempunctata* and *P. japonica* die when fed naturally occurring *A. craccivora* in the spring, but survive in the summer. *Aphis craccivora* exploits a different host plant in the spring than in the summer; the host plant in the spring possibly contains a toxin the aphid is able to sequester (Takeda et al. 1964, Hodek and Honek 1996).

Antibiotic effects on predators often occur when aphids sequester toxins from host plants. Third instar *Megoura viciae* Buckton reared on *V. faba* are toxic to larval *Exochomus quadripustulatus* (Linnaeus) resulting in mortality within two days after feeding begins (Dixon 1958, Radwan and Lovei 1983, Hodek and Honek 1996). *Adalia bipunctata* (Linneaus) and *Adalia decempunctata* (Linneaus) avoid preying on *M. viciae* altogether. *Megoura viciae* was analyzed, but contained no compounds identified as toxins (Dixon 1958, Hodek and Honek 1996). *Aphis cytisorum* (Hartig) and *Aphis nerii* (Boyer de Fonscolombe) sequester host plant defensive chemicals, including alkaloids and cardenolides, which deter insect predators (Minks and Harrewijn 1987). Oklahoma State University Library

Antibiosis to entomophagous insects via aphids ingesting toxic substances from host plants is most commonly implicated as the causative factor for detrimental tritrophic effects. However, there is little quantitative evidence (van Emden and Wratten 1990, Hodek 1993, Hodek and Honek 1996, Price 1997, Bottrell et al. 1998). Okamoto (1966)

demonstrated that survivorship of *H. axyridis* varied greatly when prey were reared on different host plants. Larval *H. axyridis* were unable to survive on *Aphis craccivora* (*=medicaginis*) Koch reared on *V. faba*, but survived when *A. craccivora* were reared on *Robinia pseudoacacia*. Compounds that may be responsible for mortality in the former case are the amines canavanine and ethanolamine (Obatake and Suzuki 1985).

Nutritional Effects. Nutritive deficiency in prey as affected by host plants may decrease suitability for Coccinellidae (Hodek and Honek 1996). Differences in the nutritional content of prey may be attributed to plant quality, or it may be a result of altered biochemical processes in aphids in response to host plants (Bergman et al. 1990, Febvay et al. 1992, Dillwith et al. 1993, Neese 1995, Giles et al., in review). The effects of prey suitability have been studied extensively, however, very few studies have attempted to evaluate the nutritional effects on Coccinellidae (Smith 1965, Obrycki and Orr1990, Hodek 1993, Hodek and Honek 1996, Phoofolo and Obrycki 1997).

Oklahoma State University Library

## **References** Cited

Akey, D.H. and S.D. Beck. 1971. Continuous rearing of the pea aphid, Acyrthosipon pisum, on a holidic diet. Ann. Entomol. Soc. Am. 64: 353-356.

Atwal, A.S., and S.L. Sethi. 1963. Biochemical basis for the food preference of a predator beetle. Curr. Sci. 32: 511-512.

**Bashir, M.O.** 1973. Effect of nutrition on development and reproduction of aphidophagous coccinellids with special reference to *Olla abdominalis* (Say). Ph.D dissertation, University of California, Berkley.

**Baumgaertner, J.U., A.P. Gutierrez, C.G. Summers. 1981.** The influence of aphid prey consumption on searching behavior, weight increase, developmental time, and mortality of *Chrysopa carnea* (Neuroptera: Chrysopidae) and *Hippodamia convergens* (Coleoptera: Coccinellidae) larvae. Can. Entomol. 114:1007-1014. Oklahoma State University Library

Bergman, D.K., R.M. Edwards, R.C. Berberet and J.W. Dillwith. 1990. Fatty acid composition of pea aphids on two hosts, p. 295. *In* Proceedings, Aphid-Plant Interactions: Populations to Molecules. MP-132. Oklahoma Agricultural Experimentation Station, Oklahoma State University, Stillwater OK.

Birch, A.N.E., I.E. Geoghegan, M.E.N. Majerus, J.W. NcNicol, C.A. Hackett,

A.M.R. Gatehouse, J.A Gatehouse. 1999. Molecular breeding: new strategies in plant improvement. Kluwer, Dordrecht.

Blackman, R.L. 1965. Studies on the specificity in Coccinellidae. Ann. Appl. Biol. 56: 336-338.

Blackman, R.L. 1967. The effects of different aphid foods on Adalia bipunctata L. and Coccinella 7-punctata L. Ann. Appl. Biol. 59: 207-219.

Bommmarco, R., and B. Ekbom. 1996. Variation in pea aphid population development in three different habitats. Ecol. Entomol. 21: 235-240.

Bottrell, D.G., P. Barbosa, and F. Gould. 1998. Manipulating natural enemies by plant variety selection and modification: a realistic strategy. Ann. Rev. Entomol. 43: 347-367.

Brown, R.D., D. Pimentel, and H.D. Byrne. 1969. Intrinsic rate of increase of the pea aphid on resistant and susceptible alfalfa. J. Econ Entomol. 62:1521-1522.

Buchner, P. 1965. Endosymbiosis of animals with plant microorganisms. Interscience, New York.

Campbell, B.C. and W.D. Nes. 1983. A reappraisal of sterol biosynthesis and metabolism in aphids. J. Insect Physiol. 29:149-156.

Campbell, R.K., D.K. Reed, J.D. Burd, and R.D. Eikenbary. 1992. Russian wheat aphid and drought stresses in wheat: tritrophic interactions with *Diaeretiella ra*pae and plant resistance, pp. 297-298. *In* S.B.J. Menken, J.H. Visser, and P. Harrewijn [eds.], Proc. 8<sup>th</sup> Int. Symp. Insect-Plant Relationships. Kluwer, Dordrecht. Oklahoma State University Library

Chedester, L. D. 1979. Feeding habits, reproduction, and sexual determination of the convergent lady beetle, *Hippodamia convergens* (Guer.) Pp. 1-4. Texas Agricultural Exeperiment Station. Texas A&M University, College Station Texas.

Clausen, C.P. 1916. Life-history and feeding records of a series of California Coccinellidae. Univ. Calif. Tech. Bull. 1: 251-299.

Clayton, R.B. 1964. The utilization of sterols by insects. J. Lipid Res., 5: 3-19.

Dadd, H., and D.L. Krieger. 1968. Dietary amino acid requirements of the aphid *Myzus persicae*. J. Insect Physiol. 14: 741-764.

Dasch, G.A., E. Weiss, and K.-P. Chang. 1984. Endosymbionts of insects. In N. Kreig (ed) Bergey's Manual of Systematic Bacteriology. Williams and Wilkins, Baltimore.

de Renobales, M., R.O. Ryan, C.R. Heisler, D.L. Mc Lean and G.J. Bloomquist.
1986. Linoleic Acid Biosynthesis in the pea aphid Acyrthosiphon pisum (Harris). Arch.
Insect Biochem. Physiol. 3: 193-203.

de Renobales, M., C. Cripps, and M. Kinsey. 1990. Lipid biosynthesis in adult *Acyrthosiphon pisum*: effect of age and symbiont population. Arch. Insect Biochem Physiol. 14: 85-92.

Dillwith. J.W., R.C. Berberet, D.K. Bergman, P.A. Neese, R.M. Edwards, and R.W. McNew. 1991. Plant biochemistry and aphid populations: studies on the spotted alfalfa aphid, *Therioaphis maculata*. Arch. Insect Biochem. Physiol. 17: 235-251.

Oklahoma State University Library

Dillwith, J.W., P.A. Neese, and D.L. Brigham. 1993. Lipid biochemistry in aphids.

pp. 389-434. In D.W. Stanley-Samuelson and D.R. Nelson [eds.], Insect lipids:

chemistry, biochemistry, and biology. University of Nebraska Press, Lincoln.

**Dixon, A.F.G. 1958.** The escape response shown by certain aphids to the presence of the coccinellid *Adalia decempunctata* (L.) Trans. R. Entomol. Soc. Lond. 110: 319-334.

Ehrhardt, P. 1968. Die wirkung verschiedener spurenelemente auf wachstum,

reproduktion und symbionten von Neomyzus circumflexus Buckt. (Aphididae,

Homoptera, Insecta) bei kunstlicher Ernahrten. Zeitschrift für Vergleichende Physiol.

58: 47-75.

Faeth, S.H. 1988. Plant-mediated interactions between seasonal herbivores: enough for evolution or coevolution? *In* Chemical mediation of coevolution. Academic Press, San Diego.

Faeth, S.H. 1992. Do plants manipulate the third trophic level?, pp. 361-362. In Proceedings, 8th International Symposium Insect-Plant Relationships. Kluwer, Dordrecht.

Febvay, G., J.F. Pageauz, and G. Bonnet. 1992. Lipid composition of the pea aphid, Acyrthosipon pisum (Harris) (Homoptera: Aphididae), reared on host plant and on artificial media. Arch. Insect Biochem. Physiol. 21:103-118.

Ferran, A., M. O. Cruz de Boelpaepe, L.A. Buscarlet, M.M. Larroque, and H.

Schanderl. 1984. Les relations trohiques entre les larvaes de la coccinelle Semiadalia undecimnotata Schn. et le puceron Myzus persicae Sulz: generalisation a d'autres couples "proiepredateur" et influence des conditions d'elevage de l'auxiliaire. Acta Oecologia 5: 85-97. Oklahoma State University Library

Giles, K. L. 1992. Seasonal occurrence and impact of alfalfa weevil natural enemies in Iowa. MS Thesis, Iowa State University.

Giles, K.L., J.J. Obrycki, and T.A. Degooyer. 1994. Prevalence of predators
associated with Acyrthosiphon pisum (Homoptera: Aphididae) and Hypera postica
Gyllenhal (Coleoptera: Curculionidae) during growth of the first crop of alfalfa. Biol.
Control. 4: 170-177.

Giles, K.L., R.D. Madden, M.E. Payton, and J.W. Dillwith. 2000. Survival and development of *Chrysoperla rufilabris* (Neuroptera: Chrysopidae) supplied with pea

aphids (Homoptera: Aphididae) reared on alfalfa and faba bean. Environ. Entomol. 29(2): 304-311.

Griffiths, G.W. and S.D. Beck 1977. In vivo sterol biosynthesis by pea pahid symbiotes as determined by digitonin and election microscopic autoradiography. Cell and Tissue Research, pp. 176: 179-190.

Gutierriez, A. P., J.U. Baumgaertner, and K.S. Hagen. 1981. A conceptual model for growth, development, and reproduction in the ladybird beetle *Hippodamia convergens* (Coleoptera: Coccinellidae). Can.Entomol. 113:21-33.

Hagen, K.S. 1987. Nutritional ecology of terrestrial insect predators, pp. 533-577. In F. Slansky and J. Rodriquez, Nutritional ecolgy of insects, mites, spiders, and related invertebrates. Wiley, New York.

Oklahoma State University Library

Hariri, G. 1966. Changes in metabolic reserves of three species of aphidophagous Coccinellidae (Coleoptera) during metamorphosis. Entomol. Exper. Appl. 9: 349-358.

Harper, A. M., and M.S. Kaldy. 1978. Amino acid composition and other nutritional constituents of pea aphids, *Acyrthosipon pisum* (Hemiptera (Homoptera): Aphididae), and their hosts, broad beans and alfalfa. Can. Entomol. 110: 381-384.

Harrington, C.D. 1945. Biological races of the pea aphid. J. Econ Entomol. 38: 12-22.

Hodek, I. 1962. Essential and alternative food in insects. 11th Int. Congr. Entomol.

Vienna. 2: 696-697.

Hodek, I. 1967. Bionomics and ecology of predaceous Coccinellidae. Annu. Rev. Entomol. 12: 79-104.

Hodek, I. 1973. Biology of coccinellidae. Dr. W. Junk Publishers, Hague.

Hodek, I. 1993. Habitat and food specificity in aphidophagous predators. Biocontrol Sci. Tech. 3: 91-100.

Hodek, I. and A. Honek. 1996. Ecology of coccinellidae. Kluwer, Dordrecht.

Houk, E.J., G.W. Griffiths, and S.D. Beck. 1976. Lipid metabolism in the symbiotes of the pea aphid, *Acyrthosiphon pisum*. Compar. Biochem.and Physiol. 54: 427-431.

Houk, E.J. and G.W.Griffiths. 1980. Intracellular symbiotes of the Homoptera. Ann. Rev. Entomol. 25: 161-187.

Hukusima, S. and T. Ohwaki. 1972. Further notes on feeding biology of *Harmonia* axyridis Pallas (Coleoptera: Coccinellidae). Res. Bull. Fac. Agric. Gifu Univ. 33: 75-82.
Kaddou, I. K. 1960. The feeding behavior of *Hippodamia quinquesignata* (Kirby)

Onlahoma State University Library

larvae. Univ. Calif. Publ. Entomol. 16: 181-230.

Kareiva, P., and R. Sahakian. 1990. Tritrophic effects of a simple architectural mutation in pea plants. Nature. 345: 433-434.

Karner, M.A., and G.R. Manglitz. 1985. Effects of temperature and alfalfa cultivar on pea aphid (Homoptera: Aphididae) fecundity and feeding activity of convergent lady beetle (Coleoptera: Coccinellidae). J. Kans. Entomol. Soc. 58: 131-136.

Kawauchi, S. 1979. Effects of prey density on the rate of prey consumption,
development and survival of *Propylea japonica* Thunberg (Coleoptera: Coccinellidae).
Kontyu. 47: 204-212.

Kawauchi, S. 1981. The number of oviposition, hatchability and the term of oviposition of *Propylea japonica* Thunberg (Coleoptera: Coccinellidae) under different food conditions. Kontyu. 49: 183-191.

Kawauchi, S. 1991. Selection for highly prolific females in three aphidophagous coccinellids. pp.177-181. *In* Polgar L., Chambers R.J., Dixon A. F. G., Hodek I. [eds] Behaviour and Impact of Aphidophaga. SPB Acad. Publ., The Hague.

Kirby, R. D. and L.E. Ehler. 1977. Survival of *Hippodamia convergens* in grain sorghum. Environ. Entomol. 6: 777-780.

Metcalf, R.L. and R. A. Metcalf. 1993. Destructive and useful insects: their habitats and control. McGraw-Hill, New York.

Michaels, G. J., and R. V. Flanders. 1992. Larval development, aphid consumption and oviposition for five imported coccinellids at constant temperature on Russian wheat aphids and greenbugs. Southwest. Entomol. 17: 233-243

Miller, H., D.R. Porter, J.D. Burd, D.W. Mornhinweg, and R.L. Burton. 1994. Pysiological effects of Russian Wheat Aphid (Homoptera: Aphididae) on resistant and susceptible barly. J. Econ. Entomol. 87: 493-499. Onlahoma State University Library

Mills, N.J. 1981. Some aspects of the rate of increase of a coccinellid. Ecol. Entomol. 6: 293-299.

Minks, A.K. and P. Harrewijn. 1987. Aphids. Their biology, natural enemies and control. Elsevier Science Publishers B.V., Amsterdam.

Neese, P.A. 1995. Fatty acid metabolism the pea aphid, *Acyrthosiphon pisum* (Harris): regulation in relation to host plant. Ph.D dissertation, Oklahoma State University, Stillwater.

Obata, S. and T. Hidaka. 1987. Ejection and ingestion of the spermatophore by the female beetle, *Harmonia acyridis* Pallas (Coleoptera: Coccinellidae). Can. Entomol. 119: 603-604.

**Obatake, H. and H. Suzuki.** 1985. On the isolation and identification of canavanine and ethanolamine contained in the young leaves of black locus, *Robinia pseudoacacia*, lethal for the ladybeetle, *Harmonia axyridis*. Tech. Bull. Fac. Agr., Kagawa Univ. 36: 107-115.

Obrycki, J.J. and M.J. Tauber. 1978. Thermal requirements for development of *Coleomegilla maculata* (Coleoptera: Coccinellidae) and its parasite *Perilitus coccinellae* (Hymenoptera: Braconidae). Can. Entomol. 110: 407-412.

Obrycki, J.J. and M. J. Tauber. 1982. Thermal requirements for the development of *Hippodamia convergens* (Coleoptera: Coccinellidae). Ann. Entomol. Soc. Am. 75: 678-683.

Obrycki, J.J., A.M. Ormord, and K.L. Giles. 1997. Partial life table analysis for larval *Coleomegilla maculata* (Degeer) and *Coccinella septempunctata* L. (Coleoptera: Coccinellidae) in alfalfa. J. Kans. Entomol. Soc. 70: 339-346.

Obrycki, J.J. and C.J. Orr. 1990. Suitability of three prey species for nearctic populations of *Coccinella septempunctata*, *Hippodamia variegata*, and *Propylea quatuordecimpunctata* (Coleoptera: Coccinellidae). J. Econ. Entomol. 83: 1292-1297.

Obrycki, J.J., K.L. Giles, and A. M. Ormord. 1998. Interactions between an introduced and indigenous coccinellid species at different prey densities. Oecologia (Berl.) 117: 279-285.

Obrycki, J.J., and T. J. Kring. 1998. Predaceous coccinellidae in biological control. Annu. Rev. Entomol. 43: 295-321.

**Okamoto, H. 1966.** Three problems of prey specificity of aphidophagous coccinellids. pp. 45-46. *In*: Hodek I. [ed.]: Ecology of aphidophagous insects. Acadamia, Prague.

Okrouhla, M., S. Chakrabarti, and I. Hodek. 1983. Developmental rate and feeding capacity in *Cheilomenes sulphura* (Coleoptera: Coccinellidae). Vest. Cs. Spolec. Zool. 47: 105-117.

Olszak, R.W. 1986. Suitability of three aphid species as prey for *Propylea* quatuordecimpunctata, pp. 51-55. *In*: Hodek I. [ed.]: Ecology of Aphidophaga. Academia, Prague.

Olszak, R.W. 1988. Voracity and development of three species of Coccinellidae, preying upon different species of aphids. *In* Niemczyk E., Dixon A. F. G. [eds]: Ecology and Effectiveness of Aphidophaga. SPB Acad. Publ., The Hague. 47-53.

Ormond, A.M. 1994. Interactions between larval Coccinella septempunctata L. and Coleomegilla maculata (DeGeer) (Coleoptera: Coccinellidae). MS Thesis, Iowa State University.

Oviahoma State University Library

Phoofolo, M. W. and J.J. Obrycki. 1997. Comparative Prey Suitability of Ostrinia nubialis eggs and Acyrthosipon pisum for Coleomegilla maculata. Biol. Control. 9: 167-172.

Pimentel, D., and A.G. Wheeler. 1973. Influence of alfalfa resistance on a pea aphid population and its associated parasites, predators, and competitors. Environ. Entomol. 2: 1-11.

**Power, M. 1992.** Top-down and bottom-up forces in food webs: do plants have a primacy? Ecology. 73: 733-746.

Price, P.W. 1997. Insect Ecology. Wiley, New York.

Radwan, Z. and G. L. Lovei. 1983. Aphids as prey for the coccinellid *Exochomus* quadripustulatus. Entomol. Exp. Appl. 34: 283-286.

Rhamhalinghan, M. 1987. Seasonal variations in ovariolar output in *Coccinella* septempunctata L. (Coleoptera: Coccinellidae). pp. 149-157. *In* Palanichamy S. [ed.]:
Proc. 5<sup>th</sup> Indian Symposium Invert. Reprod., P.G. & Res. Dept. Zool. A. P. A. College of Arts and Culture, Palani, India.

Rice, M.E., and G.E. Wilde. 1989. Antibiosis effect of sorghum on the convergent lady beetle (Coleoptera: Coccinellidae), a third-trophic level predator of the greenbug. J. Econ. Entomol. 82: 570-573.

Rodriguez-saona, C. and J.C. Miller 1994. Life history traits in *Hippodamia* convergens (Coleoptera: Coccinellidae) after selection for fast development. Biol. Control. 5: 389-396.

Rodriguez-saona, C. and J.C. Miller. 1999. Temperature-dependent effects on development, mortality, and growth of *Hippodamia convergens* (Coleoptera:

Coccinellidae). Environ. Entomol. 28: 518-522.

Semyanov, V. P. 1970. Biological properties of *Adalia hipunctata* L. (Coleoptera: Coccinellidae) in conditions of Leningrad region. Zashch. Rast. Vredit. Bolez. 127: 105-112. Oviahoma State University Library

Simpson, R.G. and C.C. Burkhardt. 1960. Biology and evaluation of certain predators of *Therioaphis maculata* (Buckton). J. Econ. Entomol. 53: 89-98.

Smith, B.C. 1965a. Growth and development of coccinellid larvae on dry foods

(Coleoptera: Coccinellidae). Can. Entomol. 97: 760-768.

Smith, B.C. 1965b. Effects of food on the longevity, fecundity, and development of adult coccinellids (Coleoptera: Coccinellidae). Can. Entomol. 97: 910-918.

Smith, B.C. 1965c. Differences in Anatis mali Auct. and Coleomegilla maculata lengi Timberlake to changes in the quality and quantity of the larval food (Coleoptera: Coccinellidae). Can. Entomol. 97: 1159-1166.

Smith, B.C. 1965d. Variation in weight, size, and sex ratio of coccinellid adults (Coleoptera: Coccinellidae). Can. Entomol. 98: 639-644.

Souissi, R., and B. Le Ru. 1997. Effect of host plants on fecundity and development if *Apoanagyrus lopezi*, and endoparasitoid of the cassava mealybug, *Phenacoccus maihoti*. Entomol. Exp. Appl. 82: 235-238.

Srivastava, P. N., and J.L. Auclair. 1971. An improved chemically defined diet for the pea aphid, *Acyrthosipon pisum*. Ann. Entomol. Soc. Am. 64: 474-478.

Starks, K.J., R. Muniappan, and R.D. Eikenbary. 1972. Interaction between plant resistance and parasitism against the greenbug on barley and sorghum. Ann. Entomol. Soc. Am. 65: 650-655.

Stewart, L. A., A. F. G. Dixon, Z. Ruzicka, and G. Iperti. 1991. Clutch and egg size in ladybird beetles. Entomophaga. 36: 329-333.

Storch, R.H. 1976. Prey detection by fourth stage Coccinella transversoguttata larvae (Coleoptera: Coccinellidae). Anim. Behav. 24: 690-693.

Takeda, S., S. Hukusima, and H. Yamada. 1964. Seasonal abundance in coccninellid beetles. Res Bull. Fac. Agric. Gifu. Univ. 19: 55-63.

van Emden, and S. D. Wratten. 1990. Tritrophic interactions involving plants in the biological control of aphids. pp. 29-44. *In* Proceedings Aphid-Plant Interactions:
Populations to Molecules. MP-132. Oklahoma Agricultural Experimentation Station,
Oklahoma State University, Stillwater OK.

Wratten, S. D. 1973. The effectiveness of the coccinellidae beetle, Adalia bipunctata(L.), as a predator of the lime aphid, Eucallipterus tiliae L. J. Anim. Ecol. 42: 785-802.

## CHAPTER III

PREIMAGINAL SURVIVAL AND DEVELOPMENT OF COLEOMEGILLA MACULATA (DEGEER) AND HIPPODAMIA CONVERGENS GUERIN-MENEVILLE (COLEOPTERA: COCCINELLIDAE) REARED ON ACYRTHOSIPHON PISUM HARRIS: EFFECTS OF HOST PLANTS. THREE CONTRACTOR CONVERSION OF THE

Abstract Coleomegilla maculata (DeGeer) and Hippodamia convergens Guerin-Meneville larvae were supplied daily with approximately 1.2, 2.2, 4.3, 8.2, or 16.4 mg of Acyrthosiphon pisum Harris reared on either Medicago sativa L. ('OK08') or Vicia faba L. ('Windsor') maintained at 22°C and a photoperiod of 16:8 (L: D). Myristic acid and total fatty acid content (µg/mg aphid fresh weight) were confirmed to be 6.3 and 2.7 times greater, respectively, in A. pisum reared on M. sativa as compared to V. faba, resulting in a 1.17 fold increase in caloric content. Chi-square analysis indicated significant differences in survival between host plants at low daily prey levels (1.2 mg and 2.2 mg) for both C. maculata and H. convergens, but no differences were observed at higher prey levels. When A. pisum reared on M. sativa were supplied to C. maculata and H. convergens larvae at low prey levels, preimaginal developmental times were significantly reduced compared with those supplied with A. pisum reared on V. faba at the same prey levels. At higher daily A. pisum levels, C. maculata and H. convergens developmental times were not significantly different between host plants. At lower daily prey levels, C. maculata and H. convergens elliptical body area was larger when supplied with A. pisum reared on M. sativa, but similar in body area at higher daily prey levels. Convergence of survival ratios, developmental times, and body areas for C. maculata and H. convergens at high (less limiting) prev levels supports the hypothesis that differences in prev nutritional value between A. pisum reared on M. sativa and V. faba are quantitative and appear to be primarily influenced by differences in A. pisum myristic acid content.

Children and Child Interstity & Private

### Introduction

Because plants can affect third trophic level processes, understanding the interactions among plants, herbivores, and predators is necessary when predicting predator-prey relationships (Faeth 1992). Plants may influence predators through effects on herbivore population density, by altering the access to herbivores and increasing prey capture; or by changing suitability of herbivorous prey (Price 1997). Chemical constituents of plants may result in toxic or nutritionally unsuitable herbivorous prey, and may affect predator populations by increasing mortality, increasing developmental times, or reducing fecundity (Power 1992). Despite evidence that plants affect third trophic level processes, very few studies have investigated the mechanisms of these tritrophic interactions (Hodek and Honek 1996, Obrycki and Kring 1998).

Ontering and a believe and the server of the

Pea aphid, Acyrthosiphon pisum Harris, growth and reproductive performance varies with respect to host plant (Bergman et al. 1990). Acyrthosiphon pisum reared on faba beans (Vicia faba L. c.v. 'Windsor') are larger and reproduce faster than those reared on alfalfa (Medicago sativa L. cv. 'OK08') (Bergman et al 1990). Biochemical processes for A. pisum, including fatty acid storage, are influenced greatly with varied plant species and cultivars (Bergman et al. 1990, Febvay et al. 1992, Dillwith et al. 1993). Pea aphids reared on M. sativa store significantly more energy in the form of triglycerides, as compared to those reared on V. faba. Two to six fold increases in myristic acid content (µg/mg of aphid) are primarily responsible for the increase in total fatty acid for A. pisum reared on M. sativa (Bergman et al. 1990, Neese 1995, Giles et al. 2000). These differences in myristic acid content are primarily due to metabolic responses of the aphids in response to variations in suitability of host plants.

Differences in the nutritional quality of host plants can affect herbivore versus predator interactions and monitoring the nutritional changes of herbivorous prey is essential for evaluating prey suitability for predators (Giles et al. 2000). Myristic acid storage influences the caloric content and thus nutritional value of *A. pisum* and may have an effect on the population dynamics of predators (Giles et al. 2000). For example, Bashir (1973) demonstrated that higher levels of myristic acid in artificial diets promote faster developing larvae, increased size of adults, and higher fecundity for *Olla abdomalis* Say (Coleoptera: Coccinellidae). The effect of *A. pisum* on survival and development of Coccinellidae has been evaluated for several species (Hodek and Honek 1996, Obrycki et al. 1998). However, little is known about the effects of host plants on nutrient content of *A. pisum*, and subsequent population dynamics of Coccinellidae.

The goal was to describe interactions of *A. pisum* with each of two species of Coccinellidae as influenced by host plant (*M. sativa* or *V. faba*). Specifically, I evaluated the role that varied myristic acid sequestration in *A. pisum*, as influenced by host plants, has on the survival and development of *Coleomegilla maculata* (DeGeer) and *Hippodamia convergens* (uerin-Meneville). Allahama Chata Buharolu i thrang

Both *H. convergens* and *C. maculata* can survive, develop, and reproduce on *A. pisum. Hippodamia convergens* and *C. maculata* were chosen for this study because of their differences in prey specificity; *H. convergens* is primarily aphidophagous *and C. maculata* is polyphagous (Hodek and Honek 1996). This comparison in prey specificity may help to determine whether the observed differences in prey nutritional value derived from different host plants has a greater effect on more host specific predators as opposed to more generalist predators.

Increasing prey levels (mg *A. pisum*/day) from aphid colonies on different host plants were evaluated in an effort to limit prey and evaluate if differences in prey nutritional value were quantitative or qualitative. Quantitative differences in prey nutritional value are simply differences in the total available useable calories as influenced by changes in nutritional components such as myristic acid. Qualitative differences in prey nutritional value occur when less suitable prey lack essential nutrients or contain compounds that may be toxic to predators. For my study, quantitative differences in nutritional value of *A. pisum* reared on the two host species would be evident if survival and development of *C. maculata* and *H. convergens* differed depending upon aphid host plants (*M. sativa* and *V. faba*) at low (limiting) prey levels, but were similar at high (less limiting) prey levels.

International Antonio Station Contraction Contraction

#### Materials and Methods

Aphid and coccinellidae colonies. Pea aphids were reared on *V. faba* L. cv. 'Windsor' and used as the infestation source for a colony maintained on *M. sativa* cv. 'OK08'. Aphid colonies were maintained on their respective host plants in separate growth chambers at 22°C and a photoperiod of 16:8 (L: D). Periodic analysis of fatty acid content was performed using gas chromatography (Bergman et al. 1991) on samples from each colony (n = 15-22 samples of ten-aphids) to measure variability within colonies during the experiment. Bomb calorimetry was used to measure caloric content of *A. pisum* from both colonies (n = three 5-g samples per colony). Protein content for *A. pisum* from each colony was quantified using proximate analysis (Official A. O. A. C. methods) (n = three pooled 5-g samples from each colony).

Adult *C. maculata* and *H. convergens* were collected from alfalfa fields. Twenty mating pairs of *C. maculata* and 16 pairs of *H. convergens* were maintained in half-pint cardboard ice cream containers with a fine mesh cover in a chamber at 24°C and a photoperiod of 16:8 (L: D). Each pair was provided daily with an unlimited supply of *A. pisum* reared on faba beans, a moist cotton ball, and a supplementary diet of wheat-yeast-honey mixture.

Lady Beetle Feeding Studies. Eggs from each female were collected daily, placed in 5-ml glass vials stopped with cotton, and incubated in a table-top environmental chamber at 24°C and a photoperiod of 16:8 (L:D). Upon eclosion, larvae reaching the second instar were placed individually in vials stopped with cotton and fed one of the following daily diet treatments (mean  $\pm$  SE): 2 aphids ( $1.2 \pm 0.03$  mg), 4 aphids ( $2.2 \pm$ 0.06 mg), 7 aphids ( $4.3 \pm 0.12$  mg), 14 aphids ( $8.2 \pm 0.18$  mg), or 28 aphids ( $16.4 \pm 0.28$ mg) per day reared on *M. sativa*, or 1 aphid ( $1.2 \pm 0.06$  mg) 2 aphids ( $2.1 \pm 0.05$  mg), 5 aphids ( $4.3 \pm 0.09$  mg), 10 aphids ( $8.2 \pm 0.06$  mg), or 20 aphids ( $16.4 \pm 0.24$  mg) reared on *V. faba*. For similar dietary treatments, the weights of *A. pisum* provided per day from *M. sativa* did not differ significantly (P = 0.473) from the weights of the aphids reared on *V. faba*. Consistency of weights of aphids from each colony was maintained by weighing samples of aphids throughout the experiment. To eliminate potential difficulties in prey finding at the first instar, only larvae that survived to the second instar were used for this study. A total of 54 individuals (second instars) were assigned to each treatment.

Abbahama Atata Butterent Provider

Because the fatty acid composition of pea aphids does not significantly vary significantly among apterous life stages from either host plant (Neese 1995), apterous adults and late (4<sup>th</sup>) stage nymphs were used as prey. I carefully used a consistent size of

aphid for feeding. Approximately 16 mg (16.4) was chosen as the highest daily prey level because it represented an adequate diet for maximal developmental rates but is well below the daily consumption capabilities of these predators (Obrycki and Orr 1990, Hodek and Honek 1996, Obrycki et al. 1998). All aphids for each treatment were consumed within 24 hours by the lady beetles at the fourth instar. This upper prey level (16.4 mg) eliminates the effects of satiation and allows the effect of prey levels to be analyzed quantitatively. I randomly assigned larvae from all parental lines to all treatments.

The larvae were checked daily to record mortality, molting, pupation, and adult emergence. Mean survival and developmental times for each life stage were calculated for each treatment. Upon adult emergence, sex was determined, and body length and width were measured. Body length and width were used to calculate elliptical body area [ $\Pi$ ×1/2 (body length) × 1/2 (body width) (Obrycki et al. 1998)]. Autoria man Andra Statisments - Preserve

Statistical Analysis. All analyses were performed using SAS version 6.12 for windows (SAS Institute 1996). A 0.05 significance level was chosen for all statistical analyses. Total fatty acid and myristic acid contents were compared among aphids from both colonies by analysis of variance (PROC MIXED). PROC MIXED was used because it does not assume equal variance among treatments.

Ratios for larval survival, pupal survival, preimaginal survival and sex were compared among treatments and between host plants using  $\chi^2$  analysis (PROC FREQ) or Fisher's exact test (two-tailed) when 50% of the cells had expected counts less than 5.

Developmental times (days) and adult body area (mm<sup>2</sup>) among treatments were analyzed by analysis of variance (PROC MIXED). PROC MIXED was used because it supplies an ANOVA with both random and fixed effects. Because parental line may be a

source of experimental error, parent line was included in analyses as a random factor. The data were pooled for analysis because preliminary analysis showed no significant interactions for sex of adults or parental line on developmental times and adult body area. Linear relationships among developmental times, adult body area and mg of aphids per day were analyzed by regression analysis (PROC GLM) for each host plant.

Voucher Specimens. Voucher specimens (C. maculata and H. convergens adults) are deposited in the Department of Entomology and Plant Pathology museum at Oklahoma State University, Stillwater.

#### Results

Aphid colonies. There were significant differences between aphids from alfalfa versus faba bean both in total fatty acid (F = 53.17; df = 2, 24; P < 0.001) and myristic acid (F = 38.27; df = 2, 24; P = 0.001) content (Table 1). Acyrthosiphon pisum reared on *M. sativa* had an average ( $\pm$  SE) total fatty acid content of 17.96  $\pm$  1.7 µg per mg and an average myristic acid content of 12.62  $\pm$  1.4 µg per mg fresh weight. The average total fatty acid and myristic acid content for *A. pisum* reared on *V. faba* was 6.59  $\pm$  0.4 and 2.01  $\pm$  0.3 µg per mg, respectively. The calorie content of *A. pisum* also varied significantly acid (F = 259.01; df = 2, 6; P < 0.001). For *A. pisum* reared on *M. sativa*, the average ( $\pm$  SE) calories per mg of aphid fresh weight was 1.195  $\pm$  0.009. For aphids reared on *V. faba*, the average ( $\pm$  SE) calories per mg of aphid fresh weight was 1.021  $\pm$  0.029. Proximate analysis of pooled samples revealed that *A. pisum* reared on *M. sativa* contained 10.9 percent protein and those reared on *V. faba* contained 10.6 percent

Oblahama Claim I bet much a the same

Coleomegilla maculata survival and sex ratio. Coleomegilla maculata survival increased with increasing daily prey levels from both host plants. Chi-square analysis with Fisher's exact test indicated a significant difference in the ratio of surviving *C. maculata* larvae with varied prey levels, but no significant differences between host plants at any one prey level (Tables 2 and 3). Chi-square analysis with Fisher's exact test indicated a significant differences in pupal and preimaginal survival for *C. maculata*. There were also significant differences in pupal ( $\chi^2 = 8.472$ ; df = 1; *P* = 0.004) and preimaginal survival ( $\chi^2 = 8.704$ ; df = 1; *P* = 0.003) between host plants for the 1.2-mg prey levels (Tables 2 and 3). Larval, pupal and preimaginal survival ratios increased greatly before plateauing across the 8.2 and 16.4-mg prey levels (Table 3). Chi-square analysis with Fisher's exact test indicated a significant difference among all prey levels in the ratio of *C. maculata* females, however there were no significant differences between host plants (Tables 2 and 3).

Andrew Brits State I better the Contractor

*Hippodamia convergens* survival and sex ratio. As daily prey levels from both host plants increased, so did *H. convergens* survival. Chi-square analysis with Fisher's exact test indicated significant differences among prey levels in the ratio of surviving *H. convergens* larvae reared on faba beans, however no significant effects of prey level were detected for *H. convergens* larvae reared on alfalfa (Table 2). There were significant differences among prey levels in the ratio of *H. convergens* surviving the pupal stage and total preimaginal survival for both host plants (Table 2). Chi-square analysis with Fisher's exact test indicated significant differences in *H. convergens* larval, pupal and preimaginal survival between host plants at the lower prey levels (Table 4). There were significant differences between host plants in larval, pupal and preimaginal survival for the 1.2 mg

prey levels ( $\chi^2 = 37.133$ ; df = 1; P < 0.001;  $\chi^2 = 8.975$ ; df = 1; P = 0.003;  $\chi^2 = 33.753$ ; df = 1; P < 0.001, respectively) and significant differences in larval and preimaginal survival for the 2.1 or 2.2 mg prey levels ( $\chi^2 = 7.053$ ; df = 1; P = 0.008;  $\chi^2 = 7.782$ ; df = 1; P = 0.005, respectively; Table 4). Larval, pupal and preimaginal survival ratios increased greatly before plateauing between the 8.2 and 16.4-mg prey levels (Table 4). Chi-square analysis with Fisher's exact test indicated a significant difference among prey levels in the ratio of *C. maculata* females, however there were no significant due to source of aphids (Tables 2 and 4).

*Coleomegilla maculata* development. For *C. maculata*, larval and total preimaginal developmental times were significantly different among daily prey levels and between host plants, and the interaction between host plants and daily prey level was significant (Table 5; Figs. 1 and 2). There was a significant curvilinear relationship of decreasing developmental times and increasing prey levels from both alfalfa (larval:  $r^2 = 0.561$ ; df = 2, 192; *P* < 0.0001; preimaginal:  $r^2 = 0.506$ ; df = 2, 200; *P* < 0.0001) and faba beans (larval:  $r^2 = 0.713$ ; df = 2, 182; *P* < 0.0001; preimaginal:  $r^2 = 0.600$ ; df = 2, 202; *P* < 0.0001; Figs. 1 and 2).

Allahama Chata I bal much a the same

At the 1.2-mg (P < 0.0001), 2.1 or 2.2-mg (P < 0.0001) and 16.4-mg (P = 0.0343) daily prey levels, larval developmental times were significantly reduced for C. maculata supplied with A. pisum reared on M. sativa versus V. faba (Fig. 1). Total preimaginal developmental times were shorter for C. maculata supplied the 1.2-mg (P < 0.0001), 2.1 or 2.2-mg (P < 0.0001) and 4.3-mg (P = 0.0099) daily prey levels with aphids from alfalfa (Fig. 2). The minimum number of days ( $\pm$  SE) required for larval and preimaginal development for C. maculata supplied with A. pisum reared on alfalfa were 13.2  $\pm$  0.4 and 20.7  $\pm$  0.4, respectively (16.4-mg daily prey level; Figs. 1 and 2). The maximum number of days were 23.2  $\pm$  0.5 and 29.5  $\pm$  0.5, respectively (1.2-mg daily prey level; Figs. 1 and 2). The minimum number of days ( $\pm$  SE) required for larval and preimaginal development for *C. maculata* supplied with *A. pisum* reared on faba beans were 14.2  $\pm$  0.4 and 21.6  $\pm$  0.4, respectively (16.4-mg daily prey level; Figs. 1 and 2). The maximum number of days were 27.4  $\pm$  0.6 and 33.4  $\pm$  0.8, respectively (1.2-mg daily prey level; Figs. 1 and 2).

For C. maculata supplied with A. pisum from either of the colonies, pupal developmental times (days  $\pm$  SE), which ranged from 4.3  $\pm$  0.2 to 5.1  $\pm$  0.3, were not significantly different among daily prey levels or between host plants, and no significant interactions were detected (Table 5).

Allahama Clain I better the I thereit

*Hippodamia convergens* development. For *H. convergens* supplied with *A. pisum* reared on either alfalfa or faba beans, larval and total preimaginal developmental times were different among daily prey levels and between host plants and interactions among host plants and daily prey levels were significant (Table 5; Figs. 3 and 4). There was a significant curvilinear relationship of decreasing developmental times with increasing prey levels from both alfalfa (larval:  $r^2 = 0.669$ ; df = 2, 218; P < 0.0001; preimaginal:  $r^2 =$ 0.622; df = 2, 211; P < 0.0001) and faba (larval:  $r^2 = 0.685$ ; df = 2, 187; P < 0.0001; preimaginal:  $r^2 = 0.703$ ; df = 2, 174; P < 0.0001; Figs. 3 and 4).

At all prey levels, larval (P < 0.0001) and preimaginal (P < 0.0001) developmental times were significantly shorter for *H. convergens* supplied with *A. pisum* reared on alfalfa versus faba beans (Figs. 3 and 4). The minimum number of days ( $\pm$  SE) required for larval and preimaginal development for *H. convergens* supplied with *A. pisum* reared on alfalfa were  $11.2 \pm 0.5$  and  $19.9 \pm 0.5$ , respectively (16.4-mg daily prey level; Figs. 3 and 4). The maximum number of days were  $23.2 \pm 0.5$  and  $31.3 \pm 0.5$ , respectively (1.2-mg daily prey level; Figs. 3 and 4). The minimum number of days ( $\pm$  SE) required for larval and preimaginal development when supplied with *A. pisum* reared on faba beans were  $12.3 \pm 0.4$  and  $21.1 \pm 0.5$ , respectively (16.4-mg daily prey level; Figs. 3 and 4). The maximum number of days were  $31.9 \pm 0.7$  and  $40.2 \pm 1.0$ , respectively (1.2-mg daily prey level; Figs. 3 and 4).

For *H. convergens* supplied with *A. pisum* from either alfalfa or faba beans, pupal developmental times (days  $\pm$  SE) which ranged from 5.2  $\pm$  0.2 to 6.1  $\pm$  0.3 were not significantly different among daily prey levels or between host plants, and no significant interactions were detected (Table 5).

Aldahama Clain I Internette I thereit

Coleomegilla maculata body size. For C. maculata supplied with A. pisum reared on M. sativa or V. faba, adult elliptical body area (mm<sup>2</sup>) significantly differed between host plants and among daily prey levels and a significant interaction between daily prey level and host plants was detected (Table 5, Fig. 5). There was a significant curvilinear relationship of increasing body area and increasing prey levels from alfalfa ( $r^2 =$ 0.299; df = 2, 182; P < 0.0001) and faba beans ( $r^2 = 0.530$ ; df = 2, 195; P < 0.0001; Fig. 5).

At the 2.1 or 2.2-mg and 4.3-mg daily prey levels, body area was significantly larger for *C. maculata* supplied with *A. pisum* reared on alfalfa (P < 0.0090; Fig. 5). For those supplied pea aphids reared on alfalfa, body area ranged from 14.4 ± 0.4 (16.4-mg daily prey level) to 9.5 ± 0.5 (1.2 mg daily prey level; Fig. 5). For those supplied with pea

aphids reared on faba beans, body area ranged from  $15.2 \pm 0.3$  (16.4-mg daily prey level) to  $8.2 \pm 0.6$  (1.2-mg daily prey level; Fig. 5).

*Hippodamia convergens* body size. For *H. convergens* supplied with *A. pisum* reared on *M. sativa* or *V. faba*, adult elliptical body area (mm<sup>2</sup>) significantly differed between host plants and among daily prey levels, however, a significant interaction between daily prey level and host plants was not detected (Table 5, Fig. 6). There was a significant curvilinear relationship of increasing body area and increasing prey levels from alfalfa ( $r^2 = 0.667$ ; df = 2, 200; P < 0.0001) and faba beans ( $r^2 = 0.685$ ; df = 2, 155; P < 0.0001; Fig. 6).

At the 1.2-mg, 2.1or 2.2-mg and 4.3-mg daily prey levels, body area was larger for *H. convergens* supplied with *A. pisum* reared on alfalfa (P < 0.0497; Fig. 6). For those supplied pea aphids reared on alfalfa, body area (mm ± SE) ranged from 18.5 ± 0.4 (16.4-mg daily prey level) to  $9.7 \pm 0.4$  (1.2-mg daily prey level; Fig. 6). For those supplied with aphids reared on faba beans, body area ranged from 18.4 ± 0.4 (16.4-mg daily prey level) to  $7.5 \pm 1.0$  (1.2-mg daily prey level; Fig. 6). (Af\dditional data are included in appendix pg. 127).

Aldahama Clain I later and I therein

#### Discussion

Effect of Prey Levels and Host Plant on *C. maculata* and *H. convergens*. Studies showing decreased developmental times and higher survivorship have demonstrated that aphids, including *A. pisum*, are very suitable larval prey for *C. maculata* and *H. convergens* (Smith 1965, Karner and Manglitz 1984, Phoofolo and Obrycki 1997, Obrycki et al. 1997, Eigenbrode et al. 1998). However, low prey levels and consumption of less suitable aphid prey during larval stages can result in lower survival, longer developmental

times, and decreased weight and size in Coccinellidae (Smith 1965, Mills 1981, Hodek and Honek 1996, Phoofolo and Obrycki 1997, Obrycki et al. 1998).

In this study, decreasing prey levels resulted in significantly reduced survival of both C. maculata and H. convergens. My results of C. maculata and H. convergens preimaginal survivorship compare closely with those of Obrycki et al. (1998).

Coleomegilla maculata fed the 1.2-mg daily prey level had significantly higher pupal and total preimaginal survival when provided aphids from alfalfa versus faba bean. There was no significant difference at higher prey levels. Similarly *H. convergens* fed the 1.2-mg daily prey level of aphids reared on alfalfa had significantly higher larval, pupal, and preimaginal survival. Increased survival was also observed for *H. convergens* larval and total preimaginal periods at the 2.2-mg daily prey level from alfalfa. Host plant did not significantly affect the survival of *H. convergens* at the higher prey levels (Table 4). Convergence of survival ratios (statistically similar) as prey levels from each host plant increase for both *C. maculata* and *H. convergens*, suggests that differences in survival can be attributed to quantitative differences in the nutritional value of prey.

Alahama Clain I laterate I thereit

Significant decreases in larval and preimaginal developmental times at the lower prey levels for *C. maculata* and *H. convergens* fed pea aphids reared on *M. sativa* suggest a host plant effect on the third trophic level at limiting daily prey levels. We observed a quadratic effect of decreasing prey levels on developmental times for both *C. maculata* and *H. convergens*. Similarly, for *A. bipunctata*, developmental rates decreased non-linearly as food levels increased (Mills 1981). For *C. maculata* reared on *A. pisum* from either *M. sativa* or *V. faba*, the lower limit for preimaginal developmental time occurs when supplied between 8.2 and 16.4-mg fresh weight of prey per day, whereas for *H*.

*convergens* it is at least 16.4-mg of *A. pisum* per day (Figs. 2 and 4). My results compare closely with previously reported studies examining minimum developmental times for *C. maculata* and *H. convergens* (Smith 1965, Obrycki and Tauber 1978, Obrycki and Tauber 1982, Obrycki et al. 1998).

The minimum preimaginal developmental times for C. maculata and H. convergens reflects approximately a one-day difference between host plants (16.4-mg; Figs. 2 and 4). At the 1.2-mg prey level, C. maculata and H. convergens preimaginal developmental times between host plants were 4 days and 9 days apart, respectively. The different responses between the two species may be due to differences in food specificity; C. maculata is highly polyphagous and may be able to more easily assimilate nutritional differences of prey than the primarily aphidophagous *H. convergens* (Hodek and Honek 1996). Preimaginal development at the higher prey levels were statistically similar for C. maculata, suggesting that quantitative nutritional differences between A. pisum colonies and not antibiosis are causing differences in developmental times for those fed the lower treatment levels. Additionally, significant interactions further support this conclusion. For H. convergens larval and preimaginal development, host plant did have a significant effect for all prey levels (Figs. 3 and 4). However, similar to C. maculata, the differences in developmental times still converged (significant interactions) between host plants at the higher treatment levels, suggesting that the differences in developmental time for H. convergens can be attributed to quantitative differences in nutritional value of prey.

Ablahama Chata Hatimate . ? the same

Adult body area was significantly larger for both *H. convergens* and *C. maculata* larvae fed low prey levels of *A. pisum* (during the larval stage) reared on *M. sativa*, as opposed to *V. faba*. Body area is statistically similar between host plants at the higher

daily prey levels, again suggesting that the differences in body area for both *C. maculata* and *H. convergens* can be attributed to quantitative differences in nutritional quality of prey. Growth rates (accumulation of body mass) of *A. bipunctata* larvae increased linearly with increasing amounts of food (Mills 1981). Both the size and the dry weight of *C. maculata lengi* adults increased with increasing larval food quantities, but remained relatively constant after approximately 10 mg of dry prey (Smith 1965). Linear relationships between prey consumption and growth have been well documented for insect predators, including Coccinellidae (Mills 1981, Baumgaerter et al. 1981). In this study, adult elliptical body area increased quadratically with increasing levels of prey. However adult body size is often determined by factors besides prey consumption and assimilation (Figs. 5 and 6) (Hodek and Honek 1996). For instance, Rodriguez-Saona and Miller (1990) found that *H. convergens* reared at 18°C and 22°C were significantly larger than those reared at 26°C and 30°C (Rodriguez-Saona and Miller 1990).

Ablahama Atata Hutimutz . 1 thurse

The different amounts of fatty acids between aphids reared on *M. sativa* and *V. faba* provide significant nutritional differences to both *H. convergens* and *C. maculata*. Over a 6-fold increase in myristic acid for pea aphids reared on *M. sativa* is primarily responsible for the 2.7-fold increase in fatty acids, resulting in a 1.17-fold increase in calories (Table 1). The differences in fatty acid levels, which effect the quantitative differences in the nutritional value of *A. pisum* between host plants, appear to affect the survival, development and size of *C. maculata* and *H. convergens*. Convergence of survivorship, developmental times and adult body area at high (less limiting) daily *A. pisum* levels supports this conclusion. In a laboratory study, Bashir (1973) demonstrated that increased quantities of myristic acid in artificial diets decreased the developmental times and increased adult size of *O. abdomalis*.

To further support my results, I manipulated the fatty acid content of pea aphids reared on *V. faba*, using temperature. Pea aphids reared on faba beans at 10°C store significantly more energy in fatty acid fractions, mainly as myristic acid, than those reared at 24°C (K.L. Giles unpublished data). Using this information, I was able to manipulate development of Coccinellidae within host plant. Using only the 4.0-mg prey level and the methods as previously described, I observed decreased developmental times after supplying *C. maculata* and *H. convergens* with pea aphids reared on *V. faba* at 10°C (R. Stockland, unpublished data). Thus, I manipulated developmental time among and within host plants and saw a predictable affect. This data further supports the hypothesis that that quantitative differences in the nutritional value (as affected by fatty acid content) of *A. pisum* reared on *M. sativa* versus *V. faba* affect Coccinellidae biology.

Ablahama Plata Hatimate . + Harris

Implications for Tritrophic Interactions. The effect of host plant, for herbivorous pests, on the success of biological control of these pests has been observed in many ecological systems (Starks et al. 1972, Rice and Wilde 1989, Kareiva and Sahakian 1990, Campbell et al. 1992, Souissi and LeRu 1997, Bottrell et al. 1998). Host plant attributes or their chemical constituents affect natural enemy processes at the third trophic level and can affect prey suitability for predators through acquired toxicity or poor nutritional value, which result in lower survival, slower development, low weight, small size, or decreased fecundity (Kareiva and Sahakian 1990, Power 1992, Hodek and Honek 1996, Bottrell et al. 1998). Despite numerous studies on tritrophic interactions, direct evidence demonstrating that plant toxins affect natural enemies via prey consumption is

uncommon (van Emden and Wratten 1990, Hodek and Honek 1996, Price 1997, Bottrell et al. 1998, Giles et al. 2000).

My study supports the hypothesis that quantitative differences in the nutritional value of prey as affected by fatty acid content between *A. pisum* reared on *M. sativa* versus *V. faba* appear related for differences in *C. maculata* and *H. convergens* survival, developmental times and adult body area. Further evaluation of the effects of essential minerals or amino acids may provide additional insight towards quantifying prey suitability.

Because qualities of host plants can affect fatty acid storage in aphid prey (Dillwith et al. 1993), prey nutritional value should be quantified on a nutritional basis in order to identify the mechanisms responsible for differences in predator biology. Evaluating the relationships among host plants, prey nutritional value, and predator biology may be important for developing pest management programs that can include the effects of natural enemies on different host plants. Ablahama Plata Hutinuste . I there ----

#### Acknowledgments

I thank M. Payton for statistical assistance, and J. Bryant and J. Frazier for technical help.

#### **References** Cited

A.O.A.C., 1990. Official methods of Analysis, 15<sup>th</sup> ed.; Association of official analytical chemists. Arlington, VA.

**Bashir, M.O. 1973.** Effect of nutrition on development and reproduction of aphidophagous coccinellids with special reference to *Olla abdominalis* (Say). Ph.D dissertation, University of California, Berkley.

**Baumgaertner, J.U., A.P. Gutierrez, C.G. Summers. 1981.** The influence of aphid prey consumption on searching behavior, weight increase, developmental time, and mortality of *Chrysopa carnea* (Neuroptera: Chrysopidae) and *Hippodamia convergens* (Coleoptera: Coccinellidae) larvae. Can. Entomol. 114:1007-1014.

Bergman, D.K., R.M. Edwards, R.C. Berberet and J.W. Dillwith. 1990. Fatty acid composition of pea aphids on two hosts, p. 295. *In* Proceedings, Aphid-Plant
Interactions: Populations to Molecules. MP-132. Oklahoma Agricultural
Experimentation Station, Oklahoma State University, Stillwater OK.

Milahama Ptata Hutinuster + House

Bergman, D.K., J.W. Dillwith, and R.C. Berberet. 1991. Spotted alfalfa aphid, *Therioaphis maculata*, fatty acids relative to the condition and susceptibility of its host. Arch. Insect Biochem. Physiol. 18: 1-12.

Bommarco, R., and B. Ekbom. 1996. Variation in pea aphid population development in three different habitats. Ecol. Entomol. 21: 235-240.

Bottrell, D.G., P. Barbosa, and F. Gould. 1998. Manipulating natural enemies by plant variety selection and modification: a realistic strategy. Ann. Rev. Entomol. 43: 347-367.

Brown, R.D., D. Pimentel, and H.D. Byrne. 1969. Intrinsic rate of increase of the pea

aphid on resistant and susceptible alfalfa. J. Econ. Entomol. 62:1521-1522.

Bull, B.C., M.J. Raupp, M.R. Hardin, and C.S. Sadof. 1993. Suitability of five horticulturally important armored scale insects as hosts for an exotic predaceous lady beetle. J. Environ. Hort. 11: 28-30.

Campbell, R.K., D.K. Reed, J.D. Burd, and R.D. Eikenbary. 1992. Russian wheat aphid and drought stresses in wheat: tritrophic interactions with *Diaeretiella ra*pae and plant resistance, pp. 297-298. *In* S.B.J. Menken, J.H. Visser, and P. Harrewijn [eds.], Proc. 8<sup>th</sup> Int. Symp. Insect-Plant Relationships. Kluwer, Dordrecht.

Dillwith, J.W., P.A. Neese, and D.L. Brigham. 1993. Lipid biochemistry in aphids. pp. 389-434. *In* D.W. Stanley-Samuelson and D.R. Nelson [eds.], Insect lipids: chemistry, biochemistry, and biology. University of Nebraska Press, Lincoln.

Eigenbrode, S.D., C. White, M. Rohde, and C.J. Simon. 1998. Behavior and effectiveness of adult *Hippodamia convergens* (Coleoptera: Coccinellidae) as a predator of *Acyrthosipon pisum* (Homoptera: Aphididae) on a wax mutant of *Pisum sativum*. Environ. Entomol. 27: 902-909. Aldahama Ataka Hatani ta 194

Faeth, S.H. 1992. Do plants manipulate the third trophic level?, pp. 361-362. InProceedings, 8th International Symposium Insect-Plant Relationships. Kluwer,Dordrecht.

Febvay, G., J.F. Pageauz, and G. Bonnet. 1992. Lipid composition of the pea aphid, Acyrthosipon pisum (Harris) (Homoptera: Aphididae), reared on host plant and on artificial media. Arch. Insect Biochem. Physiol. 21:103-118.

Giles, K.L., J.J. Obrycki, and T.A. Degooyer. 1994. Prevalence of predators associated with *Acyrthosiphon pisum* (Homoptera: Aphididae) and *Hypera postica* 

Gyllenhal (Coleoptera: Curculionidae) during growth of the first crop of alfalfa. Biol. Control. 4: 170-177.

Giles, K.L., R.D. Madden, M.E. Payton, and J.W. Dillwith. 2000. Survival and development of *Chrysoperla rufilabris* (Neuroptera: Chrysopidae) supplied with pea aphids (Homoptera: Aphididae) reared on alfalfa and faba bean. Environ. Entomol. 29(2): 304-311.

Hodek, I. 1993. Habitat and food specificity in aphidophagous predators. Biocontrol Sci. Tech. 3: 91-100.

Hodek, I. and A. Honek. 1996. Ecology of coccinellidae. Kluwer, Dordrecht

Kareiva, P., and R. Sahakian. 1990. Tritrophic effects of a simple architectural mutation in pea plants. Nature. 345: 433-434.

Karner, M.A., and G.R. Manglitz. 1985. Effects of temperature and alfalfa cultivar on pea aphid (Homoptera: Aphididae) fecundity and feeding activity of convergent lady beetle (Coleoptera: Coccinellidae). J. Kans. Entomol. Soc. 58: 131-136.

Pitchataman Pitata Station 18 94

Mills, N.J. 1981. Some aspects of the rate of increase of a coccinellid. Ecol. Entomol. 6: 293-299.

Neese, P.A. 1995. Fatty acid metabolism the pea aphid, *Acyrthosiphon pisum* (Harris): regulation in relation to host plant. Ph.D dissertation, Oklahoma State University, Stillwater.

Obrycki, J.J. and M. J. Tauber. 1982. Thermal requirements for the development of *Hippodamia convergens* (Coleoptera: Coccinellidae). Ann. Entomol. Soc. Am. 75: 678-683.

Obrycki, J.J., A.M. Ormord, and K.L. Giles. 1997. Partial life table analysis for

larval Coleomegilla maculata (Degeer) and Coccinella septempunctata L. (Coleoptera: Coccinellidae) in alfalfa. J. Kans. Entomol. Soc. 70: 339-346.

Obrycki, J.J. and C.J. Orr. 1990. Suitability of three prey species for nearctic populations of *Coccinella septempunctata*, *Hippodamia variegata*, and *Propylea quatuordecimpunctata* (Coleoptera: Coccinellidae). J. Econ. Entomol. 83: 1292-1297. Obrycki, J.J., K.L. Giles, and A. M. Ormord. 1998. Interactions between an

introduced and indigenous coccinellid species at different prey densities. Oecologia (Berl.) 117: 279-285.

Obrycki, J.J., and T. J. Kring. 1998. Predaceous coccinellidae in biological control. Annu. Rev. Entomol. 43: 295-321.

Phoofolo, M. W. and J.J. Obrycki. 1997. Comparative Prey Suitability of Ostrinia nubialis eggs and Acyrthosipon pisum for Coleomegilla maculata. Biol. Control. 9: 167-172. Adultation Plants Flat in 14

Pimentel, D., and A.G. Wheeler. 1973. Influence of alfalfa resistance on a pea aphid population and its associated parasites, predators, and competitors. Environ. Entomol. 2: 1-11.

**Power, M. 1992.** Top-down and bottom-up forces in food webs: do plants have a primacy? Ecology. 73: 733-746

Price, P.W. 1997. Insect Ecology. Wiley, New York.

Rice, M.E., and G.E. Wilde. 1989. Antibiosis effect of sorghum on the convergent lady beetle (Coleoptera: Coccinellidae), a third-trophic level predator of the greenbug. J. Econ. Entomol. 82: 570-573.

SAS Institute. 1996. Version 6.12. SAS Institute, Cary, NC.

Smith, B.C. 1965a. Growth and development of coccinellid larvae on dry foods (Coleoptera: Coccinellidae). Can. Entomol. 97: 760-768.

Smith, B.C. 1965b. Effects of food on the longevity, fecundity, and development of adult Coccinellids. Can. Entomol. 97: 910-919.

Smith, B.C. 1965c. Differences in Anatis mali Auct. and Coleomegilla maculata lengi Timberlake to changes in the quality and quantity of the larval food (Coleoptera:

Coccinellidae). Can. Entomol. 97: 1159-1166.

Smith, B.C. 1965d. Variation in weight, size, and sex ratio of coccinellid adults (Coleoptera: Coccinellidae). Can. Entomol. 98: 639-644.

Soberon, J.M. 1985. The relationship between use and suitability of resources and its consequences to insect population size. Am. Nat. 127: 338-357.

NULL

- Ment. 64.4

÷

Souissi, R., and B. Le Ru. 1997. Effect of host plants on fecundity and development if *Apoanagyrus lopezi*, and endoparasitoid of the cassava mealybug, *Phenacoccus maihoti*. Entomol. Exp. Appl. 82: 235-238.

Starks, K.J., R. Muniappan, and R.D. Eikenbary. 1972. Interaction between plant resistance and parasitism against the greenbug on barley and sorghum. Ann. Entomol. Soc. Am. 65: 650-655.

van Emden, and S. D. Wratten. 1990. Tritrophic interactions involving plants in the biological control of aphids. pp. 29-44. *In* Proceedings Aphid-Plant Interactions: Populations to Molecules. MP-132. Oklahoma Agricultural Experimentation Station, Oklahoma State University, Stillwater OK.

Treatments					
	pea aphids	myristic acid	fatty acid		
Host plant	mg day <sup>-1</sup> $\pm$ SE	μg <sup>a</sup>	μg <sup>a</sup>	cal <sup>b</sup> 1.434 1.225	
Alfalfa	$1.2 \pm 0.03$	15.1	21.5		
Faba bean	$1.2 \pm 0.06$	2.4	7.9		
Alfalfa	$2.2 \pm 0.06$	28.7	39.6	2.629	
Faba bean	$2.1 \pm 0.05$	4.3	13.8	2.143	
Alfalfa	4.3 ± 0.12	54.3	77.2	5.138	
Faba bean	$4.3 \pm 0.09$	8.6	28.3	4.388	
Alfalfa	8.2 ± 0.18	103.5	147.3	9,799	
Faba bean	8.2 ± 0.06	16.5	54.0	8.369	
Alfalfa	$16.4 \pm 0.28$	207.0	294.6	19.597	
Faba bean	$16.4 \pm 0.24$	33.0	108.1	16.737	

NILLE.

2.1

44

Table 3.1. Relationship between weight of *A. pisum* for each daily diet treatment, and estimated myristic acid, fatty acid and caloric content.

<sup>a</sup>Estimated from results of lipid analysis (µg mg<sup>-1</sup> aphid).

<sup>b</sup>Calories estimated from result of bomb calorimetry.

Table 3.2. Ratios of *C. maculata* and *H. convergens* surviving the larval, pupal, and total preimaginal stages and ratio of females resulting from increasing daily prey levels of *A. pisum* reared on *M. sativa* or *V. faba*.

			Effects of I				
	Alfalfa			Faba Beans			
Response variable	χ2	df	Р	χ2	df	Р	
C. maculata							
Larval Survival	70.407	4	0.001	93.033	4	0.001	
Pupal Survival	9.857	4	0.043	84.459	4	0.001	
Total Survival	48.986	4	0.001	141.946	4	0.001	
Female	17.059	4	0.002	34.670	4	0.001	
H. convergens							
Larval Survival 6.328		4	0.176	103.333	4	0.001	
Pupal Survival	16.476	4	0.002	62.732	4	0.001	
Total Survival	19.015	4	0.001	12.443	4	0.001	
Female	51.863	4	0.001	32.305	4	0.001	

ALL ....

5

\*\*

# Table 3.3. Survival and female ratios of *C. maculata* fed increasing daily levels of *A. pisum* reared on either *M. sativa* or *V. faba*.

Variable	1.2		2.2		4.3		8.2		16.4	
	$M.s.^{a}$	<i>V.f.</i> <sup>b</sup>	<i>M.s</i> .	<i>V.f.</i>	M.s.	V.f.	<i>M.s.</i>	<i>V.f.</i>	<i>M.s.</i>	<i>V.f</i> .
Larval	0.556	0.444	0.944	0.870	0.981	0.963	1.000	1.000	0.926	0.981
Pupal	0.767	0.375 <sup>c</sup>	0.784	0.915	0.924	0.981	0.888	0.944	0.940	1.000
Total	0.426	0.167	0.741	0.796	0.907	0.944	0.889	0.944	0.870	0.981
Female	0.364	0.222	0.375	0.200	0.614	0.449	0.576	0.721	0.767	0.717
n <sup>d</sup>	54	54	54	54	54	54	54	54	54	54

<sup>a</sup> Pea aphids reared on M. sativa.

<sup>b</sup> Pea aphids reared on V. faba.

<sup>c</sup> Paired underlined values represent significant differences (P < 0.05) for 2 x 2  $\chi^2$  tests between host plants

 Table 3.3 Survival and female ratios of C. maculata fed increasing daily levels of A. pisum reared on

 either M. sativa or V. faba (continued).

at each mg level.

<sup>d</sup> Total number of C. maculata larvae per treatment at beginning of experiment.

# Table 3.4. Survival and female ratios of *H. convergens* fed increasing daily levels of *A. pisum* reared on either *M. sativa* or *V. faba*.

Variable	1.2		2.2		4.3		8.2		16.4	
	M.s. <sup>a</sup>	V.f. <sup>b</sup>	<i>M.s</i> .	<i>V.f.</i>	<i>M.s.</i>	<i>V.f</i> .	<i>M.s.</i>	<i>V.f.</i>	<i>M.s.</i>	<i>V.f</i> .
Larval	<u>0.889</u>	0.315 <sup>c</sup>	0.981	0.833	0.944	0.926	0.981	0.944	0.944	0.981
Pupal	<u>0.708</u>	0.294	0.774	0.600	0.804	0.920	0.962	0.922	0.922	0.981
Total	0.630	0.093	0.759	0.500	0.759	0.852	0.944	0.870	0.870	0.963
Female	0.303	0	0.158	0.111	0.281	0.333	0.636	0.550	0.868	0.705
$n^{d}$	54	54	54	54	54	54	54	54	54	54

<sup>a</sup> Pea aphids reared on M. sativa.

<sup>b</sup> Pea aphids reared on V. faba.

<sup>c</sup> Paired underlined values represent significant differences (P < 0.05) for 2 x 2  $\chi^2$  tests between host plants

 Table 3.4. Survival and female ratios of H. convergens fed increasing daily levels of A. pisum reared on

 either M. sativa or V. faba (continued).

at each mg level.

<sup>d</sup> Total number of *H. convergens* larvae per treatment at beginning of experiment.

# Table 3.5. ANOVA results (Proc Mixed Procedure, SAS) for *C. maculata* and *H. convergens* developmental times (days) and adult size (body area) reared on increasing daily prey levels of *A. pisum* (prey level) from alfalfa and faba beans.

-	Tests of fixed effects					
Response Variable	Source of variation	df	F	Р		
C. maculata						
DEVELOPMENTAL TIMES						
Larval	Host plant	354	50.72	0.0001		
	Prey level	354	265.66	0.0001		
	Host plant × Prey level	354	6.39	0.0001		
Pupal	Host plant	384	0.26	0.6083		
	Prey level	384	0.74	0.5625		
	Host plant × Prey level	384	0.71	0.5821		
Total	Host plant	384	45.55	0.0001		
Preimaginal	Prey level	384	147.63	0.0001		
	Host plant × Prey level	384	5.13	0.0005		
ADULT BODY						
AREA $(mm^2)^a$	Host plant	349	4.56	0.0334		
	Prey level	349	75.89	0.0001		
	Host plant × Prey level	349	6.72	0.0001		
H. convergens						
DEVELOPMENTAL TIMES						
Larval	Host plant	386	228.99	0.0001		
	Prey level	386	430.19	0.0001		
	Host plant × Prey level	386	27.51	0.0001		
Pupal	Host plant	366	0.71	0.4013		
	Prey level	366	1.55	0.1882		
	Host plant × Prey level	366	1.81	0.1259		

à

Table 3.5. ANOVA results (Proc Mixed Procedure, SAS) for *C. maculata* and *H. convergens* developmental times (days) and adult size (body area) reared on increasing daily prey levels of *A. pisum* (prey level) from alfalfa and faba beans (continued).

Parpaga	Tests of fixed effects					
Response Variable	Source of variation	df	F 14.69	Р		
Total	Host plant	367		0.0001		
Preimaginal	Prey level	367	188.32	0.0001		
	Host plant × Prey level	367	1.48	0.0001		
ADULT BODY						
AREA $(mm^2)^a$	Host plant	333	14.69	0.0002		
	Prey level	333	188.32	0.0001		
	Host plant × Prey level	333	1 48	0.2090		

Host plants were *M. sativa* and *V. faba*. Daily prey levels from *M. sativa* were (mean  $\pm$  SE)  $1.2 \pm 0.03$ ,  $2.2 \pm 0.06$ ,  $4.3 \pm 0.12$ ,  $8.2 \pm 0.18$ , or  $16.4 \pm 0.28$  mg/day of pea aphids. The daily prey levels from *V. faba* were (mean  $\pm$  SE)  $1.2 \pm 0.06$ ,  $2.1 \pm 0.05$ ,  $4.3 \pm 0.09$ ,  $8.2 \pm 0.06$ , or  $16.4 \pm 0.24$  mg.

<sup>a</sup>Calculated using equation from an ellipse [ $\pi \times \frac{1}{2}$  (body length)  $\times \frac{1}{2}$  (body width)]. Additional replications represent individual developments to the adult stage but with missing data on developmental times. Fig. 1. Larval developmental times ( $\pm$  SE) for *C. maculata* with increasing daily levels of *A. pisum* reared on alfalfa or faba bean.

ð

\* indicates means for each treatment are significantly different P < 0.05.

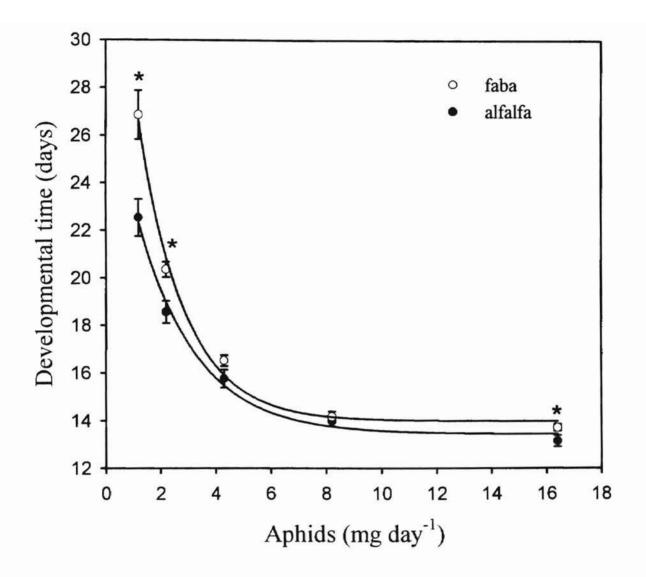


Fig. 2. Preimaginal developmental times ( $\pm$  SE) for *C. maculata* with increasing daily levels of *A. pisum* reared on alfalfa or faba bean.

\* indicates means for each treatment are significantly different P > 0.05.

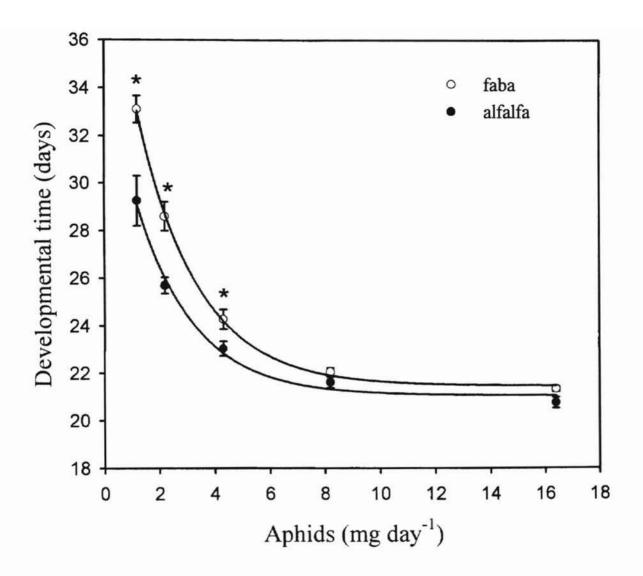


Fig. 3. Larval developmental times ( $\pm$  SE) for *H. convergens* with increasing daily levels of *A. pisum* reared on alfalfa or faba bean.

\*indicates means for each treatment are significantly different P < 0.05.

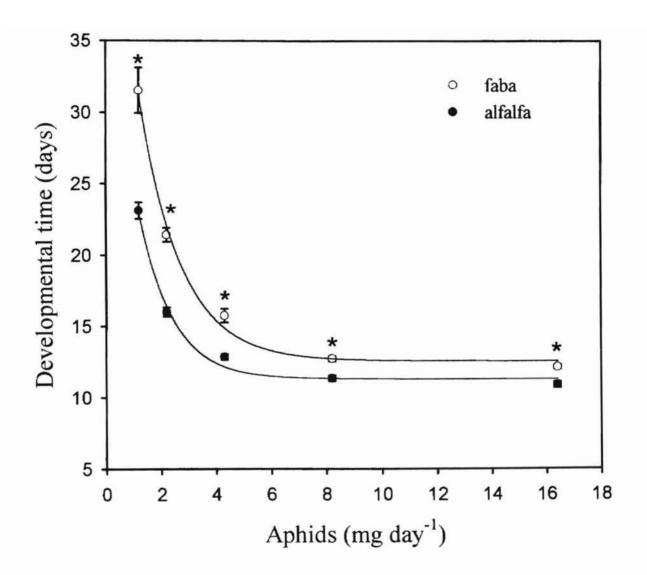


Fig. 4. Preimaginal developmental times ( $\pm$  SE) for *H. convergens* with increasing daily levels of *A. pisum* reared on alfalfa or faba bean.

\* indicates means for each treatment are significantly different P < 0.05.

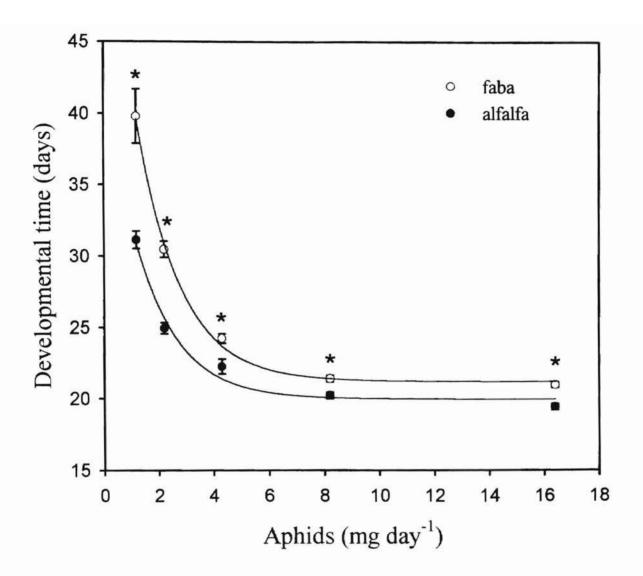


Fig. 5. Adult body area ( $\pm$  SE) for *C. maculata* with increasing daily levels of *A. pisum* reared on alfalfa or faba bean.

\*indicates means for each treatment are significantly different P < 0.05.

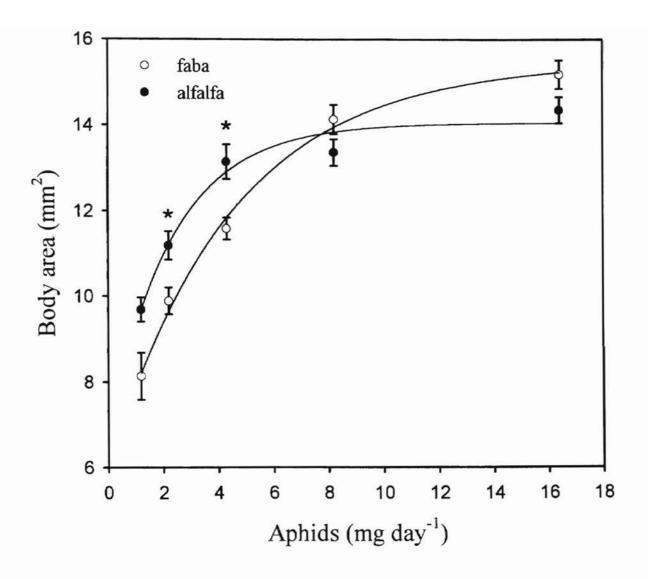
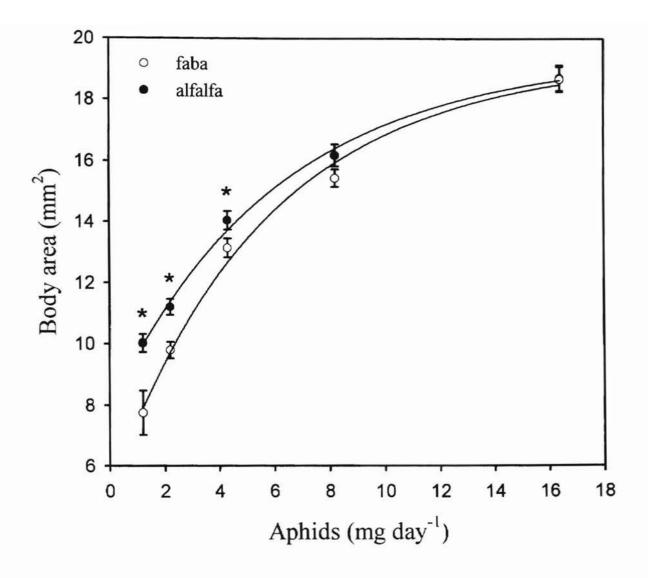


Fig. 6. Adult body area ( $\pm$  SE) for *H. convergens* with increasing daily levels of *A. pisum* reared on alfalfa or faba bean.

\*indicates means for each treatment are significantly different P < 0.05.



## CHAPTER IV

REPRODUCTION OF *COLEOMEGILLA MACULATA* (DEGEER) AND *HIPPODAMIA CONVERGENS* GUERIN-MENEVILLE (COLEOPTERA: COCCINELLIDAE) REARED ON LIMITING LEVELS OF *ACYRTHOSIPHON PISUM* HARRIS: EFFECTS OF ALFALFA (*MEDICAGO SATIVA*) AND FABA BEANS (*VICIA FABA*).

Abstract. Coleomegilla maculata (DeGeer) and Hippodamia convergens Guerin-Meneville larvae were supplied daily with approximately 2.2, 4.3, or 16.4 mg of Acyrthosiphon pisum Harris reared on either Medicago sativa L. ('OK08') or Vicia faba L. ('Windsor') maintained at 22°C and a photoperiod of 16:8 (L:D). After emergence, females were placed individually with a male and supplied with unlimited daily diets of A. pisum reared on M. sativa and V. faba. In a second study, C. maculata and H. convergens larvae were fed an unlimited daily diet consisting of a mixture of pea aphids reared on M. sativa and V. faba, but upon emergence, mating pairs of each species were fed 4.4 mg, 8.6 mg, or 32.8 mg of pea aphids reared on either alfalfa or faba beans. Preoviposition period, the total number of eggs, the total number of fertile eggs, and percent fertility were measured for 30 days following the first oviposition period. Myristic acid and total fatty acid content (µg/mg aphid fresh weight) were confirmed to be 6.3 and 2.7 times greater, respectively, in A. pisum reared on M. sativa than in those reared on V. faba, resulting in a 1.17 fold increase in calories. Consumption of A. pisum with increased fatty acid levels during the larval or adult stage did not influence the preoviposition period, the total number of eggs laid, the number of fertile eggs or percent fertility. However, this study suggests that the minimum amount of A. pisum necessary for C. maculata and H. convergens to begin ovipositing occurs between 4.3 mg and 16.4 mg per day.

#### Introduction

Chemical constituents of plants may result in toxic or nutritionally unsuitable prey that may affect the mortality, development and reproduction of predator populations (Power 1992). Therefore, quantifying the results of tritrophic interactions is necessary when examining predator-prey population dynamics (Faeth 1992). Predator populations are influenced by host plants of their herbivorous prey through (1) altering prey population levels and thus prey availability for predators, (2) altering prey composition or physiological processes, thereby reducing or enhancing prey suitability for predators, or (3) altering access to prey, thus reducing prey capture (Price 1997). The effects of host plants on the survival and development of aphidophagous Coccinellidae have been demonstrated in several systems (Rice and Wilde 1989, Hodek and Honek 1996, Kareiva and Sahakian 1990, Campbell et al. 1992, Bottrell et al. 1998, Obrycki et al. 1998). Although tritrophic interactions among host plants, aphids and Coccinellidae have been studied extensively, relatively few studies have attempted to identify the mechanisms of these interactions, including their effects on reproduction (Hodek and Honek 1996).

Host plant species have been shown to affect the growth and reproductive performance of *Acyrthosiphon pisum* Harris (pea aphids) by altering biochemical processes (Bergman et al. 1990). *Acyrthosiphon pisum* reared on *Vicia faba* (c.v. 'Windsor') are larger and more fecund than those reared on *Medicago sativa* (c.v. 'OK08') (Bergman et al 1990). Additionally, *A. pisum* reared on *M. sativa* store significantly more energy, mainly myristic acid (14:0), as compared to those reared on *V. faba* (Bergman et al. 1990, Febvay et al. 1992, Dillwith et al. 1993, Giles et al. 2000). Up

to six fold increases in myristic acid content ( $\mu$ g/mg of aphid) are primarily responsible for the increase in total fatty acid in *A. pisum* reared on *M. sativa* (Bergman et al. 1990, Neese 1995, Giles et al. 2000). Varied levels of myristic acid content reflect differences in the metabolic responses of *A. pisum* to host plants (Bergman et al. 1990). Pea aphids reared on more suitable host plants, such as faba beans, direct their energy into reproduction, whereas pea aphids reared on less suitable host plants, such as alfalfa, store energy in lipid reserves (Dillwith et al. 1993).

The nutritional value of prey can affect predator-prey dynamics so monitoring biochemical and nutritional properties of prey relative to predator survival and reproduction is necessary for evaluating prey suitability (House 1969, Hodek and Honek 1996, Thompson 1999). Production and storage of fatty acids, including myristic acid, influence the nutritional properties of *A. pisum* for Coccinellidae and may have an effect on the next trophic level (Giles et al 2000). Bashir (1973) found that increasing levels of myristic acid in artificial diets for *Olla abdomalis* Say (Coleoptera: Coccinellidae) decreased developmental time, increased adult size, and resulted in adults which were more fecund.

The effects of prey suitability on the reproduction of Coccinellidae have been evaluated for several species (Hodek and Honek 1996, Obrycki et al. 1998). However, little is known about the tritrophic relationships among host plants, pea aphids, and reproduction in lady beetles. The main objective of this study was to compare reproductive rates of *Coleomegilla maculata* (DeGeer) and *Hippodamia convergens* Guerin-Meneville when fed *A. pisum* from *M. sativa* versus those from *V. faba.* I evaluated the effect of both larval and adult diet on reproduction. In each study, I

evaluated daily pea aphid (mg A. pisum/day) diets from separate host plants, known to allow differential survival and larval development, on the reproduction of Coccinellidae. In the first study, larval diet was limited and adult diet was unlimited. In the second study, larval diet was unlimited and adult diet was limited. Both studies were conducted in order to evaluate the effects of consuming aphids from different host plants, on reproduction of each Coccinellidae species. In each study, increasing, yet still limiting, prey levels (mg A. pisum/day) from A. pisum colonies on each host plant were evaluated in an effort to limit prey and determine if differences in the nutritional value of aphids were quantitative. Quantitative differences in prey nutritional value are simply differences in the total available calories as influenced by changes in nutritional components such as myristic acid. Qualitative differences in the nutritional value of prey can occur when less suitable prey lack essential nutrients for the predator or contain toxic compounds. Quantitative differences in A. pisum nutritional value between host plants would be evident if reproductive parameters of C. maculata and H. convergens were different between pea aphids reared on separate host plants (M. sativa and V. faba) at low (very limiting) prey levels, but similar at higher (less limiting) prey levels.

*Hippodamia convergens* and *C. maculata* were chosen for this study because of their different prey specificities; *H. convergens* being primarily aphidophagous and *C. maculata* being highly polyphagous (Hodek 1973, Hagen 1987, Giles 1992, Hodek and Honek 1996). This difference in prey specificity may further allow us to determine whether observed differences in prey nutritional value has a greater effect on the reproduction of a primarily aphidophagous predator as opposed to a more generalist predator.

#### **Materials and Methods**

Aphid and Coccinellidae colonies. Pea aphids were reared on *V. faba* (cv. 'Windsor') and used as the infestation source for a colony maintained on *M. sativa* (cv. 'OK08'). Aphid colonies were maintained on their respective host plants in separate growth chambers at 22°C and a photoperiod of 16:8 (L:D). Periodic fatty acid analysis was performed using gas chromatography (Bergman et al. 1991) on each aphid colony (n = 15-22 ten-aphid samples) to measure variability within colonies. Bomb calorimetry was used to measure caloric content of *A. pisum* from both colonies (n = three 5-g samples per colony). Percentage protein for *A. pisum* from each colony was quantified using proximate analysis (Official A. O. A. C. methods) (n = three pooled 5-g samples from each colony).

Adult *C. maculata* and *H. convergens* were collected from north-central Oklahoma alfalfa fields and separated into mating pairs. Mating pairs were maintained in half-pint cardboard ice cream containers with a fine mesh cover in an environmental chamber at 24°C and a photoperiod of 16:8 (L:D). Each pair was provided daily with an unlimited supply of *A. pisum* reared on faba beans, a moist cotton ball, and a supplementary diet of wheat-yeast honey mixture. Totals of 11 and 7 females were used to produce larvae for experiments for *H. convergens* and *C. maculata*, respectively.

Effect of larval diet on reproduction. Eggs from mating pairs were removed daily and placed into 5-ml vials stopped with a cotton plug. Upon eclosion, larvae were placed individually into vials stopped with cotton plugs and fed one of six daily diet treatments (mean  $\pm$  SE): 4 aphids (2.2  $\pm$  0.3 mg), 7 aphids (4.3  $\pm$  0.6 mg), or 28 aphids (16.4  $\pm$  1.3 mg) of pea aphids reared on alfalfa; or 2 aphids (2.2  $\pm$  0.3 mg), 5 aphids (4.3

 $\pm$  0.4 mg), or 20 aphids (16.4  $\pm$  1.2 mg) of pea aphids reared on faba beans. Aphid weights were measured using a Satorius M3P digital microbalance.

Because the fatty acid composition of pea aphids does not vary among apterous life stages from either host plant, apterous adults and late stage nymphs of consistent size were used as prey (Neese 1995). The highest daily prey level of 16.4 mg was chosen because it represented an adequate diet for maximal larval development for each Coccinellidae species but is well below the daily consumption capabilities of these predators at later instars (Obrycki and Orr 1990, Hodek and Honek 1996, Obrycki et al. 1998, R. Stockland unpublished data). For all treatments, all aphids were consumed by Coccinellidae larvae within 24 hours at the fourth instar.

Upon adult emergence, 6 –10 females of each species reared on the same larval diet were placed individually into ice cream containers with one male from a different parental line, and a moist cotton ball. If a male died, another male was placed with the remaining female. Mating pairs were supplied with an unlimited mixture of pea aphids from alfalfa and faba beans and maintained at 24°C and a photoperiod of 16:8 (L:D). For each mating pair, pre-oviposition time, the number of eggs per day, and the total number of fertile eggs were recorded for 30 days following onset of oviposition. Eggs were collected daily from each cage and placed in a 5-ml glass vial stopped with a cotton plug. I used larval emergence as the measure of fertility. If a female did not oviposit in 45 days following emergence, reproduction was recorded as zero.

Effect of adult diet on reproduction. Eggs were collected from mating pairs as previously described. Upon eclosion, larvae were placed individually into vials stopped with a cotton plug and fed daily an unlimited amount of a mixture of pea aphids reared on

alfalfa and faba beans. Upon adult emergence, females of each species were individually placed into ice cream containers with one male from a different parental line and a moist cotton ball. Six to seven pairs were assigned one of the following daily diet treatments (mean  $\pm$  SE): 8 aphids (4.4  $\pm$  0.12 mg), 14 aphids (8.6  $\pm$  0.36 mg), or 56 aphids (32.8  $\pm$  0.56 mg) of pea aphids reared on alfalfa; or 4 aphids (4.4  $\pm$  0.10 mg), 10 aphids (8.6  $\pm$  0.12 mg), or 40 aphids (32.8  $\pm$  0.48 mg) of pea aphids reared on faba beans. Aphid weights were measured as previously described. The methods used and the reproductive parameters measured are as previously described.

For comparison, an additional set of mating pairs was established in order to determine the maximum reproductive capacity of *C. maculata* and *H. convergens*. Eggs were collected from mating pairs as previously described. Upon eclosion, three *C. maculata* larvae and nine *H. convergens* larvae were given (daily) an unlimited amount of a mixture of *A. pisum* reared on *M. sativa* and *V. faba*. Upon adult emergence, females were placed individually into ice cream containers with one male from a different parental line and a moist cotton ball. The mating pairs were supplied daily with an unlimited mixture of *A. pisum* reared on *M. sativa* and *V. faba*. The methods used and the reproductive parameters measured are as previously described.

Statistical Analysis. All analyses were performed using SAS version 6.12 for windows (SAS Institute, 1996). Pre-oviposition time, total number of eggs laid, total number of fertile eggs, and percent fertility were analyzed using PROC MIXED. Coccinellidae which did not oviposit within 45 days of emergence were excluded from the analysis of preoviposition period. PROC MIXED was used because it supplies an ANOVA with both random and fixed effects. Because parental line may be a source of

experimental error, parent line was included in analyses as a random factor. For C. *maculata* and *H. convergens* larvae and adults supplied with an unlimited amount of a mixture of *A. pisum* reared on alfalfa and faba beans, preoviposition time, total number of eggs, total number of fertile eggs, and percent fertility were analyzed by PROC MEANS. A 0.05 significance level was chosen for all statistical analyses.

#### Results

Aphid lipid analysis. There were significant differences among aphid colonies for both total fatty acid content (F = 53.17; df = 2, 24; P < 0.001) and myristic acid (F =38.27; df = 2, 24; P < 0.001). Acyrthosiphon pisum reared on M. sativa had an average total fatty acid content of  $17.96 \pm 1.7$  ( $\pm$  SE) and an average myristic acid content of  $12.62 \pm 2.2 \mu$ g per mg aphid fresh weight, respectively. The average total fatty acid and myristic acid content for A. pisum reared on V. faba was  $6.59 \pm 0.4$  ( $\pm$  SE) and  $2.01 \pm 0.3 \mu$ g per mg aphid fresh weight, respectively. The calorie content of A. pisum also varied significantly acid (F = 259.01; df = 2, 6; P < 0.001). For A. pisum reared on M. sativa, the average ( $\pm$  SE) calories per mg of aphid fresh weight was  $1.195 \pm 0.009$ . For aphids reared on V. faba, the average ( $\pm$  SE) calories per mg of aphid fresh weight was  $1.021 \pm$ 0.029. Proximate analysis of pooled samples revealed that A. pisum reared on M. sativa contained 10.9 percent protein and those reared on V. faba contained 10.6 percent

### Effect of larval diet on C. maculata reproduction. For C. maculata,

reproductive parameters of adults supplied with limiting larval *A. pisum* diets from either *M. sativa* or *V. faba* were highly variable with no distinguishable trends. We found no significant effects of daily prey levels or host plants on preoviposition time, total eggs,

total fertility, or percent fertility (Tables 1 and 2). Additionally, the interactions of host plants and daily prey levels were not significant for all reproductive parameters measured (Tables 1 and 2).

Effect of larval diet on *H. convergens* reproduction. Similar to *C. maculata*, the reproductive parameters of *H. convergens* adults supplied with limiting larval *A. pisum* diets from either *M. sativa* or *V. faba* were highly variable with no distinguishable trends. Preoviposition time was not statistically different among daily prey levels and between host plants and the interaction of host plants and daily prey levels was not significant (Tables 1 and 2). The total number of eggs, fertile eggs, and percent fertility were not statistically different among daily prey levels and between host plants and prey levels and between host plants, but, an interaction between host plant and prey level was detected (Tables 1 and 2).

Effect of adult diet on *C. maculata* reproduction. For *C. maculata*, reproductive parameters of adults supplied with adult *A. pisum* diets from either *M. sativa* or *V. faba* were highly variable with no distinguishable trends between host plants. An analysis of preoviposition time was not possible due to the high number of females that did not oviposit (Tables 3 and 4). The total number of eggs laid was not statistically different between host plants and among daily prey levels, and there was not a significant interaction between host plant and daily prey level (Tables 3 and 4). The total number of fertile eggs was not statistically different between host plants and approached significance among daily prey levels, but a significant interaction between host plant and prey level was observed (Tables 3 and 4). Adults supplied with 32.8 mg of pea aphids reared on alfalfa had a significantly greater number of fertile eggs than all other treatments (Tables 3 and 4). Percent fertility was not statistically different between host

plants, however it was significantly different among daily prey levels; a significant interaction between host plant and daily prey level was not detected (Tables 3 and 4). Adults supplied with 32.8 mg of aphids reared on alfalfa had a significantly greater percentage of fertile eggs than those reared on any of the other daily diet treatments (Tables 3 and 4).

Effect of adult diet on H. convergens reproduction. For H. convergens, reproductive parameters of adults supplied with adult A. pisum diets from either M. sativa or V. faba were highly variable with no distinguishable trends between host plants. Preoviposition time was not statistically different between host plants, and among daily prey levels; analysis of interaction between host plant and daily prey level was not possible due to the high number of females that did not oviposit (Tables 3 and 4). The total number of eggs laid was not statistically different between host plants, but was significantly different among daily prey levels; there was no significant interaction between host plant and daily prey level (Tables 3 and 4). The total number of fertile eggs was not statistically different among daily prey levels or between host plants, nor was there a significant interaction between host plant and daily prey level (Tables 3 and 4). Percent fertility was not statistically different between host plants, however it was significantly different among daily prey levels; a significant interaction between host plant and daily prey level was not detected (Tables 3 and 4). Adults supplied with 32.8 mg of pea aphids reared on alfalfa did not differ significantly from those supplied with 32.8 mg of pea aphids reared on faba beans. However, those fed 32.8 mg of pea aphids reared on alfalfa had a significantly greater percentage of fertile eggs than those fed 2.1 or 4.3 mg of pea aphids regardless of host plant (Tables 3 and 4).

The average preoviposition period (mean  $\pm$  SE) for *C. maculata* supplied with an unlimited amount of a mixture of *A. pisum* reared on *M. sativa* or *V. faba* as both larvae and adults was  $30.5 \pm 7.5$  days. The total number of eggs laid (mean  $\pm$  SE) for *C. maculata* supplied with the unlimited treatment was  $58.3 \pm 31.3$ , the total number of fertile eggs (mean  $\pm$  SE) was  $41.3 \pm 22.4$  and the percent fertility (mean  $\pm$  SE) was  $47.0\% \pm 23.5$  (Table 5). The average preoviposition period (mean  $\pm$  SE) for *H. convergens* supplied with the unlimited larval and adult mixed diet was  $6.9 \pm 1.3$  days. The total number of eggs laid (mean  $\pm$  SE) for *H. convergens* supplied with the unlimited larval and adult mixed diet was  $6.9 \pm 1.3$  days. The total number of eggs laid (mean  $\pm$  SE) for *H. convergens* supplied with the unlimited treatment was  $295.9 \pm 122.3$ , the total number of fertile eggs (mean  $\pm$  SE) was  $47.4\% \pm 15.1$  (Table 5).

#### Discussion

Many Coccinellidae, including *C. maculata* and *H. convergens*, are sensitive to changes in prey nutritional value (Smith 1965, Soberon 1985, Hodek 1993, Bull et al. 1993, Phoofolo and Obrycki 1997, Obrycki and Orr 1990). Decreased prey levels or consumption of toxic or less suitable prey by larvae of Coccinellidae can result in lower survival, longer developmental times, decreased weight and size, and reduced fecundity of emerging adults (Smith 1965, Hodek and Honek 1996, Phoofolo and Obrycki 1997, Stockland et al., unpublished data). Hariri (1966a, b) found *A. fabae* to be a fairly unsuitable prey item for *Adalia bipunctata* (Linnaeus). Larvae reared on *A. fabae* had lower weights, less fat and glycogen content, and their fecundity was reduced by 50% (Hodek and Honek 1996). *Harmonia axyridis* (Pallas) adults supplied with *Myzus persicae* (Sulzer) had an oviposition period that was 2.2 days shorter than those maintained on *Amphorophora oleracea* (Hukusima and Kamei 1970). When supplied

with A. pisum, C. maculata laid an average of six eggs per mg of prey, whereas C. maculata supplied with R. maidis produced only four eggs per mg of prey (Smith 1965).

Prey levels can also have an effect on egg production and preoviposition period. For instance, Ferran et al. (1984) found a linear relationship between the weight of food consumed as an adult and the number of eggs produced by *Semiadalia undecimnotata* in a 15-day period; a 3.5 fold increase in daily consumption of *Aphis gossypii* decreased the preoviposition period from 9.6 to 4.3 days. The preoviposition period of *H. convergens* also decreased from 12 days to 6 days with an increase of 1-mg *A. gossypii* per mg adult weight per day (Gutierrez et al. 1981, Hodek and Honek 1996).

The different amounts of fatty acids sequestered in pea aphids reared on *M. sativa* versus *V. faba* provide significant differences in nutrients available to Coccinellidae. *Coleomegilla maculata* and *H. convergens* larvae supplied daily with low prey levels of *A. pisum* reared on *M. sativa* ('OK08') had significantly higher survival, shorter developmental times, and were larger as adults compared with those supplied with aphids reared on *V. faba* ('Windsor') (Chapter III). However, developmental times and body areas began to converge (were statistically similar) at higher daily prey levels. Convergence of survival ratios and developmental times for *C. maculata* and *H. convergens* at high prey levels supported the hypothesis that differences in prey nutritional value between *A. pisum* reared on *M. sativa* and *V. faba* are quantitative and appear to be primarily influenced by differences in myristic acid content (Chapter III).

The differences in fatty acid levels and caloric content between aphid colonies were hypothesized to have an impact on the reproductive parameters of *C. maculata* and *H. convergens. Coleomegilla maculata* and *H. convergens*, like many other insect natural

enemies, have the ability to survive and develop at low prey levels, however the effects of larval diet levels on adult reproduction has not been extensively studied (Hodek and Honek 1996, Obrycki et al. 1998, Stockland et al., unpublished data). Under the experimental conditions of this study, we did not detect any significant effects of increased fatty acid levels (*A. pisum* reared on *M. sativa*) in the larval diet on the reproductive parameters of either *H. convergens* or *C. maculata*. There were no significant effects of host plant or prey level on any of the reproductive parameters analyzed for *C. maculata* fed the limiting prey levels as larvae (Tables 1 and 2). However, these results also suggest that at higher prey levels, the reproductive parameters measured were somewhat higher for Coccinellidae supplied with pea aphids reared on alfalfa. Even with negligible fecundity effects between host plants, preimaginal stages developed faster when supplied with pea aphids reared on alfalfa (Chapter 3). The decreased developmental time for Coccinellidae feeding on aphids from alfalfa would shorten the generation time considerably, resulting in an increase in population growth.

For *H. convergens*, host plant and daily prey level (when larval prey was different) did not have a significant effect on any of the reproductive parameters analyzed, however there was a significant interaction between host plant and prey level for total number of eggs laid, total number of fertile eggs and percent fertility. There were some significant differences in reproductive parameters between host plants for the 4.3 mg and 2.1 or 2.2 mg prey levels, however these differences do not support the hypothesis that consumption of pea aphids with increased fatty acid levels and a higher caloric content in the larval stage influences the reproduction of *H. convergens*.

Likewise, there were no significant effects of increased fatty acid levels in A. pisum between host plant in the adult diet on the reproductive parameters of H. convergens and C. maculata. There were no significant differences between host plants and among prey levels for the total number of eggs laid and the total number of fertile eggs (Table 3 and 4). There was not a significant effect of host plant on percent fertility, however the effect of prey level was significant (Tables 3 and 4). Coleomegilla maculata adults fed 32.8 mg of pea aphids reared on faba beans had a significantly higher percent fertility than all other daily diet treatments (Tables 3 and 4). For H. convergens, there was not a significant effect of host plant on any of the reproductive parameters examined (Tables 3 and 4). However, there was a significant effect of daily prey level on percent fertility (Tables 3 and 4). Adults fed 32.8-mg of pea aphids reared on faba beans had a significantly higher percent fertility than those fed the 4.4 and 8.6-mg treatment levels (Tables 3 and 4). Similar to C. maculata, these differences do not support the hypothesis that consumption of pea aphids with increased fatty acid levels and a higher caloric content in the adult stage influences the reproductive parameters of *H. convergens*.

For both *C. maculata* and *H. convergens* supplied with the limited daily prey levels as adults, only a few adults laid eggs; egg laying was sporadic, and production of fertile eggs was rare. Primarily, only the adults fed the 32.8-mg daily prey level reproduced, and it is difficult to evaluate the full effects of adult diet on reproduction without further studies at higher prey levels.

The results of my study on the effects of adult diet on reproduction on *both C. maculata* and *H. convergens* suggest that there is a minimum amount of prey necessary for these predators to begin ovipositing and a minimum amount to food required for egg

quality to be sufficient for a larva to eclose. For instance, Ibrahim (1955) found that with a minimum of 30 aphids daily, Coccinella undecimpunctata aegyptiaca Reiche would begin to oviposit, and there was a positive correlation between the consumption of aphids and egg production. Similar results were found for C. septempunctata (Ghanim et al. 1984, Hodek and Honek 1996). For insect predators, only a part of the energy in assimilated matter is used for food conversion and respiration. The remaining energy may be converted to body tissues, reserves for diapause, or egg production. On low prey level diets, there may be no energy left over to gain body tissue, make reserves, or produce eggs (Hodek and Honek 1996). The prey levels in this study were likely too low to fully evaluate the effect of adult diet on the reproduction of C. maculata and H. convergens. With unlimited food, larvae or adults allocate all energy to body growth, reproduction and necessary metabolic activities. For example, C. maculata supplied with an unlimited amount of A. pisum laid approximately 11.5 eggs per day and had a fecundity of 124.4 eggs (Phoofolo and Obrycki 1997). Field collected H. convergens supplied with an unlimited amount of A. pisum laid an average of 14 7 eggs per day and laid an average of 360.6 eggs in their lifetime (Rodriguez-saona and Miller 1994).

The differences observed in fatty acid content between *A. pisum* reared on either *M. sativa* or *V. faba*, do not appear to affect the reproductive parameters of *C. maculata* and *H. convergens*. *Coleomegilla maculata* and *H. convergens* fed the unlimited diet laid more eggs and had a higher number of fertile eggs than those fed the limited daily prey levels as either larvae or adults, suggesting that prey level does influence adult reproduction. However, at the higher daily prey levels, the reproductive parameters measured were somewhat higher for Coccinellidae supplied with pea aphids reared on

alfalfa. Even with negligible fecundity effects between host plants, preimaginal stages developed faster when supplied with pea aphids reared on alfalfa (Chapter III). The decreased developmental time for Coccinellidae feeding on aphids from alfalfa would shorten the generation time considerably, resulting in an increase in population growth. Further studies with higher daily prey levels from both host plants are necessary to fully evaluate the effect of *A. pisum* from separate host plants on reproduction.

#### Acknowledgments.

We thank M. Payton for statistical assistance, J. Mayes and L. Magee for technical help.

#### **References** Cited

A.O.A.C., 1990. Official methods of Analysis, 15<sup>th</sup> ed.; Association of official analytical chemists. Arlington, VA.

**Bashir, M.O.** 1973. Effect of nutrition on development and reproduction of aphidophagous coccinellids with special reference to *Olla abdominalis* (Say). Ph.D dissertation, University of California, Berkley.

Bergman, D.K., R.M. Edwards, R.C. Berberet and J.W. Dillwith. 1990. Fatty acid composition of pea aphids on two hosts, p. 295. *In* Proceedings, Aphid-Plant Interactions: Populations to Molecules. MP-132. Oklahoma Agricultural Experimentation Station, Oklahoma State University, Stillwater OK.

Bergman, D.K., J.W. Dillwith, and R.C. Berberet. 1991. Spotted alfalfa aphid,
Therioaphis maculata, fatty acids relative to the condition and susceptibility of its host.
Arch. Insect Biochem. Physiol. 18: 1-12.

Bottrell, D.G., P. Barbosa, and F. Gould. 1998. Manipulating natural enemies by plant variety selection and modification: a realistic strategy. Ann. Rev. Entomol. 43: 347-367.

Bull, B.C., M.J. Raupp, M.R. Hardin, and C.S. Sadof. 1993. Suitability of five horticulturally important armored scale insects as hosts for an exotic predaceous lady beetle. J. Environ. Hort. 11: 28-30.

Campbell, R.K., D.K. Reed, J.D. Burd, and R.D. Eikenbary. 1992. Russian wheat aphid and drought stresses in wheat: tritrophic interactions with *Diaeretiella ra*pae and plant resistance, pp. 297-298. *In* S.B.J. Menken, J.H. Visser, and P. Harrewijn [eds.], Proc. 8<sup>th</sup> Int. Symp. Insect-Plant Relationships. Kluwer, Dordrecht. Dillwith, J.W., P.A. Neese, and D.L. Brigham. 1993. Lipid biochemistry in aphids, pp389-434. In D.W. Stanley-Samuelson and D.R. Nelson [eds.], Insect Lipids:
Chemistry, Biochemisty, and Biology. University of Nebraska Press, Lincoln.

Faeth, S.H. 1992. Do plants manipulate the third trophic level?, pp. 361-362. In Proceedings, 8th International Symposium Insect-Plant Relationships. Kluwer, Dordrecht.

Febvay, G., J.F. Pageauz, and G. Bonnet. 1992. Lipid composition of the pea aphid, *Acyrthosipon pisum* (Harris) (Homoptera: Aphididae), reared on host plant and on artificial media. Arch. Insect Biochem. Physiol. 21:103-118.

Ferran, A., M. O. Cruz de Boelpaepe, L.A. Buscarlet, M.M. Larroque, and H.

Schanderl. 1984. Les relations trohiques entre les larvaes de la coccinelle Semiadalia undecimnotata Schn. et le puceron Myzus persicae Sulz: generalisation a d'autres couples "proiepredateur" et influence des conditions d'elevage de l'auxiliaire. Acta Oecologia 5: 85-97.

Ghanim A.E.-B., B. Freier, T. Wetzel. 1984. Zur nahrungsaufnahme und eiablage von Cocinella septempunctata L. bei unterschiedlichem angebot von aphiden der arten Macrosiphum avenae (Fabr.) und Rhopalosiphum padi (L.) Arch. Phytopathol. PflSch.
20: 117-125.

Giles, K. L. 1992. Seasonal occurrence and impact of alfalfa weevil natural enemies in Iowa. MS Thesis, Iowa State University.

Giles, K.L., R.D. Madden, M.E. Payton, and J.W. Dillwith. 2000. Survival and development of *Chrysoperla rufilabris* (Neuroptera: Chrysopidae) supplied with pea aphids (Homoptera: Aphididae) reared on alfalfa and faba bean. Environ. Entomol. 29:

304-311.

Gutierriez, A. P., J.U. Baumgaertner, and K.S. Hagen. 1981. A conceptual model for growth, development, and reproduction in the ladybird beetle *Hippodamia convergens* (Coleoptera: Coccinellidae). Can.Entomol. 113:21-33.

Hagen, K.S. 1987. Nutritional ecology of terrestrial insect predators, pp. 533-577. In F. Slansky and J. Rodriquez, Nutritional ecolgy of insects, mites, spiders, and related invertebrates. Wiley, New York.

Hariri, G. 1966a. Laboratory studies on the reproduction of *Adalia bipunctata* (L.) (Coleoptera: Coccinellidae). Entomol. Exper. Appl. 9: 200-204.

Hariri, G. 1966b. Changes in metabolic reserves of three species of aphidophagous Coccinellidae (Coleoptera) during metamorphosis. Entomol. Exper. Appl. 9: 349-358.

Harper, A. M., and M.S. Kaldy. 1978. Amino acid composition and other nutritional constituents of pea aphids, *Acyrthosipon pisum* (Hemiptera (Homoptera): Aphididae), and their hosts, broad beans and alfalfa. Can. Entomol. 110: 381-384.

Hodek, I. 1973. Biology of coccinellidae. Dr. W. Junk Publishers, Hague.

Hodek, I. 1993. Habitat and food specificity in aphidophagous predators. Biocontrol Sci. Tech. 3: 91-100.

Hodek, I. and A. Honek. 1996. Ecology of coccinellidae. Kluwer, Dordrecht.

House, H.L. 1969. Effects of different proportions of nutrients on insects. Entomol. Exp. Appl. 12: 651-669.

Hukusima, S. and M. Kamei. 1970. Effects of various species of aphids as food on development, fecundity and longevity of *Harmonia axyridis* Pallas (Coleoptera: Coccinellidae). Res. Bull. Fac. Agric. Gifu Univ. 29: 53-66.

Ibrahim, M. M. 1955. Studies on Coccinella undecimpunctata aegyptiaca Reiche. Biology and life-hitory. Bull. Soc. Entmol. Egypte 39: 395-423.

Kareiva, P., and R. Sahakian. 1990. Tritrophic effects of a simple architectural mutation in pea plants. Nature. 345: 433-434.

Miller, H., D.R. Porter, J.D. Burd, D.W. Mornhinweg, and R.L. Burton. 1994. Physiological effects of Russian Wheat Aphid (Homoptera: Aphididae) on resistant and susceptible barley. J. Econ. Entomol. 87: 493-499.

Neese, P.A. 1995. Fatty acid metabolism the pea aphid, *Acyrthosiphon pisum* (Harris): regulation in relation to host plant. Ph.D dissertation, Oklahoma State University, Stillwater.

**Obatake, H. and H. Suzuki.** 1985. On the isolation and identification of canavanine and ethanolamine contained in the young leaves of black locus, *Robinia pseudoacacia*, lethal for the ladybeetle, *Harmonia axyridis*. Tech. Bull. Fac. Agr., Kagawa Univ. 36: 107-115.

Obrycki, J.J. and M. J. Tauber. 1982. Thermal requirements for the development of *Hippodamia convergens* (Coleoptera: Coccinellidae). Ann. Entomol. Soc. Am. 75: 678-683.

Obrycki, J.J. and C.J. Orr. 1990. Suitability of three prey species for nearctic populations of *Coccinella septempunctata*, *Hippodamia variegata*, and *Propylea quatuordecimpunctata* (Coleoptera: Coccinellidae). J. Econ. Entomol. 83: 1292-1297.

Obrycki, J.J., K.L. Giles, and A. M. Ormord. 1998. Interactions between an introduced and indigenous coccinellid species at different prey densities. Oecologia (Berl.) 117: 279-285.

**Okamoto, H. 1966.** Three problems of prey specificity of aphidophagous coccinellids. pp. 45-46. *In*: Hodek I. [ed.]: Ecology of aphidophagous insects. Acadamia, Prague.

Phoofolo, M. W. and J.J. Obrycki. 1997. Comparative Prey Suitability of Ostrinia nubialis eggs and Acyrthosipon pisum for Coleomegilla maculata. Biol. Control. 9: 167-172.

**Power, M. 1992.** Top-down and bottom-up forces in food webs: do plants have a primacy? Ecology. 73: 733-746.

Price, P.W. 1997. Insect ecology. Wiley, New York.

Rhamhalinghan, M. 1987. Seasonal variations in ovariolar output in *Coccinella* septempunctata L. (Coleoptera: Coccinellidae). pp. 149-157. In Palanichamy S. [ed.]: Proc. 5<sup>th</sup> Indian Symposium Invert. Reprod., P.G. & Res. Dept. Zool. A. P. A. College of Arts and Culture, Palani, India.

Rice, M.E., and G.E. Wilde. 1989. Antibiosis effect of sorghum on the convergent lady beetle (Coleoptera: Coccinellidae), a third-trophic level predator of the greenbug. J. Econ. Entomol. 82: 570-573.

Rodriguez-saona, C. and J.C. Miller 1994. Life history traits in *Hippodamia* convergens (Coleoptera: Coccinellidae) after selection for fast development. Biol. Control. 5: 389-396.

SAS Institute. 1996. Version 6.12. SAS Institute, Cary, NC.

Smith, B.C. 1965a. Growth and development of coccinellid larvae on dry foods (Coleoptera: Coccinellidae). Can. Entomol. 97: 760-768.

Smith, B.C. 1965b. Effects of food on the longevity, fecundity, and development of adult Coccinellids. Can. Entomol. 97: 910-919.

Smith, B.C. 1965c. Differences in Anatis mali Auct. and Coleomegilla maculata lengi Timberlake to changes in the quality and quantity of the larval food (Coleoptera: Coccinellidae). Can. Entomol. 97: 1159-1166.

Smith, B.C. 1965d. Variation in weight, size, and sex ratio of coccinellid adults (Coleoptera: Coccinellidae). Can. Entomol. 98: 639-644.

Soberon, J.M. 1985. The relationship between use and suitability of resources and its consequences to insect population size. Am. Nat. 127: 338-357.

Starks, K.J., R. Muniappan, and R.D. Eikenbary. 1972. Interaction between plant resistance and parasitism against the greenbug on barley and sorghum. Ann. Entomol. Soc. Am. 65: 650-655.

Thompson S.N. 1999. Nutrition and culture of entomophagous insects. Annu. Rev. Entomol. 44: 561-592.

van Emden, and S. D. Wratten. 1990. Tritrophic interactions involving plants in the biological control of aphids. pp. 29-44. *In* Proceedings Aphid-Plant Interactions:
Populations to Molecules. MP-132. Oklahoma Agricultural Experimentation Station,
Oklahoma State University, Stillwater OK.

Table 4.1. Reproductive measures (means  $\pm$  SE) of C. maculata and H. convergens for 30 days supplied as 1 arvae with A.Pisum reared on increasing levels of M. sativa or V. faba.

	Daily pr	ey level of A. p	<i>isum</i> (mg day <sup>-1</sup>	) at the larval s	stage from each	host plant	
	2	.2	4.	3	16.4		
Variable	M. sativa <sup>a</sup>	V. faba <sup>b</sup>	M. sativa	V. faba	M. sativa	V. faba	
C. maculata			next on the second				
Preovipostion period	5.0 ± 5.7	$12.0 \pm 6.6$	6.0 ± 8.1	$12.0 \pm 6.6$	15.0 ± 8.1	16.5 ± 5.7	
Total number of eggs laid	$24.9 \pm 14.5$	13.3 ±12.8	8.7±14.4	35.7±14.8	8.5±15.3	20.9 ±12.2	
Total number of fertile eggs	14.8 ± 5.4	$4.0\pm~4.8$	3.9 ± 5.4	10.1 ± 5.6	7.4 ± 5.6	5.0 ± 4.6	
Percent fertility	59.7±18.9	$9.6 \pm 16.7$	7.1 ±18.9	20.8 ±18.9	25.8 ±20.4	10.7±15.8	
H. convergens							
Preovipostion period	$10.8 \pm 2.2$	8.2 ± 2.6	8.6 ± 2.7	8.6 ± 2.2	3.9 ± 2.5	4.7 ± 2.6	

Table 4.1. Reproductive measures (means  $\pm$  SE) of *C. maculata* and *H. convergens* for 30 days supplied as 1 arvae with *A. Pisum* reared on increasing levels of *M. sativa* or *V. faba* (continued).

	2	2	4	.3	16.4		
Variable	M. sativa <sup>a</sup>	V. faba <sup>b</sup>	M. sativa	V. faba	M. sativa	V. faba	
Total number of eggs laid	158.6±62.1	36.1 ±53.8	63.9 ±62.1	330.7±62.1	223.1 ±62.1	195.6 ±65.8	
Total number of fertile eggs	77.4 ±46.1	15.2 ±39.9	48.9 ±46.1	229.0 ±46.1	176.0 ±46.1	120.9 ±48.9	
Percent fertility	50.2 ±11.3	16.1 ± 9.8	16.0 ±11.3	62.2 ±11.3	45.5 ±11.3	38.0 ±11.9	

<sup>a</sup> Pea aphids reared on M. sativa.

<sup>b</sup> Pea aphids reared on V. faba.

Means followed by different letters indicate significant differences at P > 0.005.

and the heat heat the second

Table 4.2. ANOVA results (Proc Mixed Procedure, SAS) for *C. maculata* and *H. convergens* reproductive parameters supplied with increasing daily prey levels of *A. pisum* as larvae from alfalfa and faba beans.

	Tests of	fixed effe	ects	
Response Variable	Source of variation	df	F	Р
C. maculata				
Preoviposition				
time	Host plant	6	0.74	0.4234
	Prey level	6	0.69	0.5362
	Host plant × Prey level	6	0.09	0.9128
Total				
eggs	Host plant	34	0.70	0.4071
	Prey level	34	0.15	0.8585
	Host plant × Prey level	34	1.04	0.3633
Total	Host plant	34	0.35	0.5557
fertility	Prey level	34	0.26	0.7726
	Host plant × Prey level	34	1.62	0.2136
Percent				
fertility	Host plant	34	1.31	0.2599
	Prey level	34	0.72	0.4936
	Host plant × Prey level	34	1.52	0.2336
H. convergens				
Preoviposition				
time	Host plant	24	0.12	0.7275
	Prey level	24	2.78	0.0823
	Host plant × Prey level	24	0.28	0.7558
Total	Host plant	40	0.60	0.4421

Table 4.2. ANOVA results (Proc Mixed Procedure, SAS) for *C. maculata* and *H. convergens* reproductive parameters supplied with increasing daily prey levels of *A. pisum* as larvae from alfalfa and faba beans (continued).

	Tests of fixed effects								
Response Variable	Source of variation	df	F	Р					
eggs	Prey level	40	2.11	0.1347					
	Host plant × Prey level	40	5.56	0.0074					
Total	Host plant	40	0.32	0.5777					
fertility	Prey level	40	3.22	0.0504					
	Host plant × Prey level	40	4.55	0.0166					
Percent									
fertility	Host plant	40	0.03	0.8702					
0. <del>.</del> .	Prey level	40	0.32	0.7267					
	Host plant × Prey level	40	6.93	0.0026					

Daily larval prey levels from M. sativa were (mean  $\pm$  SE) 2.2  $\pm$  0.03, 4.3  $\pm$  0.12,

or  $16.4 \pm 0.28$  mg / day of pea aphids. The daily prey levels from V. faba were

(mean  $\pm$  SE) 2.1  $\pm$  0.05, 4.3  $\pm$  0.09, or 16.4  $\pm$  0.24 mg.

Table 4.3. Reproductive measures (means  $\pm$  SE) of *C. maculata* and *H. convergens* for 30 days supplied as adults with increasing levels of A. pisum reared on *M. sativa* or *V. faba*.

	Daily prey level of A. pisum (mg day <sup>-1</sup> ) at adult stage from each host plant									
	4	.4	8.	6	32.8					
Variable	M. sativaª	V. faba <sup>b</sup>	M. sativa	V. faba	M. sativa	V. faba				
C. maculata										
Preoviposition period	-	-	-:	-	-	-				
Total number of eggs laid	0.0	0.0	0.0	$8.0\pm5.2$	21.3 ± 5.6	3.9 ± 5.2				
Total number of fertile eggs	0.0	0.0	0.0a	$3.9 \pm 3.2a$	$14.3 \pm 3.4b$	$1.6 \pm 3.2a$				
Percent fertility	0.0	0.0	0.0 <b>a</b>	6.9 ± 7.1a	33.4 ± 7.7b	10.9 ± 7.1a				
H. convergens										
Preoviposition period	-	-	5.0 ±11.6	-	18.5 ± 5.8	14.0 ± 6.7				

Table 4.3. Reproductive measures (means  $\pm$  SE) of *C. maculata* and *H. convergens* for 30 days supplied as adults with increasing levels of A. pisum reared on *M. sativa* or *V. faba* (continued).

	4	.4	8.6		32.8		
Variable	M. sativa <sup>a</sup>	V. faba <sup>b</sup>	M. sativa	V. faba	M. sativa	V. faba	
Total number of eggs laid	0.0	0.0	1.0 ±11.6a	0.0 <b>a</b>	27.4 ±10.8a	26.1 ±10.8a	
Total number of fertile eggs	0.0	0.0	0.0a	0.0 <b>a</b>	$23.0 \pm 9.9a$	15.7 ± 9.9a	
Percent fertility	0.0	0.0	0.0a	0.0a	$38.7 \pm 9.4b$	18.4 ± 9.4ab	

<sup>a</sup> Pea aphids reared on *M. sativa*.

<sup>b</sup> Pea aphids reared on V. faba.

Means followed by different letters indicate significant differences at  $P \le 0.05$ .

Table 4.4. ANOVA results (Proc Mixed Procedure, SAS) for *C. maculata* and *H. convergens* reproductive parameters supplied with increasing daily prey levels of *A. pisum* as adults from alfalfa and faba beans.

	Tests of fixed effects									
Response Variable	Source of variation	df	F	Р						
C. maculata										
Preoviposition										
time	Host plant	0	2.07	-						
	Prey level	0	0.01	-						
	Host plant × Prey level	-	-	-						
Total										
eggs	Host plant	28	0.49	0.4882						
	Prey level	28	2.73	0.0829						
	Host plant × Prey level	28	2.86	0.0738						
Total	Host plant	28	1.20	0.2830						
fertility	Prey level	28	3.13	0.0595						
	Host plant × Prey level	28	3.50	0.0439						
Percent										
fertility	Host plant	28	0.72	0 4023						
	Prey level	28	5.09	0.0131						
	Host plant $\times$ Prey level	28	2.15	0.1355						
H. convergens										
Preoviposition										
time	Host plant	1	0.26	0.7016						
	Prey level	1	1.08	0.4882						
	Host plant × Prey level		-	-						
Total	Host plant	32	0.01	0.9350						
eggs	Prey level	32	3.84	0.0321						

Table 4.4. ANOVA results (Proc Mixed Procedure, SAS) for *C. maculata* and *H. convergens* reproductive parameters supplied with increasing daily prey levels of *A. pisum* as adults from alfalfa and faba beans (continued).

	Tests of fixed effects								
Response Variable	Source of variation	df	F	Р					
	Host plant × Prey level	32	0.00	0.9982					
Total	Host plant	32	0.08	0.7780					
fertility	Prey level	32	2.40	0.1067					
	Host plant × Prey level	32	0.09	0.9187					
Percent									
fertility	Host plant	32	0.69	0.4120					
2	Prey level	32	5.79	0.0071					
	Host plant × Prey level	32	0.73	0.4910					

Daily prey levels from M. sativa were (mean  $\pm$  SE) 4.4  $\pm$  0.12, 8.6  $\pm$  0.24,

or  $32.8 \pm 0.56$  mg / day of pea aphids. The daily prey levels from V. faba were (mean  $\pm$  SE)  $4.2 \pm 0.10$ ,  $8.6 \pm 0.18$ , or  $32.8 \pm 0.48$  mg.

111

Table 4.5. Reproductive measures (means  $\pm$  SE) of *C. maculata* and *H. convergens* supplied with an unlimited supply of a mixture of *A. pisum* reared on *M. sativa* or *V. faba* as larvae and adults.

	Preoviposition Period	Total Number of eggs laid	Total Number of fertile eggs	Percent fertility
C. maculata	$30.5\pm7.5$	58.3 ± 31.3	41.3 ± 22.4	47.0 ± 23.5
H. convergens	$6.9 \pm 1.3$	295.9 ±122.3	226.3 ±113.0	47.4 ± 15.1

CHAPTER V

- 14

SUMMARY

Differences in the nutritional content of aphid prey for Coccinellidae may be attributed to plant quality or may be the result of altered biochemical processes in aphids in response to host plant (Bergman et al. 1990, Febvay 1992, Dillwith et al. 1993, Neese 1995). Despite convincing evidence that plants affect third trophic level organisms, very few studies have described the mechanisms of these interactions (Hodek and Honek 1996, Price 1997). The goal of this thesis was to determine the effect of lipid levels of *Acyrthosiphon pisum* Harris, as influenced by two host plants, *Medicago sativa* L. cv. 'OK08' (alfalfa) and *Vica faba* L. cv. 'Windsor' (faba beans), on the survival, development and reproduction of *Coleomegilla maculata* (DeGeer) and *Hippodamia convergens* Guerin-Meneville.

Myristic acid and total fatty acid content (µg/mg aphid fresh weight) were confirmed to be 6.3 and 2.7 times greater, respectively, in *A. pisum* reared on *M. sativa* in comparison to *A. pisum* reared on *V. faba*, resulting in a 1.17 fold increase in caloric content. I tested whether the different amounts of fatty acids of pea aphids reared on *M. sativa* versus *V. faba* provide significant nutritional differences for Coccinellidae. *Coleomegilla maculata* and *H. convergens* larvae supplied with low daily prey levels of *A. pisum* reared on *M. sativa* had significantly higher survival rates, shorter developmental times, and were larger as adults in comparison to those supplied with aphids reared on *V. faba*. Survivorship, developmental times, and body areas converged between host plants at higher daily prey levels. Convergence of survival rates, developmental times, and adult body size for *C. maculata* and *H. convergens* (most evident for the polyphagous *C. maculata*) at high prey levels supported the hypothesis that substantial variation in quantities and compositions of lipids stored by *A. pisum* resulting from different host plants will influence growth rate, survival, and fecundity of Coccinellidae. Additionally, differences in prey nutritional value between *A. pisum* reared on *M. sativa* and *V. faba* are quantitative and appear to be primarily influenced by differences in myristic acid content.

The results of the studies performed on the effects of larval and adult diet on *C. maculata* and *H. convergens* reproduction suggest that increased fatty acid content as influenced by host plant does not influence the preoviposition period, the total number of eggs laid, or the number of fertile eggs or percent fertility. These studies suggest that the minimum amount of daily prey (as adults) necessary for *C. maculata* and *H. convergens* to begin ovipositing occurs between 4.3 mg and 16.4 mg. Further studies at higher daily prey levels are necessary to fully evaluate the effect of adult diet (as influenced by increasing prey suitability) on reproduction.

The nutritional value of host plants can affect fatty acid storage in aphid prey (Dillwith 1993). Therefore, prey nutritional value should be described on a nutritional basis in order to quantify the mechanisms responsible for differences in predator biology. Nutritional models for tritrophic interactions should be formulated when evaluating prey suitability in ecological systems. Evaluating the relationships among host plants, prey nutritional biochemistry, and predator biology may be important for developing insect pest management programs that can include the efficiency of control provided by natural enemies on different host plants. The influence of host plant on aphid fatty acid storage appears to affect the survival and development of Coccinellidae, and may influence the level of biological control among host plants. However, the results pertaining to the

115

effects of host plant on fatty acid storage and their influence on the reproduction of Coccinellidae were inconclusive. My results suggest that at higher prey levels, the reproductive parameters measured were somewhat higher for Coccinellidae supplied with pea aphids reared on alfalfa. Even with negligible fecundity effects of Coccinellidae supplied with pea aphids reared between host plants, preimaginal stages developed faster when supplied with pea aphids reared on alfalfa (Chapter 3). The decreased developmental time for Coccinellidae feeding on pea aphids from alfalfa does, however, shorten the generation time considerably, resulting in an increase in population growth. APPENDIX

Host	A. pisum		C. 1	naculata Ins	star
Plant	mg day <sup>-1</sup> ± SD	n	2 <sup>nd</sup>	3 <sup>rd</sup>	4 <sup>th</sup>
M. sativa	1.2 ±0.2	54	0.981	0.882	0.667
V. faba	$1.2 \pm 0.3$	54	0.944	0.882	0.533
M. sativa	$2.2 \pm 0.3$	54	1.00	1.00	0.962
V. faba	$2.1 \pm 0.3$	54	1.00	0.963	0.904
M. sativa	$4.3 \pm 0.6$	54	1.00	0.981	1.00
V. faba	4.3 ±0.4	54	1.00	1.00	0.963
M. sativa	8.2 ±0.9	54	1.00	1.00	1.00
V. faba	8.2 ±0.3	54	1.00	1.00	1.00
M. sativa	$16.4 \pm 1.3$	54	1.00	1.00	0.926
V. faba	$16.4 \pm 1.2$	54	0.981	1.00	1.00
			Н. с	convergens I	nstar
			$2^{nd}$	3 <sup>rd</sup>	4 <sup>th</sup>
M. sativa	$1.2 \pm 0.2$	54	1.00	1.00	0.889
V. faba	$1.2 \pm 0.3$	54	0.963	0.846	0.386
M. sativa	$2.2 \pm 0.3$	54	1.00	1.00	0.981
V. faha	$2.1 \pm 0.3$	54	0.963	0.962	0.900
M. sativa	4.3 ±0.6	54	0.963	0.981	1.00
V. faba	4.3 ±0.4	54	0.981	1.00	0.943
M. sativa	8.2 ±0.9	54	1.00	0.981	1.00
V. faba	$8.2 \pm 0.3$	54	1.00	1.00	0.944
M. sativa	$16.4 \pm 1.3$	54	0.981	1.00	0.962
V. faba	$16.4 \pm 1.2$	54	1.00	1.00	0.981

Table A1. Survival ratios of C. maculata and H. convergens among daily A. pisum diet treatments.

.

Hast	4						Stage	e					_
Host Plant	A. pisum mg day	egg		1 <sup>st</sup>		2 <sup>nd</sup>		3 <sup>rd</sup>		4 <sup>th</sup>		pupal	
M. sativa	$1.2 \pm 0.2$	3.3 ± 0.1	a	4.3 ± 0.2	ab	3.1 ± 0.1	bc	4.0 ± 0.2	b	11.7 ± 0.5	b	5.0 ± 0.4	
V. faba	$1.2 \pm 0.3$	3.2 ± 0.1	а	4.6 ± 0.2	a	3.7 ± 0.1	a	$5.2 \pm 0.2$	a	$14.7 \pm 0.5$	a	4.5 ± 0.6	
M. sativa	$2.2 \pm 0.3$	$3.2\pm0.1$	a	$4.1 \pm 0.2$	bc	$3.0 \pm 0.1$	cd	$3.0 \pm 0.2$	c	$9.0 \pm 0.4$	d	$4.6 \pm 0.3$	
V. faba	$2.1 \pm 0.3$	$3.2 \pm 0.1$	a	$4.2 \pm 0.2$	bc	$3.4 \pm 0.1$	ab	$3.6 \pm 0.2$	b	$10.0\pm0.4$	с	5.1 ± 0.3	
M. sativa	$4.3 \pm 0.6$	$3.2 \pm 0.1$	a	3.7± 0.2	d	$2.7 \pm 0.1$	def	$2.9 \pm 0.2$	cd	$6.8 \pm 0.4$	e	$4.3 \pm 0.2$	
V. faba	$4.3 \pm 0.4$	$3.3 \pm 0.1$	a	$4.2 \pm 0.2$	abc	$2.7\pm0.1$	de	$3.0\pm0.2$	с	$6.9 \pm 0.4$	e	4.8 ± 0.2	
M. sativa	$8.2 \pm 0.9$	$3.2\pm0.1$	a	$3.7 \pm 0.2$	d	$2.4 \pm 0.1$	ef	$2.7 \pm 0.2$	cde	5.4 ±0.4	g	$4.5\pm0.3$	
V. faba	$8.2 \pm 0.3$	3.2 ± 0.1	a	$4.0\pm0.2$	bcd	$2.4\pm0.1$	ef	$2.8 \pm 0.2$	cde	$6.4 \pm 0.4$	fg	$4.9 \pm 0.2$	
M. sativa	$16.4 \pm 1.3$	3.3 ± 0.1	a	$3.6 \pm 0.2$	d	$2.3 \pm 0.1$	f	$2.4 \pm 0.2$	e	$4.9 \pm 0.4$	g	$4.4 \pm 0.3$	
V. faba	$16.4 \pm 1.2$	$3.2 \pm 0.1$	a	$3.9 \pm 0.2$	cd	$2.7 \pm 0.1$	def	$2.5 \pm 0.2$	de	$5.0 \pm 0.4$	g	$4.5 \pm 0.2$	

Table A2. Coleomegilla maculata development (days) at 24° C, 16:8 (L:D) on increasing numbers of A. pisum reared on M. sativa or V. faba, and statistical comparisons between treatments.

Letters indicate significant differences among treatments. Chi squared analysis with Fisher's exact test.

119

Host	A. pisum						Stage			4			_
Plant	mg day"	egg		1 <sup>st</sup>		2 <sup>nd</sup>		3 <sup>rd</sup>		4 <sup>th</sup>		pupal	
M. sativa	$1.2 \pm 0.2$	$3.4 \pm 0.2$	a	3.3 ± 0.1	ab	$2.7 \pm 0.1$	b	$3.2 \pm 0.1$	с	$14.5 \pm 0.4$	b	5.6 ± 0.2	a
V. faba	$1.2 \pm 0.3$	3.4 ± 0.2	a	$3.3 \pm 0.1$	ab	$3.0\pm0.1$	a	5.3 ± 0.2	а	$20.9 \pm 0.6$	а	5.8 ± 0.6	a
M. sativa	$2.2\pm0.3$	$3.4 \pm 0.2$	a	$2.9 \pm 0.1$	cd	$2.1 \pm 0.1$	cd	$2.9\pm0.2$	cd	$8.5 \pm 0.4$	d	$5.4 \pm 0.2$	a
V. faba	$2.1 \pm 0.3$	$3.5 \pm 0.2$	a	$3.4 \pm 0.1$	a	$2.4\pm0.1$	bc	3.7±0.2	b	$12.1 \pm 0.4$	c	6.1 ± 0.3	a
M. sativa	$4.3 \pm 0.6$	$3.5 \pm 0.2$	а	$2.8 \pm 0.1$	cd	$1.9 \pm 0.1$	de	$2.4 \pm 0.2$	e	$6.0\pm0.4$	f	6.1 ± 0.2	a
V. faba	$4.3 \pm 0.4$	$3.4 \pm 0.2$	a	$3.1 \pm 0.1$	bc	2.4 ± 0.1	bc	2.9 ± 0.2	с	$7.5\pm0.4$	e	5.5 ± 0.2	a
M. sativa	$8.2 \pm 0.9$	$3.6\pm0.2$	a	2.6 ± 0.1	d	1.9 ± 0.1	e	$2.2 \pm 0.2$	e	$4.9 \pm 0.4$	g	5.4 ± 0.2	a
V. faba	$8.2\pm0.3$	$3.3 \pm 0.2$	а	$3.0 \pm 0.1$	bc	<b>2</b> . <b>2</b> ± 0.1	cde	$2.4\pm0.2$	e	$5.3 \pm 0.4$	fg	5.4 ± 0.2	a
M. sativa	$16.4 \pm 1.3$	3.6 ± 0.2	a	$2.6 \pm 0.1$	d	$2.0 \pm 0.1$	cde	2.1 ± 0.2	e	$4.6 \pm 0.4$	g	5.2 ± 0.2	a
V. faba	$16.4 \pm 1.2$	$3.4 \pm 0.2$	a	$2.9 \pm 0.1$	cđ	2.2 ± 0.1	cd	2.5 ± 0.1	e	4.8 ± 0.4	g	5.6 ± 0.2	a

Table A3. *H. convergens* development (days) at 24° C, 16:8 (L:D) on increasing numbers of *A. pisum* reared on *M. sativa* or *V. faba*, and statistical comparisons between treatments.

Letters indicate significant differences among treatments. Chi squared analysis with Fisher's exact test.

Treatments		C. maculata	H. convergens		
Host plant	A. pisum mg day <sup>-1</sup>	Body area		Body area	
M. sativa	$1.2 \pm 0.2$	9.53 ± 0.5 (20)	ab	9.72 ± 0.4 (32)	b
V. faba	$1.2 \pm 0.3$	8.19 ± 0.6 (11)	a	7.45 ± 1.0 (4)	а
M. sativa	$2.2 \pm 0.3$	11.21 ± 0.4 (39)	с	$10.91 \pm 0.4$ (40)	с
V. faba	$2.1 \pm 0.3$	9.98 ± 0.4 (39)	b	9.61 ± 0.5 (23)	b
M. sativa	$4.3 \pm 0.6$	$13.13 \pm 0.4$ (40)	d	13.79 ± 0.4 (40)	e
V. faba	$4.3 \pm 0.4$	11.62 ± 0.3 (49)	c	12.90 ± 0.4 (44)	d
M. sativa	$8.2 \pm 0.9$	13.39 ± 0.3 (47)	de	$16.02 \pm 0.4$ (47)	f
V. faba	$8.2 \pm 0.3$	14.17 ± 0.3 (49)	ef	15.26 ± 0.4 (40)	f
M. sativa	$16.4 \pm 1.3$	14.38 ± 0.4 (42)	fg	18.48 ± 0.4 (45)	g
V. faba	$16.4 \pm 1.2$	15.19 ± 0.3 (48)	g	18.43 ± 0.4 (47)	8

Table A4. Coccinellidae body area for each daily diet treatment, and statistical comparisons among daily prey levels (weights) for body area.

Elliptical body area was measured using the equation  $[\Pi \times 1/2 \text{ (body length)} \times 1/2 \text{ (body width)} \text{ (Obrycki et al. 1998)}]$ . Letters indicate significant differences among treatments. PROC MIXED with LSMeans comparison.

# VITA

#### Renee Elizabeth Stockland

#### Candidate for the Degree of

### Master of Science

## Thesis: EFFECTS OF MEDICAGO SATIVA L. AND VICIA FABA L. ON NUTRITIONAL SUITABILITY OF ACYRTHOSIPHON PISUM (HARRIS) FOR COLEOMEGILLA MACULATA (DEGEER) AND HIPPODAMIA CONVERGENS GUERIN-MENEVILLE

Major Field: Entomology

Biographical:

- Education: Graduated from Millard South High School, Omaha, Nebraska in 1993; received Bachelor of Science degree in Biology from the University of Nebraska, Lincoln, Nebraska in May 1997. Completed the requirements for the Master of Science degree in Entomology from Oklahoma State University, Stillwater, Oklahoma in July, 2000.
- Experience: Research Assistant, Biological Control Lab, Dept. of Entomology and Plant Pathology, Oklahoma State University, August 1999 to present; Teaching Assistant, Dept. of Entomology and Plant Pathology, Oklahoma State University, August 1997 to August 1999; Teaching Assistant, Department of Biology, University of Nebraska, Lincoln, Nebraska, January 1996 to May 1997; Research Technician, Department of Biology, University of Nebraska, Lincoln, Nebraska August 1995 to May 1997.
- Professional and Honor Memberships: Southwestern Association of Parasitologists 1996 to 2000, Entomological Society of America 1998.